2017-18 FLORIDA STATE UNIVERSITY FACT BOOK



Office of Institutional Research 318 Westcott Florida State University Tallahassee, FL 32306-1359 ir.fsu.edu

August 2018

Executive Summary of Statistics

First Time in College (FTIC	C) Admiss	ion Statisti	cs (summ	ner/fall an	plications)				
	2008	2009	2010	2011	2012	2013	2014	2015	2016	2017
Applied	25,485	23,439	26,037	28,313	30,040	29,579	30,266	29,828	29,027	35,334
Admitted	11,901	14,308	15,498	16,561	16,124	16,803	16,763	16,674	16,840	17,381
Enrolled	5,027	5,967	5,952	6,145	5,738	6,048	6,021	6,100	6,282	6,523
Average SAT Enrolled	1196.8	1195.2	1202.7	1205.7	1201.9	1199.5	1211.8	1206.1	1201.8	1259.0*
Average SAT 3 Enrolled	1170.0	1175.2	1202.7	1802.9	1800.1	1795.7	1814.2	1804.5	1797.0	1237.0
Average ACT Enrolled	25.9	26.3	26.4	26.5	26.7	26.9	27.2	27.1	27.1	27.6
	3.72	3.71	3.76	3.79	3.85	3.88	3.92	3.91	3.95	4.02
Average High School GPA										
* Beginning in 2017, the SAT te	est was re-d	esigned. Th	ere 1s no lo	nger a sepa	irate writing	componen	it. The scor	es have not	been conco	orded.
New FTIC Students by Res										
	2008-09	2009-10	2010-11	2011-12	2012-13	2013-14	2014-15	2015-16	2016-17	2017-18
In-state	4,786	5,667	5,654	5,847	5,435	5,836	5,616	5,635	5,650	5,802
Out-of-State	246	367	386	382	383	502	745	609	776	758
Total	5,032	6,034	6,040	6,229	5,818	6,338	6,361	6,244	6,426	6,560
Final Student Instruction (SIF)	files									
Student Enrollment - Fall S	emesters									
	2008	2009	2010	2011	2012	2013	2014	2015	2016	2017
Full-time Undergraduate	26,463	27,684	28,148	28,797	28,769	28,859	29,083	29,104	29,248	29,325
Part-time Undergraduate	3,181	2,773	2,857	3,054	3,174	3,417	3,538	3,355	3,421	3,487
Full-time Graduate	5,646	5,957	5,981	6,075	5,911	5,943	5,945	5,913	5,894	5,715
Part-time Graduate	2,724	2,600	2,530	2,411	2,244	2,092	2,027	1,906	2,035	2,148
Full-time Unclassified	200	342	2,330	366	334	335	359	372	353	300
Part-time Unclassified	922	899	1,080	1,007	869	831	821	823	<u>916</u>	925
Total	39,136	40,255	40,838	41,710	41,301	41,477	41,773	41,473	41,867	41,900
		,	,	,	,	,	,	,	,	,
Student Enrollment - Fall Se										
	2008	2009	2010*	2011*	2012*	2013*	2014*	2015*	2016*	2017*
White Female	15,274	15,258	15,021	15,097	14,920	14,617	14,392	14,045	13,916	13,836
White Male	12,369	12,646	12,719	12,681	12,427	12,255	12,206	11,826	11,513	11,329
Black Female	2,599	2,576	2,412	2,406	2,281	2,236	2,141	2,103	2,258	2,235
Black Male	1,403	1,443	1,399	1,369	1,318	1,270	1,243	1,213	1,243	1,231
Hispanic Female	2,295	2,518	2,793	3,059	3,202	3,456	3,752	3,877	4,152	4,300
Hispanic Male	1,903	2,062	2,321	2,501	2,531	2,770	2,917	3,118	3,259	3,343
Asian Female	681	763	618	598	571	532	542	546	561	581
Asian Male	619	682	596	588	534	507	494	475	462	470
Amer. Indian/Native Alaskan	156	145	116	98	86	98	64	54	62	57
Amer. Indian/Native Alaskan	122	111	86	63	47	61	52	33	38	27
Hawaiian/Pacific Isle Female	122	111	00	05	10	32	36	31	29	27
Hawaiian/Pacific Isle Male					4	33	25	24	26	21
Two/More Races Female			287	434	506	493	599	652	733	829
Two/More Races Male			192	296	345	354	467	516	550	593
Non-Resident Alien Female	586	640	797	290 895	859	978	1,074		1,199	
Non-Resident Alien Male								1,137		1,149
	702	721	822	948 227	914 250	1,039	1,105	1,141	1,173	1,152
Not Reported Female	201	340 250	312	327	350	366	344	364	333	338
Not Reported Male	226	<u>350</u>	347	<u>350</u>	<u>396</u>	<u>380</u>	<u>320</u>	318	<u>360</u>	382
Total	39,136	40,255	40,838	41,710	41,301	41,477	41,773	41,473	41,867	41,900
*Beginning in 2010, a new meth	nodology fo	or reporting	race/ethnie	city was rec	juired by th	e U.S. Dep:	artment of	Education.	More infor	rmation is

*Beginning in 2010, a new methodology for reporting race/ethnicity was required by the U.S. Department of Education. More information is available under the Race/Ethnicity entry in the glossary of this book.

Degrees Awarded

5	2007-08	2008-09	2009-10	2010-11	2011-12	2012-13	2013-14	2014-15	2015-16	2016-17
Baccalaureate	7,615	7,630	7,926	7,886	7,860	7,938	8,105	8,421	8,626	8,611
Master's	2,075	2,129	2,203	2,218	2,142	2,316	2,065	2,153	2,064	2,076
Specialist	62	47	42	59	59	52	49	49	53	58
Doctorate	368	343	340	429	444	385	436	444	406	417
Juris Doctorate	305	263	249	276	288	239	262	259	190	213
Medical Doctorate	57	74	94	113	118	112	115	114	120	116
Total	10,482	10,486	10,854	10,981	10,911	11,042	11,032	11,440	11,459	11,491

Executive Summary of Statistics

Annual Student Full-Time	-	•								
T	2007-08	2008-09	2009-10	2010-11	2011-12	2012-13	2013-14	2014-15	2015-16	2016-17
Lower	14,691.5	13,296.0	13,790.3	14,295.1	14,901.5	14,630.0	14,154.7	14,348.6	14,748.3	14,939.3
Upper	16,519.3	16,324.5	16,859.7	16,780.4	16,898.6	16,981.0	17,280.0	17,209.9	16,844.1	17,255.4
Graduate Total	<u>7,654.5</u> 38,865.3	<u>7,638.0</u> 37,258.5	<u>7,686.2</u> 38,336.2	<u>7,712.2</u> 38,787.7	<u>7,772.2</u> 39,572.3	<u>7,553.4</u>	<u>7,454.6</u> 38,889.3	<u>7,337.5</u> 38,896.0	<u>7,317.8</u>	<u>7,395.6</u> 39,589.6
College of Medicine (MD) Headcon		356	411	36,787.7 450	39, 57 2.3 475	39,164.4 476	30,009.3 481	482	38,910.2 483	39,389.0 470
Nine- & Twelve-Month Sta								702	70)	470
$\mathbf{N} = \mathbf{\alpha} + \mathbf{W} = $	2008-09	2009-10	2010-11	2011-12	2012-13	2013-14	2014-15	2015-16*	2016-17*	2017-18*
Professor	470.9	480.4	490.0	480.2	475.3	493.4	475.8	469.3	480.2	497.9
Associate Professor	377.7	368.7	356.4	331.6	339.1	327.0	320.0	320.5	311.9	296.3
Assistant Professor	288.0	267.0	238.7	214.0	232.5	254.0	273.8	284.0	287.0	291.0
Instructor	9.5	7.5	3.5	5.5	7.5	7.5	1.0	0.0	0.0	0.0
Other All Ranks	<u>369.2</u>	352.3	$\frac{357.4}{1446.0}$	334.1	$\frac{350.9}{1405.2}$	371.2	<u> </u>	718.8	<u>659.3</u>	<u> </u>
	1,515.4	1,475.9	1,446.0	1,365.4	1,405.2	1,453.2	1,450.9	1,792.6	1,738.4	1,747.6
Nine-Month Filled Faculty	Average S 2008-09	alary by H 2009-10	ank (excl 2010-11	udes Med 2011-12	icine) 2012-13	2013-14	2014-15	2015-16*	2016-17*	2017-18*
Professor	\$101,364	\$104,603	\$103,696	\$108,176	\$109,378	\$114,574	\$115,641	\$120,467	\$127,745	\$132,108
Associate Professor	\$70,836	\$72,880	\$73,755	\$75,779	\$76,674	\$78,495	\$81,337	\$85,163	\$91,048	\$95,341
Assistant Professor	\$67,504	\$70,639	\$71,900	\$75,746	\$77,229	\$81,255	\$81,835	\$83,867	\$87,034	\$86,977
*Beginning in 2015-16, Filled Fac										
Total University Operating	, Budget (i	n millions	may not	sum to to	tal due to	rounding)	5	A.	575	5
Total Oniversity Operating	2008-09	2009-10	2010-11	2011-12	2012-13	2013-14	2014-15	2015-16	2016-17	2017-18
Education & General	\$491.3	\$468.9	\$490.2	\$460.3	\$416.4	\$519.2	\$563.2	\$599.5	\$630.8	\$673.8
Auxiliary Enterprises	\$204.7	\$199.6	\$190.6	\$212.8	\$229.4	\$263.0	\$253.0	\$255.5	\$252.5	\$262.9
Contracts & Grants	\$220.8	\$193.3	\$225.9	\$225.3	\$225.7	\$225.4	\$225.0	\$224.8	\$209.2	\$211.0
Local Funds	<u>\$195.0</u>	\$186.8	\$224.1	<u>\$243.9</u>	\$222.9	\$241.7	<u>\$240.9</u>	\$254.9	\$255.4	<u>\$242.3</u>
Total	\$1,111.7	\$1,048.7	\$1,130.7	\$1,142.3	\$1,094.3	\$1,249.4	\$1,282.2	\$1,334.7	\$1,347.9	\$1,390.0
Tuition & Fees per Credit	•			•			-	-	,	
-	2008-09	2009-10	2010-11	2011-12	2012-13	2013-14	2014-15	2015-16	2016-17	2017-18
Undergraduate Resident	2008-09 \$131.58	2009-10 \$150.87	2010-11 \$173.26	2011-12 \$192.84	2012-13 \$212.09	2013-14 \$215.55	2014-15 \$215.55	2015-16 \$215.55	2016-17 \$215.55	2017-18 \$215.55
Undergraduate Resident Undergraduate Non-resident	2008-09 \$131.58 \$613.06	2009-10 \$150.87 \$632.35	2010-11 \$173.26 \$654.74	2011-12 \$192.84 \$698.39	2012-13 \$212.09 \$717.64	2013-14 \$215.55 \$721.10	2014-15 \$215.55 \$721.10	2015-16 \$215.55 \$721.10	2016-17 \$215.55 \$721.10	2017-18 \$215.55 \$721.10
Undergraduate Resident Undergraduate Non-resident Graduate Resident	2008-09 \$131.58 \$613.06 \$280.75	2009-10 \$150.87 \$632.35 \$322.71	2010-11 \$173.26 \$654.74 \$371.18	2011-12 \$192.84 \$698.39 \$420.78	2012-13 \$212.09 \$717.64 \$477.70	2013-14 \$215.55 \$721.10 \$479.32	2014-15 \$215.55 \$721.10 \$479.32	2015-16 \$215.55 \$721.10 \$479.32	2016-17 \$215.55 \$721.10 \$479.32	2017-18 \$215.55 \$721.10 \$479.32
Undergraduate Resident Undergraduate Non-resident Graduate Resident Graduate Non-resident	2008-09 \$131.58 \$613.06 \$280.75 \$912.15	2009-10 \$150.87 \$632.35 \$322.71 \$954.11	2010-11 \$173.26 \$654.74 \$371.18 \$1,002.58	2011-12 \$192.84 \$698.39 \$420.78 \$1,052.18	2012-13 \$212.09 \$717.64 \$477.70 \$1,109.10	2013-14 \$215.55 \$721.10 \$479.32 \$1,110.72	2014-15 \$215.55 \$721.10 \$479.32 \$1,110.72	2015-16 \$215.55 \$721.10 \$479.32 \$1,110.72	2016-17 \$215.55 \$721.10 \$479.32 \$1,110.72	2017-18 \$215.55 \$721.10 \$479.32 \$1,110.72
Undergraduate Resident Undergraduate Non-resident Graduate Resident	2008-09 \$131.58 \$613.06 \$280.75	2009-10 \$150.87 \$632.35 \$322.71	2010-11 \$173.26 \$654.74 \$371.18	2011-12 \$192.84 \$698.39 \$420.78 \$1,052.18 \$610.10	2012-13 \$212.09 \$717.64 \$477.70 \$1,109.10 \$656.38	2013-14 \$215.55 \$721.10 \$479.32 \$1,110.72 \$688.11	2014-15 \$215.55 \$721.10 \$479.32 \$1,110.72 \$688.11	2015-16 \$215.55 \$721.10 \$479.32	2016-17 \$215.55 \$721.10 \$479.32 \$1,110.72 \$688.11	2017-18 \$215.55 \$721.10 \$479.32 \$1,110.72 \$688.11
Undergraduate Resident Undergraduate Non-resident Graduate Resident Graduate Non-resident Law Resident	2008-09 \$131.58 \$613.06 \$280.75 \$912.15 \$411.72	2009-10 \$150.87 \$632.35 \$322.71 \$954.11 \$473.32	2010-11 \$173.26 \$654.74 \$371.18 \$1,002.58 \$544.39	2011-12 \$192.84 \$698.39 \$420.78 \$1,052.18 \$610.10	2012-13 \$212.09 \$717.64 \$477.70 \$1,109.10 \$656.38	2013-14 \$215.55 \$721.10 \$479.32 \$1,110.72 \$688.11	2014-15 \$215.55 \$721.10 \$479.32 \$1,110.72 \$688.11	2015-16 \$215.55 \$721.10 \$479.32 \$1,110.72 \$688.11	2016-17 \$215.55 \$721.10 \$479.32 \$1,110.72 \$688.11	2017-18 \$215.55 \$721.10 \$479.32 \$1,110.72 \$688.11
Undergraduate Resident Undergraduate Non-resident Graduate Resident Graduate Non-resident Law Resident Law Non-resident	2008-09 \$131.58 \$613.06 \$280.75 \$912.15 \$411.72 \$1,078.80	2009-10 \$150.87 \$632.35 \$322.71 \$954.11 \$473.32 \$1,040.35	2010-11 \$173.26 \$654.74 \$371.18 \$1,002.58 \$544.39 \$1,196.47	2011-12 \$192.84 \$698.39 \$420.78 \$1,052.18 \$610.10 \$1,262.18	2012-13 \$212.09 \$717.64 \$477.70 \$1,109.10 \$656.38 \$1,323.45	2013-14 \$215.55 \$721.10 \$479.32 \$1,110.72 \$688.11 \$1,355.18	2014-15 \$215.55 \$721.10 \$479.32 \$1,110.72 \$688.11 \$1,355.18	2015-16 \$215.55 \$721.10 \$479.32 \$1,110.72 \$688.11 \$1,355.18	2016-17 \$215.55 \$721.10 \$479.32 \$1,110.72 \$688.11 \$1,355.18	2017-18 \$215.55 \$721.10 \$479.32 \$1,110.72 \$688.11 \$1,355.18
Undergraduate Resident Undergraduate Non-resident Graduate Resident Graduate Non-resident Law Resident Law Non-resident Medical Resident*	2008-09 \$131.58 \$613.06 \$280.75 \$912.15 \$411.72 \$1,078.80 \$18,068	2009-10 \$150.87 \$632.35 \$322.71 \$954.11 \$473.32 \$1,040.35 \$18,270	2010-11 \$173.26 \$654.74 \$371.18 \$1,002.58 \$544.39 \$1,196.47 \$19,841	2011-12 \$192.84 \$698.39 \$420.78 \$1,052.18 \$610.10 \$1,262.18 \$21,333	2012-13 \$212.09 \$717.64 \$477.70 \$1,109.10 \$656.38 \$1,323.45 \$22,964	2013-14 \$215.55 \$721.10 \$479.32 \$1,110.72 \$688.11 \$1,355.18 \$24,279	2014-15 \$215.55 \$721.10 \$479.32 \$1,110.72 \$688.11 \$1,355.18 \$24,279	2015-16 \$215.55 \$721.10 \$479.32 \$1,110.72 \$688.11 \$1,355.18 \$25,611	2016-17 \$215.55 \$721.10 \$479.32 \$1,110.72 \$688.11 \$1,355.18 \$25,611	2017-18 \$215.55 \$721.10 \$479.32 \$1,110.72 \$688.11 \$1,355.18 \$25,611
Undergraduate Resident Undergraduate Non-resident Graduate Resident Graduate Non-resident Law Resident Law Non-resident Medical Resident* Medical Non-resident*	2008-09 \$131.58 \$613.06 \$280.75 \$912.15 \$411.72 \$1,078.80 \$18,068 \$52,619	2009-10 \$150.87 \$632.35 \$322.71 \$954.11 \$473.32 \$1,040.35 \$18,270 \$52,822	2010-11 \$173.26 \$654.74 \$371.18 \$1,002.58 \$544.39 \$1,196.47 \$19,841 \$54,392	2011-12 \$192.84 \$698.39 \$420.78 \$1,052.18 \$610.10 \$1,262.18 \$21,333 \$55,884	2012-13 \$212.09 \$717.64 \$477.70 \$1,109.10 \$656.38 \$1,323.45 \$22,964 \$57,515	2013-14 \$215.55 \$721.10 \$479.32 \$1,110.72 \$688.11 \$1,355.18 \$24,279 \$58,830	2014-15 \$215.55 \$721.10 \$479.32 \$1,110.72 \$688.11 \$1,355.18 \$24,279 \$60,162	2015-16 \$215.55 \$721.10 \$479.32 \$1,110.72 \$688.11 \$1,355.18 \$25,611 \$60,162	2016-17 \$215.55 \$721.10 \$479.32 \$1,110.72 \$688.11 \$1,355.18 \$25,611 \$60,162	2017-18 \$215.55 \$721.10 \$479.32 \$1,110.72 \$688.11 \$1,355.18 \$25,611
Undergraduate Resident Undergraduate Non-resident Graduate Resident Graduate Non-resident Law Resident Law Non-resident Medical Resident* Medical Non-resident* *Block fees – two semesters External Sources for Resea	2008-09 \$131.58 \$613.06 \$280.75 \$912.15 \$411.72 \$1,078.80 \$18,068 \$52,619 rch, Servic 2007-08	2009-10 \$150.87 \$632.35 \$322.71 \$954.11 \$473.32 \$1,040.35 \$18,270 \$52,822 ce and Tra 2008-09	2010-11 \$173.26 \$654.74 \$371.18 \$1,002.58 \$544.39 \$1,196.47 \$19,841 \$54,392 ining Fun 2009-10	2011-12 \$192.84 \$698.39 \$420.78 \$1,052.18 \$610.10 \$1,262.18 \$21,333 \$55,884 ds (in tho 2010-11	2012-13 \$212.09 \$717.64 \$477.70 \$1,109.10 \$656.38 \$1,323.45 \$22,964 \$57,515 usands, m 2011-12	2013-14 \$215.55 \$721.10 \$479.32 \$1,110.72 \$688.11 \$1,355.18 \$24,279 \$58,830 ay not sun 2012-13	2014-15 \$215.55 \$721.10 \$479.32 \$1,110.72 \$688.11 \$1,355.18 \$24,279 \$60,162 n to total 2013-14	2015-16 \$215.55 \$721.10 \$479.32 \$1,110.72 \$688.11 \$1,355.18 \$25,611 \$60,162 due to rou 2014-15	2016-17 \$215.55 \$721.10 \$479.32 \$1,110.72 \$688.11 \$1,355.18 \$25,611 \$60,162 nding) 2015-16	2017-18 \$215.55 \$721.10 \$479.32 \$1,110.72 \$688.11 \$1,355.18 \$25,611 \$60,162 2016-17
Undergraduate Resident Undergraduate Non-resident Graduate Resident Graduate Non-resident Law Resident Law Non-resident Medical Resident* Medical Non-resident* *Block fees – two semesters External Sources for Resea Federal Government	2008-09 \$131.58 \$613.06 \$280.75 \$912.15 \$411.72 \$1,078.80 \$18,068 \$52,619 rch, Servic 2007-08 \$135,409	2009-10 \$150.87 \$632.35 \$322.71 \$954.11 \$473.32 \$1,040.35 \$18,270 \$52,822 ce and Tra 2008-09 \$141,399	2010-11 \$173.26 \$654.74 \$371.18 \$1,002.58 \$544.39 \$1,196.47 \$19,841 \$54,392 ining Fun 2009-10 \$179,525	2011-12 \$192.84 \$698.39 \$420.78 \$1,052.18 \$610.10 \$1,262.18 \$21,333 \$55,884 ds (in tho 2010-11 \$165,446	2012-13 \$212.09 \$717.64 \$477.70 \$1,109.10 \$656.38 \$1,323.45 \$22,964 \$57,515 usands, m 2011-12 \$148,421	2013-14 \$215.55 \$721.10 \$479.32 \$1,110.72 \$688.11 \$1,355.18 \$24,279 \$58,830 ay not sun 2012-13 \$154,715	2014-15 \$215.55 \$721.10 \$479.32 \$1,110.72 \$688.11 \$1,355.18 \$24,279 \$60,162 m to total 2013-14 \$174,301	2015-16 \$215.55 \$721.10 \$479.32 \$1,110.72 \$688.11 \$1,355.18 \$25,611 \$60,162 due to rou 2014-15 \$149,605	2016-17 \$215.55 \$721.10 \$479.32 \$1,110.72 \$688.11 \$1,355.18 \$25,611 \$60,162 nding) 2015-16 \$142,484	2017-18 \$215.55 \$721.10 \$479.32 \$1,110.72 \$688.11 \$1,355.18 \$25,611 \$60,162 2016-17 \$162,482
Undergraduate Resident Undergraduate Non-resident Graduate Resident Graduate Non-resident Law Resident Law Non-resident Medical Resident* Medical Non-resident* *Block fees – two semesters External Sources for Resea Federal Government State/Local Govt.	2008-09 \$131.58 \$613.06 \$280.75 \$912.15 \$411.72 \$1,078.80 \$18,068 \$52,619 rch, Servic 2007-08 \$135,409 \$38,626	2009-10 \$150.87 \$632.35 \$322.71 \$954.11 \$473.32 \$1,040.35 \$18,270 \$52,822 2008-09 \$141,399 \$34,115	2010-11 \$173.26 \$654.74 \$371.18 \$1,002.58 \$544.39 \$1,196.47 \$19,841 \$54,392 ining Fun 2009-10 \$179,525 \$17,170	2011-12 \$192.84 \$698.39 \$420.78 \$1,052.18 \$610.10 \$1,262.18 \$21,333 \$55,884 ds (in tho 2010-11 \$165,446 \$19,262	2012-13 \$212.09 \$717.64 \$477.70 \$1,109.10 \$656.38 \$1,323.45 \$22,964 \$57,515 usands, m 2011-12 \$148,421 \$15,171	2013-14 \$215.55 \$721.10 \$479.32 \$1,110.72 \$688.11 \$1,355.18 \$24,279 \$58,830 ay not sun 2012-13 \$154,715 \$18,094	2014-15 \$215.55 \$721.10 \$479.32 \$1,110.72 \$688.11 \$1,355.18 \$24,279 \$60,162 n to total 2013-14 \$174,301 \$20,989	2015-16 \$215.55 \$721.10 \$479.32 \$1,110.72 \$688.11 \$1,355.18 \$25,611 \$60,162 due to rou 2014-15 \$149,605 \$24,028	2016-17 \$215.55 \$721.10 \$479.32 \$1,110.72 \$688.11 \$1,355.18 \$25,611 \$60,162 nding) 2015-16 \$142,484 \$20,985	2017-18 \$215.55 \$721.10 \$479.32 \$1,110.72 \$688.11 \$1,355.18 \$25,611 \$60,162 2016-17 \$162,482 \$21,444
Undergraduate Resident Undergraduate Non-resident Graduate Resident Graduate Non-resident Law Resident Law Non-resident Medical Resident* Medical Non-resident* *Block fees – two semesters External Sources for Resea Federal Government State/Local Govt. Private and Other	2008-09 \$131.58 \$613.06 \$280.75 \$912.15 \$411.72 \$1,078.80 \$18,068 \$52,619 rch, Servic 2007-08 \$135,409 \$38,626 \$21,752	2009-10 \$150.87 \$632.35 \$322.71 \$954.11 \$473.32 \$1,040.35 \$18,270 \$52,822 2008-09 \$141,399 \$34,115 \$24,314	2010-11 \$173.26 \$654.74 \$371.18 \$1,002.58 \$544.39 \$1,196.47 \$19,841 \$54,392 ining Fun 2009-10 \$179,525 \$17,170 <u>\$18,596</u>	2011-12 \$192.84 \$698.39 \$420.78 \$1,052.18 \$610.10 \$1,262.18 \$21,333 \$55,884 ds (in tho 2010-11 \$165,446 \$19,262 \$18,770	2012-13 \$212.09 \$717.64 \$477.70 \$1,109.10 \$656.38 \$1,323.45 \$22,964 \$57,515 usands, m 2011-12 \$148,421 \$15,171 <u>\$26,668</u>	2013-14 \$215.55 \$721.10 \$479.32 \$1,110.72 \$688.11 \$1,355.18 \$24,279 \$58,830 ay not sun 2012-13 \$154,715 \$18,094 \$27,375	2014-15 \$215.55 \$721.10 \$479.32 \$1,110.72 \$688.11 \$1,355.18 \$24,279 \$60,162 n to total 2013-14 \$174,301 \$20,989 \$34,842	2015-16 \$215.55 \$721.10 \$479.32 \$1,110.72 \$688.11 \$1,355.18 \$25,611 \$60,162 due to rou 2014-15 \$149,605 \$24,028 \$27,195	2016-17 \$215.55 \$721.10 \$479.32 \$1,110.72 \$688.11 \$1,355.18 \$25,611 \$60,162 nding) 2015-16 \$142,484 \$20,985 <u>\$26,606</u>	2017-18 \$215.55 \$721.10 \$479.32 \$1,110.72 \$688.11 \$1,355.18 \$25,611 \$60,162 2016-17 \$162,482 \$21,444 \$26,450
Undergraduate Resident Undergraduate Non-resident Graduate Resident Graduate Non-resident Law Resident Law Non-resident Medical Resident* Medical Non-resident* *Block fees – two semesters External Sources for Resea Federal Government State/Local Govt.	2008-09 \$131.58 \$613.06 \$280.75 \$912.15 \$411.72 \$1,078.80 \$18,068 \$52,619 rch, Servic 2007-08 \$135,409 \$38,626	2009-10 \$150.87 \$632.35 \$322.71 \$954.11 \$473.32 \$1,040.35 \$18,270 \$52,822 2008-09 \$141,399 \$34,115	2010-11 \$173.26 \$654.74 \$371.18 \$1,002.58 \$544.39 \$1,196.47 \$19,841 \$54,392 ining Fun 2009-10 \$179,525 \$17,170	2011-12 \$192.84 \$698.39 \$420.78 \$1,052.18 \$610.10 \$1,262.18 \$21,333 \$55,884 ds (in tho 2010-11 \$165,446 \$19,262	2012-13 \$212.09 \$717.64 \$477.70 \$1,109.10 \$656.38 \$1,323.45 \$22,964 \$57,515 usands, m 2011-12 \$148,421 \$15,171	2013-14 \$215.55 \$721.10 \$479.32 \$1,110.72 \$688.11 \$1,355.18 \$24,279 \$58,830 ay not sun 2012-13 \$154,715 \$18,094	2014-15 \$215.55 \$721.10 \$479.32 \$1,110.72 \$688.11 \$1,355.18 \$24,279 \$60,162 n to total 2013-14 \$174,301 \$20,989	2015-16 \$215.55 \$721.10 \$479.32 \$1,110.72 \$688.11 \$1,355.18 \$25,611 \$60,162 due to rou 2014-15 \$149,605 \$24,028	2016-17 \$215.55 \$721.10 \$479.32 \$1,110.72 \$688.11 \$1,355.18 \$25,611 \$60,162 nding) 2015-16 \$142,484 \$20,985	2017-18 \$215.55 \$721.10 \$479.32 \$1,110.72 \$688.11 \$1,355.18 \$25,611 \$60,162 2016-17 \$162,482 \$21,444
Undergraduate Resident Undergraduate Non-resident Graduate Resident Graduate Non-resident Law Resident Law Non-resident Medical Resident* Medical Non-resident* *Block fees – two semesters External Sources for Resea Federal Government State/Local Govt. Private and Other	2008-09 \$131.58 \$613.06 \$280.75 \$912.15 \$411.72 \$1,078.80 \$18,068 \$52,619 rch, Servic 2007-08 \$135,409 \$38,626 <u>\$21,752</u> \$195,787 s (includes	2009-10 \$150.87 \$632.35 \$322.71 \$954.11 \$473.32 \$1,040.35 \$18,270 \$52,822 e and Tra 2008-09 \$141,399 \$34,115 <u>\$24,314</u> \$199,829 s all unive	2010-11 \$173.26 \$654.74 \$371.18 \$1,002.58 \$544.39 \$1,196.47 \$19,841 \$54,392 ining Fun 2009-10 \$179,525 \$17,170 <u>\$18,596</u> \$215,291 rsity librau	2011-12 \$192.84 \$698.39 \$420.78 \$1,052.18 \$610.10 \$1,262.18 \$21,333 \$55,884 ds (in tho 2010-11 \$165,446 \$19,262 <u>\$18,770</u> \$203,478 ties)	2012-13 \$212.09 \$717.64 \$477.70 \$1,109.10 \$656.38 \$1,323.45 \$22,964 \$57,515 usands, m 2011-12 \$148,421 \$15,171 <u>\$26,668</u> \$190,260	2013-14 \$215.55 \$721.10 \$479.32 \$1,110.72 \$688.11 \$1,355.18 \$24,279 \$58,830 ay not sun 2012-13 \$154,715 \$18,094 <u>\$27,375</u> \$200,183	2014-15 \$215.55 \$721.10 \$479.32 \$1,110.72 \$688.11 \$1,355.18 \$24,279 \$60,162 n to total 2013-14 \$174,301 \$20,989 <u>\$34,842</u> \$230,133	2015-16 \$215.55 \$721.10 \$479.32 \$1,110.72 \$688.11 \$1,355.18 \$25,611 \$60,162 due to rou 2014-15 \$149,605 \$24,028 <u>\$27,195</u> \$200,828	2016-17 \$215.55 \$721.10 \$479.32 \$1,110.72 \$688.11 \$1,355.18 \$25,611 \$60,162 nding) 2015-16 \$142,484 \$20,985 <u>\$26,606</u> \$190,075	2017-18 \$215.55 \$721.10 \$479.32 \$1,110.72 \$688.11 \$1,355.18 \$25,611 \$60,162 2016-17 \$162,482 \$21,444 \$26,450 \$210,377
Undergraduate Resident Undergraduate Non-resident Graduate Resident Graduate Non-resident Law Resident Law Non-resident Medical Resident* Medical Non-resident* *Block fees – two semesters External Sources for Resea Federal Government State/Local Govt. Private and Other Total University Library Statistic	2008-09 \$131.58 \$613.06 \$280.75 \$912.15 \$411.72 \$1,078.80 \$18,068 \$52,619 rch, Servic 2007-08 \$135,409 \$38,626 \$21,752 \$195,787 s (includes 2007-08	2009-10 \$150.87 \$632.35 \$322.71 \$954.11 \$473.32 \$1,040.35 \$18,270 \$52,822 2008-09 \$141,399 \$34,115 <u>\$24,314</u> \$199,829 5 all unive 2008-09	2010-11 \$173.26 \$654.74 \$371.18 \$1,002.58 \$544.39 \$1,196.47 \$19,841 \$54,392 ining Fun 2009-10 \$179,525 \$17,170 <u>\$18,596</u> \$215,291 rsity librau 2009-10	2011-12 \$192.84 \$698.39 \$420.78 \$1,052.18 \$610.10 \$1,262.18 \$21,333 \$55,884 ds (in tho 2010-11 \$165,446 \$19,262 <u>\$18,770</u> \$203,478 ties) 2010-11	2012-13 \$212.09 \$717.64 \$477.70 \$1,109.10 \$656.38 \$1,323.45 \$22,964 \$57,515 usands, m 2011-12 \$148,421 \$15,171 <u>\$26,668</u> \$190,260 2011-12	2013-14 \$215.55 \$721.10 \$479.32 \$1,110.72 \$688.11 \$1,355.18 \$24,279 \$58,830 ay not sun 2012-13 \$154,715 \$18,094 <u>\$27,375</u> \$200,183 2012-13	2014-15 \$215.55 \$721.10 \$479.32 \$1,110.72 \$688.11 \$1,355.18 \$24,279 \$60,162 n to total 2013-14 \$174,301 \$20,989 <u>\$34,842</u> \$230,133 2013-14	2015-16 \$215.55 \$721.10 \$479.32 \$1,110.72 \$688.11 \$1,355.18 \$25,611 \$60,162 due to rou 2014-15 \$149,605 \$24,028 <u>\$27,195</u> \$200,828 2014-15	2016-17 \$215.55 \$721.10 \$479.32 \$1,110.72 \$688.11 \$1,355.18 \$25,611 \$60,162 nding) 2015-16 \$142,484 \$20,985 <u>\$26,606</u> \$190,075 2015-16	2017-18 \$215.55 \$721.10 \$479.32 \$1,110.72 \$688.11 \$1,355.18 \$25,611 \$60,162 2016-17 \$162,482 \$21,444 \$26,450 \$210,377 2016-17
Undergraduate Resident Undergraduate Non-resident Graduate Resident Graduate Non-resident Law Resident Law Non-resident Medical Resident* Medical Non-resident* *Block fees – two semesters External Sources for Resea Federal Government State/Local Govt. Private and Other Total University Library Statistic Volumes (in thousands)	2008-09 \$131.58 \$613.06 \$280.75 \$912.15 \$411.72 \$1,078.80 \$18,068 \$52,619 rch, Servic 2007-08 \$135,409 \$38,626 \$21,752 \$195,787 s (includes 2007-08 3,484	2009-10 \$150.87 \$632.35 \$322.71 \$954.11 \$473.32 \$1,040.35 \$18,270 \$52,822 2008-09 \$141,399 \$34,115 <u>\$24,314</u> \$199,829 5 all unive 2008-09 3,034	2010-11 \$173.26 \$654.74 \$371.18 \$1,002.58 \$544.39 \$1,196.47 \$19,841 \$54,392 ining Fun 2009-10 \$179,525 \$17,170 <u>\$18,596</u> \$215,291 rsity librau 2009-10 2,217	2011-12 \$192.84 \$698.39 \$420.78 \$1,052.18 \$610.10 \$1,262.18 \$21,333 \$55,884 ds (in tho 2010-11 \$165,446 \$19,262 <u>\$18,770</u> \$203,478 ties) 2010-11 2,307	2012-13 \$212.09 \$717.64 \$477.70 \$1,109.10 \$656.38 \$1,323.45 \$22,964 \$57,515 usands, m 2011-12 \$148,421 \$15,171 <u>\$26,668</u> \$190,260 2011-12 2,314	2013-14 \$215.55 \$721.10 \$479.32 \$1,110.72 \$688.11 \$1,355.18 \$24,279 \$58,830 ay not sun 2012-13 \$154,715 \$18,094 <u>\$27,375</u> \$200,183 2012-13 2,327	2014-15 \$215.55 \$721.10 \$479.32 \$1,110.72 \$688.11 \$1,355.18 \$24,279 \$60,162 n to total 2013-14 \$174,301 \$20,989 <u>\$34,842</u> \$230,133 2013-14 2,442	2015-16 \$215.55 \$721.10 \$479.32 \$1,110.72 \$688.11 \$1,355.18 \$25,611 \$60,162 due to rou 2014-15 \$149,605 \$24,028 <u>\$27,195</u> \$200,828 2014-15 2,819	2016-17 \$215.55 \$721.10 \$479.32 \$1,110.72 \$688.11 \$1,355.18 \$25,611 \$60,162 nding) 2015-16 \$142,484 \$20,985 <u>\$26,606</u> \$190,075 2015-16 2,331	2017-18 \$215.55 \$721.10 \$479.32 \$1,110.72 \$688.11 \$1,355.18 \$25,611 \$60,162 2016-17 \$162,482 \$21,444 \$26,450 \$210,377 2016-17 1,754
Undergraduate Resident Undergraduate Non-resident Graduate Resident Graduate Non-resident Law Resident Law Non-resident Medical Resident* Medical Non-resident* *Block fees – two semesters External Sources for Resea Federal Government State/Local Govt. Private and Other Total University Library Statistic Volumes (in thousands) e-books (in thousands)	2008-09 \$131.58 \$613.06 \$280.75 \$912.15 \$411.72 \$1,078.80 \$18,068 \$52,619 rch, Servic 2007-08 \$135,409 \$38,626 \$21,752 \$195,787 s (includes 2007-08 3,484 478	2009-10 \$150.87 \$632.35 \$322.71 \$954.11 \$473.32 \$1,040.35 \$18,270 \$52,822 2008-09 \$141,399 \$34,115 <u>\$24,314</u> \$199,829 5 all unive 2008-09 3,034 549	2010-11 \$173.26 \$654.74 \$371.18 \$1,002.58 \$544.39 \$1,196.47 \$19,841 \$54,392 ining Fun 2009-10 \$179,525 \$17,170 <u>\$18,596</u> \$215,291 rsity libran 2009-10 2,217 361	2011-12 \$192.84 \$698.39 \$420.78 \$1,052.18 \$610.10 \$1,262.18 \$21,333 \$55,884 ds (in tho 2010-11 \$165,446 \$19,262 <u>\$18,770</u> \$203,478 ties) 2010-11 2,307 361	2012-13 \$212.09 \$717.64 \$477.70 \$1,109.10 \$656.38 \$1,323.45 \$22,964 \$57,515 usands, m 2011-12 \$148,421 \$15,171 <u>\$26,668</u> \$190,260 2011-12 2,314 362	2013-14 \$215.55 \$721.10 \$479.32 \$1,110.72 \$688.11 \$1,355.18 \$24,279 \$58,830 ay not sun 2012-13 \$154,715 \$18,094 <u>\$27,375</u> \$200,183 2012-13 2,327 376	2014-15 \$215.55 \$721.10 \$479.32 \$1,110.72 \$688.11 \$1,355.18 \$24,279 \$60,162 m to total 2013-14 \$174,301 \$20,989 <u>\$34,842</u> \$230,133 2013-14 2,442 394	2015-16 \$215.55 \$721.10 \$479.32 \$1,110.72 \$688.11 \$1,355.18 \$25,611 \$60,162 due to rou 2014-15 \$149,605 \$24,028 <u>\$27,195</u> \$200,828 2014-15 2,819 1,245	2016-17 \$215.55 \$721.10 \$479.32 \$1,110.72 \$688.11 \$1,355.18 \$25,611 \$60,162 nding) 2015-16 \$142,484 \$20,985 <u>\$26,606</u> \$190,075 2015-16 2,331 1,609	2017-18 \$215.55 \$721.10 \$479.32 \$1,110.72 \$688.11 \$1,355.18 \$25,611 \$60,162 2016-17 \$162,482 \$21,444 \$26,450 \$210,377 2016-17 1,754 1,929
Undergraduate Resident Undergraduate Non-resident Graduate Resident Graduate Non-resident Law Resident Law Non-resident Medical Resident* Medical Non-resident* *Block fees – two semesters External Sources for Resea Federal Government State/Local Govt. Private and Other Total University Library Statistic Volumes (in thousands) e-books (in thousands) Electronic Journals	2008-09 \$131.58 \$613.06 \$280.75 \$912.15 \$411.72 \$1,078.80 \$18,068 \$52,619 rch, Servic 2007-08 \$135,409 \$38,626 \$21,752 \$195,787 s (includes 2007-08 3,484 478 42,622	2009-10 \$150.87 \$632.35 \$322.71 \$954.11 \$473.32 \$1,040.35 \$18,270 \$52,822 2008-09 \$141,399 \$34,115 <u>\$24,314</u> \$199,829 5 all unive 2008-09 3,034 549 52,201	2010-11 \$173.26 \$654.74 \$371.18 \$1,002.58 \$544.39 \$1,196.47 \$19,841 \$54,392 ining Fun 2009-10 \$179,525 \$17,170 \$18,596 \$215,291 rsity libran 2009-10 2,217 361 53,691	2011-12 \$192.84 \$698.39 \$420.78 \$1,052.18 \$610.10 \$1,262.18 \$21,333 \$55,884 ds (in tho 2010-11 \$165,446 \$19,262 <u>\$18,770</u> \$203,478 ies) 2010-11 2,307 361 72,825	2012-13 \$212.09 \$717.64 \$477.70 \$1,109.10 \$656.38 \$1,323.45 \$22,964 \$57,515 usands, m 2011-12 \$148,421 \$15,171 <u>\$26,668</u> \$190,260 2011-12 2,314 362 80,758	2013-14 \$215.55 \$721.10 \$479.32 \$1,110.72 \$688.11 \$1,355.18 \$24,279 \$58,830 ay not sun 2012-13 \$154,715 \$18,094 <u>\$27,375</u> \$200,183 2012-13 2,327 376 86,570	2014-15 \$215.55 \$721.10 \$479.32 \$1,110.72 \$688.11 \$1,355.18 \$24,279 \$60,162 m to total 2013-14 \$174,301 \$20,989 <u>\$34,842</u> \$230,133 2013-14 2,442 394 95,299	2015-16 \$215.55 \$721.10 \$479.32 \$1,110.72 \$688.11 \$1,355.18 \$25,611 \$60,162 due to rou 2014-15 \$149,605 \$24,028 \$27,195 \$200,828 2014-15 2,819 1,245 119,385	2016-17 \$215.55 \$721.10 \$479.32 \$1,110.72 \$688.11 \$1,355.18 \$25,611 \$60,162 nding) 2015-16 \$142,484 \$20,985 \$26,606 \$190,075 2015-16 2,331 1,609 125,007	2017-18 \$215.55 \$721.10 \$479.32 \$1,110.72 \$688.11 \$1,355.18 \$25,611 \$60,162 2016-17 \$162,482 \$21,444 \$26,450 \$210,377 2016-17 1,754 1,929 224,836
Undergraduate Resident Undergraduate Non-resident Graduate Resident Graduate Non-resident Law Resident Law Non-resident Medical Resident* Medical Resident* Medical Non-resident* *Block fees – two semesters External Sources for Resea Federal Government State/Local Govt. Private and Other Total University Library Statistic Volumes (in thousands) e-books (in thousands) Electronic Journals Databases	2008-09 \$131.58 \$613.06 \$280.75 \$912.15 \$411.72 \$1,078.80 \$18,068 \$52,619 rch, Servic 2007-08 \$135,409 \$38,626 <u>\$21,752</u> \$195,787 s (includes 2007-08 3,484 478 42,622 440	2009-10 \$150.87 \$632.35 \$322.71 \$954.11 \$473.32 \$1,040.35 \$18,270 \$52,822 2008-09 \$141,399 \$34,115 <u>\$24,314</u> \$199,829 5 all unive 2008-09 3,034 549 52,201 610	2010-11 \$173.26 \$654.74 \$371.18 \$1,002.58 \$544.39 \$1,196.47 \$19,841 \$54,392 ining Fun 2009-10 \$179,525 \$17,170 <u>\$18,596</u> \$215,291 rsity libran 2009-10 2,217 361	2011-12 \$192.84 \$698.39 \$420.78 \$1,052.18 \$610.10 \$1,262.18 \$21,333 \$55,884 ds (in tho 2010-11 \$165,446 \$19,262 <u>\$18,770</u> \$203,478 ties) 2010-11 2,307 361	2012-13 \$212.09 \$717.64 \$477.70 \$1,109.10 \$656.38 \$1,323.45 \$22,964 \$57,515 usands, m 2011-12 \$148,421 \$15,171 <u>\$26,668</u> \$190,260 2011-12 2,314 362	2013-14 \$215.55 \$721.10 \$479.32 \$1,110.72 \$688.11 \$1,355.18 \$24,279 \$58,830 ay not sun 2012-13 \$154,715 \$18,094 <u>\$27,375</u> \$200,183 2012-13 2,327 376	2014-15 \$215.55 \$721.10 \$479.32 \$1,110.72 \$688.11 \$1,355.18 \$24,279 \$60,162 m to total 2013-14 \$174,301 \$20,989 <u>\$34,842</u> \$230,133 2013-14 2,442 394	2015-16 \$215.55 \$721.10 \$479.32 \$1,110.72 \$688.11 \$1,355.18 \$25,611 \$60,162 due to rou 2014-15 \$149,605 \$24,028 <u>\$27,195</u> \$200,828 2014-15 2,819 1,245	2016-17 \$215.55 \$721.10 \$479.32 \$1,110.72 \$688.11 \$1,355.18 \$25,611 \$60,162 nding) 2015-16 \$142,484 \$20,985 <u>\$26,606</u> \$190,075 2015-16 2,331 1,609	2017-18 \$215.55 \$721.10 \$479.32 \$1,110.72 \$688.11 \$1,355.18 \$25,611 \$60,162 2016-17 \$162,482 \$21,444 \$26,450 \$210,377 2016-17 1,754 1,929
Undergraduate Resident Undergraduate Non-resident Graduate Resident Graduate Non-resident Law Resident Law Non-resident Medical Resident* Medical Non-resident* *Block fees – two semesters External Sources for Resea Federal Government State/Local Govt. Private and Other Total University Library Statistic Volumes (in thousands) e-books (in thousands) Electronic Journals Databases Library Expenditures (in th	2008-09 \$131.58 \$613.06 \$280.75 \$912.15 \$411.72 \$1,078.80 \$18,068 \$52,619 rch, Servic 2007-08 \$135,409 \$38,626 <u>\$21,752</u> \$195,787 s (includes 2007-08 3,484 478 42,622 440 nousands):	2009-10 \$150.87 \$632.35 \$322.71 \$954.11 \$473.32 \$1,040.35 \$18,270 \$52,822 2008-09 \$141,399 \$34,115 <u>\$24,314</u> \$199,829 5 all unive 2008-09 3,034 549 52,201 610	2010-11 \$173.26 \$654.74 \$371.18 \$1,002.58 \$544.39 \$1,196.47 \$19,841 \$54,392 ining Fun 2009-10 \$179,525 \$17,170 <u>\$18,596</u> \$215,291 rsity librat 2009-10 2,217 361 53,691 746	2011-12 \$192.84 \$698.39 \$420.78 \$1,052.18 \$610.10 \$1,262.18 \$21,333 \$55,884 ds (in tho 2010-11 \$165,446 \$19,262 \$18,770 \$203,478 ties) 2010-11 2,307 361 72,825 771	2012-13 \$212.09 \$717.64 \$477.70 \$1,109.10 \$656.38 \$1,323.45 \$22,964 \$57,515 usands, m 2011-12 \$148,421 \$15,171 <u>\$26,668</u> \$190,260 2011-12 2,314 362 80,758 778	2013-14 \$215.55 \$721.10 \$479.32 \$1,110.72 \$688.11 \$1,355.18 \$24,279 \$58,830 ay not sun 2012-13 \$154,715 \$18,094 <u>\$27,375</u> \$200,183 2012-13 2,327 376 86,570 887	2014-15 \$215.55 \$721.10 \$479.32 \$1,110.72 \$688.11 \$1,355.18 \$24,279 \$60,162 n to total 2013-14 \$174,301 \$20,989 <u>\$34,842</u> \$230,133 2013-14 2,442 394 95,299 1,047	2015-16 \$215.55 \$721.10 \$479.32 \$1,110.72 \$688.11 \$1,355.18 \$25,611 \$60,162 due to rou 2014-15 \$149,605 \$24,028 <u>\$27,195</u> \$200,828 2014-15 2,819 1,245 119,385 1,064	2016-17 \$215.55 \$721.10 \$479.32 \$1,110.72 \$688.11 \$1,355.18 \$25,611 \$60,162 nding) 2015-16 \$142,484 \$20,985 <u>\$26,606</u> \$190,075 2015-16 2,331 1,609 125,007 1,144	2017-18 \$215.55 \$721.10 \$479.32 \$1,110.72 \$688.11 \$1,355.18 \$25,611 \$60,162 2016-17 \$162,482 \$21,444 <u>\$26,450</u> \$210,377 2016-17 1,754 1,929 224,836 434
Undergraduate Resident Undergraduate Non-resident Graduate Resident Graduate Non-resident Law Resident Law Non-resident Medical Resident* Medical Resident* Medical Non-resident* *Block fees – two semesters External Sources for Resea Federal Government State/Local Govt. Private and Other Total University Library Statistic Volumes (in thousands) e-books (in thousands) Electronic Journals Databases	2008-09 \$131.58 \$613.06 \$280.75 \$912.15 \$411.72 \$1,078.80 \$18,068 \$52,619 rch, Servic 2007-08 \$135,409 \$38,626 <u>\$21,752</u> \$195,787 s (includes 2007-08 3,484 478 42,622 440	2009-10 \$150.87 \$632.35 \$322.71 \$954.11 \$473.32 \$1,040.35 \$18,270 \$52,822 2008-09 \$141,399 \$34,115 <u>\$24,314</u> \$199,829 5 all unive 2008-09 3,034 549 52,201 610	2010-11 \$173.26 \$654.74 \$371.18 \$1,002.58 \$544.39 \$1,196.47 \$19,841 \$54,392 ining Fun 2009-10 \$179,525 \$17,170 \$18,596 \$215,291 rsity libran 2009-10 2,217 361 53,691	2011-12 \$192.84 \$698.39 \$420.78 \$1,052.18 \$610.10 \$1,262.18 \$21,333 \$55,884 ds (in tho 2010-11 \$165,446 \$19,262 <u>\$18,770</u> \$203,478 ies) 2010-11 2,307 361 72,825	2012-13 \$212.09 \$717.64 \$477.70 \$1,109.10 \$656.38 \$1,323.45 \$22,964 \$57,515 usands, m 2011-12 \$148,421 \$15,171 <u>\$26,668</u> \$190,260 2011-12 2,314 362 80,758	2013-14 \$215.55 \$721.10 \$479.32 \$1,110.72 \$688.11 \$1,355.18 \$24,279 \$58,830 ay not sun 2012-13 \$154,715 \$18,094 <u>\$27,375</u> \$200,183 2012-13 2,327 376 86,570	2014-15 \$215.55 \$721.10 \$479.32 \$1,110.72 \$688.11 \$1,355.18 \$24,279 \$60,162 m to total 2013-14 \$174,301 \$20,989 <u>\$34,842</u> \$230,133 2013-14 2,442 394 95,299	2015-16 \$215.55 \$721.10 \$479.32 \$1,110.72 \$688.11 \$1,355.18 \$25,611 \$60,162 due to rou 2014-15 \$149,605 \$24,028 \$27,195 \$200,828 2014-15 2,819 1,245 119,385	2016-17 \$215.55 \$721.10 \$479.32 \$1,110.72 \$688.11 \$1,355.18 \$25,611 \$60,162 nding) 2015-16 \$142,484 \$20,985 \$26,606 \$190,075 2015-16 2,331 1,609 125,007	2017-18 \$215.55 \$721.10 \$479.32 \$1,110.72 \$688.11 \$1,355.18 \$25,611 \$60,162 2016-17 \$162,482 \$21,444 \$26,450 \$210,377 2016-17 1,754 1,929 224,836

Florida State University - Office of Institutional Research - ir.fsu.edu

This 2017-18 Florida State University Fact Book provides the most current data available for a general description of the activities of the university. Student information is provided through the Fall 2017 semester, or the 2016-17 academic year for annual figures. Other data are as current as could be obtained at the time of publication. A version of this fact book and an archive of past editions may be found online at: <u>ir.fsu.edu/Factbooks/</u>.

INTRODUCTION

Mission, Vision, and Strategic Priorities of Florida State University	1
Florida State University Perspective	2
Seal of Florida State University	3
History of Florida State University Accreditations	4
Accreditations	6
Florida State University Colleges and Schools	. 8
Governing Boards - Florida State University's Board of Trustees	9
Governing Boards - State University System	10
Historical Presidents and Current Officers of the University	
Operating Budget, 2017-18	12
Education and General Allocated Resources by Program Component, 2017-18	13
External Sources for Research, Service, and Training Funds	. 14
Organizational Structure	15
Tallahassee/Leon County, Florida	16

STUDENTS

Student Characteristics, Fall 2017	18
First Time in College (FTIC) Admission Statistics	19
New Student Headcount by Residency	20
Headcount Enrollment (by Gender, Ethnicity, Level, Status, Campus, and Age), Fall Semesters	22
Headcount Enrollment (by School/College), Fall Semesters	23
Geographical Origin of Students by Florida County, Fall Semesters	24
Geographical Origin of Students by State, Fall Semesters	
Geographical Origin of Students by Country, Fall 2017	28
Geographical Origin of First Time in College (FTIC) Students by Florida County, Fall 2017	29
First Time in College (FTIC) Students by High School and State, Fall 2017	30
Florida Community/Junior/State College Transfers to FSU, Fall Semesters	31
Retention and Graduation Rates for Full-Time FTICs	
Retention and Graduation Rates for Full-Time Transfers	
Total Student Credit Hours by Course Level and Class Level, Fall 2017	36
State Fundable Student Credit Hours by Department, Fall 2017	37
State Fundable Student Credit Hours and Headcount by Level/Semester	
Annual Full-Time Equivalent (National Standard FTE) Enrollment (2011-12 through 2016-17 by Department)	41
Annual FTE Enrollment by College (2011-12 through 2016-17)	49
Headcount Summaries by Academic Department (Fall 2015 - Fall 2017)	
Headcount Summaries by College, Fall Semesters (Fall 2013 - Fall 2017)	53
Degrees Awarded by Program: 2016-17 (Summer, Fall, Spring)	55
Degrees Awarded by College by Year (2011-12 – 2016-17)	
Enrollment History: Headcount by Level (Fall Terms Since 1905)	
Residence of Alumni by State	61
Residence of Alumni by Florida County	
Panama City Campus Student Headcount Enrollment, Fall Semesters	63
Distance Learning Course Enrollment and Student Credit Hours	
Enrollment by Location (Campus, Site, International Location)	67

FACULTY AND STAFF

Faculty Characteristics and Citations	69
Faculty Positions	70
Fall Headcount & Annual Student FTE per Filled Faculty Positions	71
Mean Salary by Rank for Nine-Month Filled Faculty, 2016-17	72
Faculty Salary Trends	73
College of Medicine Faculty	74
Sources of Doctoral Degree, Instructional Faculty	75
Tenured Faculty by Age, 2016-17	76
Faculty Senate	77
Full-time Employees by Occupational Category, Ethnicity and Gender, Fall 2016	78
Employee Raise Information - Percentages	79

AWARDS AND HONORS

Eminent Scholar Chairs	81
Eppes, Daisy Parker Flory, and McKenzie Professors	82
The President & Provost's Named Professorship Program	83
Robert O. Lawton Distinguished Professors	86
Florida State University Distinguished Teachers	87
University Teaching Awards	
Developing Scholar, Distinguished Research, Graduate Faculty Mentor, Undergraduate Research Mentor	92
University Advising Awards	95
Other Faculty and University Dignitary Honors and Awards	96
Ross Oglesby Award	97
Honorary Degrees Awarded and Westcott Distinguished Service Medal Recipients	

SUPPORT SERVICES

Institutes and Research Centers	102
University Libraries	105
FSU Buildings - Some Facts	106
FSU Buildings - Gross Square Feet and Number of Rooms	108
Net Assignable Square Footage (NASF) by College	110
Florida State University Site and Acreage Holdings	111
Center for Academic & Professional Development (CAPD)	
Division of Student Affairs	
University Housing	116
Office of Financial Aid	117
Intercollegiate Athletics	118
Florida State University Flying High Circus	119

APPENDIX

Florida State University Degree Program Inventory as of August 2017 Appendix	x A
Glossary Appendi	x B

The Florida State University Fact Book is published annually by the Office of Institutional Research. In conjunction with the entire Institutional Research staff and departments across campus, information is compiled by Heather Epstein-Diaz and Andrew Brady. Inquiries may be directed to Heather Epstein-Diaz (hepstein@fsu.edu), to Andrew Brady (abrady@fsu.edu), or to James Hunt, Director of Institutional Research (jhunt@fsu.edu).

Pictures in this year's book include: President John Thrasher; Jennifer Magi and Anna Wuest, Hollings Undergraduate Research Recipients; Distinguished Teacher Gregory Erickson; Lawton Award recipient Pamela L. Perrewé; The Oglesby Union; and Argo the owl.

Sincere thanks are extended to those offices that provided data or otherwise assisted in the production of this publication.

Introduction



Photo: FSU Photo Lab

President John Thrasher

Mission, Vision, and Strategic Priorities of Florida State University

Prologue: Florida State University was founded in 1851 and has developed from one of the nation's preeminent women's colleges into a comprehensive graduate-research university, offering a broad array of academic and professional programs at all degree levels.

Mission: Florida State University preserves, expands, and disseminates knowledge in the sciences, technology, arts, humanities, and professions, while embracing a philosophy of learning strongly rooted in the traditions of the liberal arts. The university is dedicated to excellence in teaching, research, creative endeavors, and service. The university strives to instill the strength, skill, and character essential for lifelong learning, personal responsibility, and sustained achievement within a community that fosters free inquiry and embraces diversity.

Vision: Florida State University will be among the nation's most entrepreneurial and innovative universities, transforming the lives of our students and shaping the future of our state and society through exceptional teaching, research, creative activity, and service. We will amplify these efforts through our distinctive climate—one that places a premium on interdisciplinary inquiry and draws from the rich intellectual and personal diversity of our students, faculty, staff, and alumni. These three forces—entrepreneurship, interdisciplinarity, and diversity—deepen FSU's impact and result in a powerful return to our students and the people of Florida for their continued support and trust.

Strategic Priorities:

Strategic Priority 1.0 - Deepening our distinctive commitment to continuous innovation.

- Goal 1.1 Expand and incentivize FSU's internal capacity for innovation.
- Goal 1.2 Increase the University's role as an engine for Florida's economic development.
- Goal 1.3 Translate FSU research, scholarship, and creative production into applications that enhance economic development and quality of life.

Strategic Priority 2.0 - Amplifying excellence across our academic and research programs.

- Goal 2.1 Define and develop an FSU "faculty for the future".
- Goal 2.2 Enhance the quality of graduate education to achieve preeminence in strategically important areas of study and research.
- Goal 2.3 Strengthen the excellence and reputation of the University's professional schools.
- Goal 2.4 Encourage and incentivize high-impact, interdisciplinary and inter-college initiatives that address pressing societal issues.
- Goal 2.5 Expand innovative teaching strategies.
- Goal 2.6 Enhance FSU's strategy for expanding its global footprint and fostering a culturally rich learning environment on campus.

Strategic Priority 3.0 - Realizing the full potential of diversity and inclusion.

- Goal 3.1 Increase the diversity of FSU's student body, faculty, and staff.
- Goal 3.2 Expand and strengthen academic and co-curricular programs, as well as administrative initiatives, that increase diversity and inclusiveness.
- Goal 3.3 Develop globally and culturally competent students who are prepared to succeed in an increasingly multicultural and international society.

Strategic Priority 4.0 - Ensuring student success on campus and beyond.

- Goal 4.1 Expand FSU's high-impact programs of advising, leadership development, community-building, and academic support.
- Goal 4.2 Deepen FSU's tradition as an engaged campus community that makes a difference locally and abroad.
- Goal 4.3 Ensure that FSU remains a welcoming and safe campus community that develops the "whole person" and promotes wellbeing for all students.
- Goal 4.4 Broaden and strengthen engagement with FSU alumni and friends worldwide.

Strategic Priority 5.0 - Preparing our graduates for 21st century careers.

- Goal 5.1 Expand experiential, cross-cultural, and collaborative learning.
- Goal 5.2 Provide students strong career advising and mentoring.
- Goal 5.3 Engage graduate students in programs and services that prepare them for employment opportunities within and outside of the academy.
- Goal 5.4 Leverage technology and relationships with employers and workforce development agencies throughout Florida for the benefit of students and alumni.
- Strategic Priority 6.0 Investing strategically in our institution and reputation.
- Goal 6.1 Build and promote a public identity for FSU that reflects our impressive academic strengths and achievements.
- Goal 6.2 Strengthen the University's financial foundation.
- Goal 6.3 Provide an up-to-date and adaptable information infrastructure.
- Goal 6.4 Foster a culture of service, problem solving, and teamwork among all FSU employees.
- Goal 6.5 Incorporate sustainable living practices into all FSU activities.

Note: On October 28, 2017, the FSU Board of Trustees approved the prologue, mission, vision, strategic priorities, supporting goals, and initiatives (not included herein), submitted by the 22-member Strategic Planning Committee. More information is available online at: <u>strategicplan.fsu.edu</u>

Overview

Florida State University is a public, fully accredited, coeducational research institution, and one of twelve units within the Florida State University System directed by the Florida Board of Governors. Located in Tallahassee, Florida's capital city, the University affords students and faculty opportunities for interaction with state and federal agencies for internships, research, and part-time employment, as well as a myriad of social, cultural, and recreational activities. The main campus is located on 485.0 acres in Tallahassee with other facilities owned in Leon, Bay, Collier, Franklin, Sarasota, and Gadsden counties, and leased in Escambia, Jackson, Leon, Orange, Palm Beach, St. Lucie, and Volusia counties in Florida, and other locations overseas. The University owns a total of 1,632.5 acres.

Founded in 1851, Florida State University is a comprehensive, national, graduate-research university offering more than 300 outstanding academic and professional degrees in top flight programs ranging from Business and Physics to Music and Creative Writing. Florida State University provides extraordinary opportunities for undergraduate students to build a strong foundation in their chosen fields; study abroad at the University's overseas campuses; engage in scores of service activities; benefit from world class library and technical facilities; participate in extensive intramural and recreational events; and interact with some of the finest students and faculty in the nation in a distinctive, welcoming environment. The University instills the strength, skill, and character essential for lifelong learning, personal responsibility, and achievement.

With 19 colleges, plus the Graduate School, Dedman School of Hospitality, and the Jim Moran School of Entrepreneurship, students may take courses of study leading to the baccalaureate degree in 104 degree programs, to the master's degree in 112 degree programs, to the advanced master's degree in 1 program, to the specialist degree in 12 degree programs, to the doctorate degree in 70 degree programs, and to the professional degree in 3 degree programs. The academic divisions are the Colleges of Applied Studies; Arts & Sciences; Business; Communication & Information; Criminology & Criminal Justice; Education; Engineering; Fine Arts; Human Sciences; Law; Medicine; Motion Picture Arts; Music; Nursing; Social Sciences & Public Policy; and Social Work; plus the Graduate School, Dedman School of Hospitality, and the Jim Moran School of Entrepreneurship.

Approximately 84.3 percent of the students enrolled at FSU attend full time. Undergraduates comprise 78.3 percent and graduate students 18.8 percent of the total enrollment of 41,900 students in the Fall of 2017. The remaining 2.9 percent are considered unclassified. The average age of all students is 22.4; of undergraduates, 20.8; and of graduate students, 28.9.

The State University System operates under the supervision of the Board of Governors, State of Florida. Florida State University is governed by a Board of Trustees, which was established in July, 2001. The twelve governor-appointed members of the Board of Trustees are: Edward "Ed" Burr (Chair), Jorge Gonzalez, Jim Henderson, Maximo Alvarez, Kathryn Ballard, William "Billy" Buzzett, Emily Fleming "June" Duda, Mark Hillis, Craig Mateer, Bob Sasser, Brent Sembler, Todd Adams (Faculty Representative), and the thirteenth member of Florida State University's Board of Trustees is the current student body president, Stacey Pierre.

Research and Special Programs

Florida State University has built a reputation as a strong research center in both the sciences and the humanities. It is expected that more than \$200 million in external funds will be generated this year by the faculty and administration as supplements to state funds used for research. These external funds are in the form of contracts and grants from private foundations, industries, and government agencies, and are used to support research, improve research facilities, and provide stipends for graduate students.

Florida State is well known in the natural sciences for its basic research programs in biology, chemistry, meteorology, nuclear science, oceanography, physics, and psychology. Strong basic and applied research programs are also found in computer science, geology, mathematics, and statistics. As a nationally recognized center of excellence in graduate training in the visual and performing arts, the University offers professional training in music, theatre, and dance performance and theory.

FSU International Programs has over 50 years of experience in providing students with extraordinary study abroad experiences. Through our more than 60 academic programs, students can choose to study in over 20 locations throughout the world. Program opportunities include spring, summer and fall semesters at our four study centers, summer terms in additional locations, Spring Break programs, First Year Abroad for incoming freshmen, and international internships. The year-round study centers are located in Florence, Italy; London, England; Panama City, The Republic of Panama; and Valencia, Spain. Summer programs are currently being offered in locations including China, Costa Rica, Croatia, Czech Republic, France, Germany, Ireland, Peru, Russia, Switzerland, Tanzania and Thailand. FSU credits are earned for all courses and are transferable within the US university system, in accordance with each student's home university regulations.

FSU operates the Ringling Center for the Cultural Arts in Sarasota, which includes the John and Mable Ringling Museum of Art, the largest museum/university complex in the nation. Also on the property and operated by FSU is the Florida State University Center for the Performing Arts, which houses the Asolo Repertory Theatre.

Florida State University has both an Air Force and an Army Reserve Officers' Training Corps (ROTC) program. FSU students may apply for admission to the Navy ROTC Program offered through Florida Agricultural and Mechanical University in Tallahassee.

FSU is a founding member of the Florida LambdaRail, a consortium of universities created to facilitate advanced research, education, & economic development activities. The network consists of 1,540 miles of dark fiber/optical equipment, operating at 10 gigs/sec. & allowing up to 32 independent networks to exist. FSU has a supercomputing grid that enables researchers to use high capacity computing to support complex investigations.

University Libraries provide collections, resources and services to enhance the learning, teaching, research, and service activities of the Florida State University. The Libraries' collections includes nearly 3.75 million titles and the web site offers access to more than 400 databases and 200,000 electronic journals. Materials not available online or at the libraries may be requested through interlibrary loan or through the statewide UBorrow system, offering FSU faculty and students millions of books from 40 other state university and college libraries. The Library Express Delivery Service delivers books and articles to faculty, post-docs, graduate, teaching and research assistants on a daily basis. With almost 1.5 million visitors each year, Strozier Library, FSU's largest library, is open 134 hours each week, providing around-the-clock research assistance and other services like free academic tutoring and a robust range of academic support throughout the day and late into the night.

The FSU Libraries include 7 libraries on campus: the Robert Manning Strozier Library, Paul A. M. Dirac Science Library, Mildred and Claude Pepper Library, Warren Allen Music Library, College of Law Library, College of Medicine Medical Library, and the College of Engineering Library. Library materials and services are also available at the FSU Panama City Campus, as well as International Programs study centers in London, Florence, and Panama, and a collection of art and related materials at the John and Mable Ringling Museum of Art in Sarasota, Florida.

Among the special programs which have won national or international distinction in research are the Program in Nuclear Research, Institute for Molecular Biophysics, FSU Marine Laboratory, Center for Music Research, Learning Systems Institute, FSU Proton-Induced X-Ray Emission (PIXE) Laboratory, FSU Institute of Science and Public Affairs, the College of Motion Picture Arts.

In 1990, the National Science Foundation announced that FSU would be the home of the National High Magnetic Field Laboratory. A joint project with the University of Florida and Los Alamos National Laboratory, the lab became the nation's top center for research on magnets millions of times more powerful than the Earth's magnetic field. This facility is the first national lab to be located in Florida and went into operation in 1994. Research at the lab is conducted in such diverse fields as biology, materials science, medicine, physics, chemistry, engineering, and superconductivity.

Online Resource: Florida State University's website can be accessed at http://www.fsu.edu



Seal of Florida State University

The seal of Florida State University, which was designed by the combined talents of the Art and Classics Departments, has its origins in the first decade of the 20th century during the administration of President Albert A. Murphree. It was updated in the year 2000 to accurately reflect the year that Florida State University was created, 1851. In 2005, minor cosmetic updates were made.

The torches of the seal symbolize the fire given to man by the Greek god Prometheus. This fire enabled man to elevate himself above the animals and become human. The torches of the FSU seal symbolize the purpose of the University: the passing on of knowledge from generation to generation. The torch on the left is Vires: strength of all kinds, physical, moral and intellectual. The center torch is Artes: that which we acquire - knowledge which transcends skills, the appreciation of beauty. The torch on the right is Mores: customs, character and tradition. Through these three ideals the student is educated physically, mentally and morally.

Source: Florida State College for Women: Notes on the Formative Years, by William G. Dodd Online Resource: The history of the FSU seal and university identity guidelines can be viewed at: <u>http://unicomm.fsu.edu/brand/</u> Florida State University, one of the largest and oldest of the twelve institutions of higher learning in the State University System of Florida, had its beginnings as early as 1823 when the Territorial Legislature began to plan a higher education system. In 1825 the Federal Government reserved two townships for the purpose of maintaining institutions of higher education in the territory, and on March 3, 1845, the United States Congress, in an act supplemental to the act admitting Florida as a state in the Union, added two more townships. These townships were granted to the State for the use of two seminaries of learning, one to be located east and the other west of the Suwannee River. The Legislature of the State of Florida in a Legislative Act of January 24, 1851, provided for the establishment of the two institutions of learning, their first purpose to be "the instruction of persons, both male and female, in the art of teaching all the various branches that pertain to a good common school education; and next to give instruction in the mechanic arts, in husbandry, in agricultural chemistry, in the fundamental laws, and in what regards the rights and duties of citizens."

By 1854 the City of Tallahassee had established a school for boys called the Florida Institute with the hope that the State could be induced to take it over as one of the seminaries, and in the 1854 session of the Legislature of Florida the City of Tallahassee presented a memorial asking that the institution west of the Suwannee be located in that city. That effort was not successful, but in 1856 the Intendant (Mayor) of Tallahassee again offered the Institute's land and building to the Legislature. Francis Eppes, who spent his formative years on the estate of his grandfather President Thomas Jefferson at Monticello in Virginia and shared his views of the importance to a democracy of a liberally educated citizenry, was the Mayor of Tallahassee who made the offer. This time they chose to accept the offer and designated Tallahassee as the site of one of the state seminaries because of its railway connections, its "salubrious climate," and its "intelligent, refined, and moral community." The bill to locate the Seminary in Tallahassee passed both houses and was signed by the Governor on January 1, 1857. On February 7, 1857, the first meeting of the Board of Education of the State Seminary West of the Suwannee River was held, and the institution began offering postsecondary instruction to male students. Francis Eppes served as President of the Seminary's Board of Education for eight years and instilled in the institution the Jeffersonian ideals which characterize it today. The school first became coeducational the following year (1858) when it absorbed the Tallahassee Female Academy, begun in 1843 as the Misses Bates School. Thus the West Florida Seminary, founded in 1851, began operating in 1857, only twelve years after Florida achieved statehood. It was located on the hill where the Westcott Building now stands, which has been the site of an institution of higher education longer than any other site in Florida.

Classes were held at the West Florida Seminary from 1857 until 1863, when the state legislature changed the name to The Florida Military and Collegiate Institute to reflect the addition of a military section which trained cadets. During the Civil War, cadets from the school, ranging in age from twelve to eighteen, fought in the Battle of Natural Bridge and helped make Tallahassee the only Confederate capitol east of the Mississippi not captured during the war. As a result of the brave action of the West Florida cadets in this battle, the Florida State University Army ROTC cadet corps today is one of only three in the nation authorized to display a battle streamer with its flag, which bears the words NATURAL BRIDGE 1865. After the end of the war in 1865, however, Union troops under General McCook descended upon Tallahassee and occupied the city (including campus buildings), remaining for more than a month.

Following the war, the institution entered a period of growth and development. In 1884 the first diplomas, Licentiates of Instruction, were awarded, and by 1891 the Institute had begun to focus clearly on what we would today call post-secondary education; seven Bachelor of Arts degrees were awarded that year. By 1897, the institution had evolved into the first liberal arts college in the state, and in 1901 it became Florida State College, a four-year institution organized in four departments: the College, the School for Teachers, the School of Music, and the College Academy. Florida State College was empowered to award the degree of Master of Arts, and the first master's degree was offered in 1902. That year, the student body numbered 252 men and women, and degrees were available in classical, literary and scientific studies. In 1903, the first university library was begun. The following quote from the 1903 Florida State College Catalogue adds an interesting footnote to this period:

"In 1883 the institution, now long officially known as the West Florida Seminary, was organized by the Board of Education as The Literary College of the University of Florida. Owing to lack of means for the support of this more ambitious project, and also owing to the fact that soon thereafter schools for technical training were established, this association soon dissolved. It remains to be remarked, however, that the legislative act passed in 1885, bestowing upon the institution the title of the University of Florida, has never been repealed. The more pretentious name is not assumed by the college owing to the fact that it does not wish to misrepresent its resources and purposes."

In a 1905 reorganization of Florida's educational system by the Legislature, six state institutions of higher learning were consolidated into two when the University of Florida in Gainesville was established and designated a men's school and the Florida State College became a women's school called the Florida Female College. The male student body moved from Tallahassee to Gainesville, taking with it the fraternity system and the College football team, which had been state champions in 1902, 1903, and 1905. In 1909 the name of the college was changed to Florida State College for Women, an institution which grew to become the third largest women's college in the nation during the 1930's. The College became fully accredited in 1915, and a chapter of the National Honor Society of Phi Kappa Phi was installed in 1925, the year after the College was placed on the list of standard colleges and universities approved by the Association of American Universities and became a member of the Association of

American Colleges. In 1935 the first chapter of Phi Beta Kappa in the state, Alpha Chapter of Florida, was installed at the College, a mark of its status as a true liberal arts college

The year 1947 saw many changes. Demand by returning World War II veterans had brought men back to the campus in 1946 with the establishment of the Tallahassee Branch of the University of Florida, and on May 15, 1947, the Governor signed an act of the Legislature returning Florida State College for Women to coeducational status and naming it Florida State University. A permanent president's residence was acquired. The student body, numbering 4,056, chose a new alma mater and selected the Seminole as their mascot. The Flying High Circus was born, and football was started again when the first home game since 1905 was played in October. Three years later Campbell Stadium was built. The first Student Union was established and housed in the "O Club" on West Campus, a former Army Air Base which housed mainly male students and provided some classroom space three miles west of the main campus.

The 1950's brought further development and expansion to the University. To the colleges and schools which had existed since the Florida State College days (Arts and Sciences, Education, Home Economics, and Music) were added Library Science, Social Welfare (later split into Social Work and Criminology), Business, Journalism (discontinued in 1959), and Nursing. A student in the Department of Chemistry was awarded the University's first Ph.D. in 1952. A new building was completed for the Developmental Research School, which in 1905 had evolved from the High School and the College Academy of earlier days as the Observation and Practice School, created to provide on-site opportunities for experience and research to students in Education. Tully Gymnasium, Strozier Library, and the Business Building were completed to enhance the education of the ever-increasing student population.

In the 1960's the University acquired the Shaw Poetry Collection, established the institutes of Molecular Biophysics and Space Biosciences, and constructed nine new buildings, including the Oglesby Union and the Fine Arts Building. During this period, the Panama Canal Branch was opened, and the Program in Medical Sciences was established. The first black student enrolled in 1962, and the first black Ph.D. candidates graduated in 1970. Programs in African American Studies and Women's Studies were established. Continuing the liberal arts tradition begun in the 1890's, the Liberal Studies Program required of all undergraduates was expanded and strengthened.

Before 1887 the institution's chief executive officer had the title Principal, but this was changed to President with the appointment of George Edgar in 1887. He was followed by Alvin Lewis in 1892, and Dr. A. A. Murphree in 1897. Dr. Murphree, who came to the Seminary in 1896, became president of Florida Female College in 1905. When he left to become president of the University of Florida in 1909, Dr. Edward Conradi became president of Florida State College for Women. In 1941, Dr. Doak S. Campbell became president. When Dr. Campbell retired as president of Florida State University on June 30, 1957, Dr. Albert B. Martin served as acting president until September 1, 1957, when Dr. Robert Strozier became president. At Dr. Strozier's death in April of 1960, Dr. Milton W. Carothers became acting president to serve until Dr. Gordon Blackwell took over the duties of president on September 16, 1960.

On February 1, 1965, Dr. John E. Champion became acting president replacing Dr. Gordon Blackwell, who resigned. Dr. Champion was named president on June 22, 1965; he resigned February 17, 1969, and Dr. J. Stanley Marshall was appointed acting president on the same date. On June 6, 1969, the Board of Regents named Dr. Marshall President; he resigned August 31, 1976. Dr. Bernard Francis Sliger became Interim President upon Dr. Marshall's resignation, and on February 7, 1977, the Board of Regents named Dr. Sliger President. At the Fall Meeting of the General Faculty on September 18, 1990, the Dean of the Faculties read a statement on Dr. Sliger's behalf announcing his resignation as president effective August 1, 1991. On March 11, 1991, Dr. Dale W. Lick was designated to succeed Dr. Sliger as president on August 1, 1991. After Dr. Lick's resignation on August 31, 1993, Dr. Sliger was again named Interim President. On November 29, 1993, H. Talbot "Sandy" D'Alemberte was designated president effective January 3, 1994. He was succeeded by Dr. Thomas K. Wetherell on January 6, 2003. Eric J. Barron took the position of 14th president on February 1, 2010. Following Barron's resignation, the Florida State University Board of Trustees named Dr. Garnett S. Stokes as Interim President effective April 2, 2014. John Thrasher became FSU's 15th president on November 6, 2014.

In each succeeding decade, Florida State University has added to its academic organization and presently is comprised of eighteen independent schools/colleges, plus The Graduate School. It has expanded from the original few acres and buildings to 384 buildings on 1,632.5 acres, including the downtown Tallahassee main campus of 485 acres, a farm which for many decades supplied the Florida State College for Women with food, the Seminole Reservation--a recreational facility, the Coastal and Marine Laboratory on the Gulf Coast, the FAMU/FSU College of Engineering facility, the National High Magnetic Field Laboratory and Division of Research at Innovation Park, and the branch campus in Panama City, Florida. One hundred and sixty-six years after its founding, Florida State University started the 2017-2018 academic year with a student population of 41,900 and recognition as a major graduate research institution with an established international reputation.

Source: Office of the Dean of the Faculties

Online Resource: The history of Florida State University can be accessed online at <u>http://www.ir.fsu.edu/FSU_History.html</u>

The Commission on Colleges of the Southern Association of Colleges and Schools serves as the accreditor for Florida State University. The University received its first accreditation in 1915. Discipline-specific accrediting agencies and governing bodies grant accreditation to some departments and programs.

departments and programs.	Degree	
College/School/Program	Level	Accrediting Agency
Florida State University	All	Southern Association of Colleges and Schools, Commission on Colleges (SACSCOC)
College of Applied Studies		
Nurse Anesthesia	М	Council on Accreditation of Nurse Anesthesia Educational Programs (COA)
College of Arts & Sciences		
Chemistry	В	American Chemical Society (ACS)
Computer Science	В	Computing Accreditation Commission of ABET
Psychology	M,D	The Clinical Psychology doctoral program is accredited by the American Psychological Association (APA); The Master's Program in Psychology with a Specialty in Applied Behavior Analysis is accredited by the Association for Behavior Analysis International.
College of Business	B,M,D	The College of Business is Accredited by AACSB International, the
Business Administration	B,M,D	Association to Advance Collegiate Schools of Business, for all its
Business Analytics	М	business programs.
Management	B,M	
Finance	В,М В М	
Marketing Risk Management/Insurance	В,М В,М	
Real Estate	В	
Management Information Systems	B,M	Accounting is accredited separately by AACSB from the general college
Accounting	В,М	college accreditation
College of Communication and Information		
Communication Disorders	Μ	Council on Academic Accreditation in Audiology and Speech/
		Language Pathology (CAA)
Information	М	American Library Association (ALA)
College of Education		
Combined Program in Counseling	_	
Psychology & School Psychology	D	American Psychological Association (APA)
Career Counseling & Mental Health Counseling	S	Council for Accreditation of Counseling & Related Educational
School Psychology	S	Programs (CACREP) National Association of School Psychologists (NASP)
	Ũ	
College of Engineering	р	
Civil Engineering	B	These bachelor's degree programs at the College of Engineering are
Electrical Engineering Machanical Engineering	B B	accredited by the Engineering Accreditation Commission of ABET, Inc., <u>http://www.abet.org</u>
Mechanical Engineering Industrial Engineering	В	nic., <u>http://www.abet.org</u>
Computer Engineering	B	
Chemical Engineering	B	
College of Fine Arts		
Dance	B,M	National Association of Schools of Dance (NASD)
Interior Architecture and Design	B,M	The bachelor's program is accredited by both Council for Interior Design Accreditation (CIDA) and National Association of Schools of Art & Design (NASAD). The master's program is accredited by National Association of Schools of Art & Design (NASAD).
Studio Art	B,M	National Association of Schools of Art & Design (NASAD)
Art Education	B,M,D	National Association of Schools of Art & Design (NASAD), and American Art Therapy Association (AATA)

Accreditations

College/School/Program	Degree <u>Level</u>	Accrediting Agency
College of Fine Arts, continued Art History Theatre	B,M,D B,M,D	National Association of Schools of Art & Design (NASAD) National Association of Schools of Theatre (NAST)
College of Human Sciences Dietetics Athletic Training/Sports Medicine Marriage & Family Therapy	B,M B D	Accreditation Council for Education in Nutrition & Dietetics (ACEND) Commission on Accreditation of Athletic Training Education (CAATE)* Commission on Accreditation for Marriage & Family Therapy Education (COAMFTE)
College of Law	Р	American Bar Association (ABA)
College of Medicine	Р	Liaison Committee on Medical Education (LCME) of the Association of American Medical Colleges (AAMC), and the American Medical Association (AMA)
Residency Programs Physician Assistant	Residency M	Accreditation Council for Graduate Medical Education (ACGME) Accreditation Review Commission on Education for the Physician Assistant (ARC-PA) (preliminary)
College of Music		Assistant (Arte-1 A) (premimilary)
Music Music Therapy	B,M,D B,M	National Association of Schools of Music American Music Therapy Association (AMTA) & National Association of Schools of Music (NASM)
Music Education	B,M,D	National Association of Schools of Music (NASM)
College of Nursing	B,M,D	Commission on Collegiate Nursing Education (CCNE)
College of Social Sciences & Public Policy Public Administration	М	Network of Schools of Public Policy, Affairs, and Administration (NASPAA)
Urban & Regional Planning Public Health	M M	Planning Accreditation Board (PAB) Council on Education for Public Health (CEPH)
College of Social Work	В,М	Council on Social Work Education (CSWE)
KEY: B = Accredited Bachelor's program S = Accredited Specialist program		redited Master's program D = Accredited Doctoral program redited Professional program

*CAATE is transitioning to accrediting only master's programs. The Athletic Training Program will continue as an undergraduate program and, therefore, will not be eligible for CAATE accreditation. The university will teach out the students who entered under CAATE accreditation. The accreditation will expire when the current cycle ends on August 1, 2019.

Source: Office of the Provost

Florida State University is comprised of sixteen active colleges, plus The Graduate School, Dedman School of Hospitality, and the Jim Moran School of Entrepreneurship

School/College	Founded	Current Dean/Director	Fall 2017 Students	Fall 2017 Employees	Changes
College of Arts and Sciences	1905	Sam Huckaba	10,496	933	8
College of Education	1905	Marcy Driscoll (retiring 2018)	1,831	330	
College of Human Sciences	1918	Michael Delp	2,488	63	
College of Music	1921	Patricia Flowers	1,019	132	
College of Information	1947				2009***
The Graduate School	1947	Mark Riley	19	32	
College of Social Work	1949	James Clark	763	74	
College of Business	1950	Michael Hartline	6,346	154	
College of Nursing	1950	Patricia Flowers	781	51	
School of Public Administration	1949				1959+
School of Journalism	1950				1959*
School of Engineering Science	1963				1972*
College of Law	1966	Erin O'Hara O'Connor	605	106	
College of Criminology & Criminal Justice	1973	Thomas Blomberg	1,918	29	
College of Social Sciences & Public Policy	1973	Timothy Chapin	4,884	221	
College of Communication	1973				2009***
School of Theatre	1973				2005**
College of Fine Arts	1973	Scott Shamp (Interim)	1,283	165	2014****
FAMU/FSU College of Engineering	1981	Murray Gibson	2,182	133	
College of Motion Picture Arts	1988	Ronald Braddock	169	38	
College of Medicine	2001	John Fogarty	1,330	460	
College of Communication & Information	2009	Lawrence Dennis	2,242	137	
College of Applied Studies	2010	Randall Hanna	305	115	
Jim Moran School of Entrepreneurship	2017	Susan Fiorito	107	14	
Dedman School of Hospitality	2017	Don Farr	409	16	

* Discontinued in the year noted.

** Absorbed by the College of Fine Arts (formerly College of Visual Arts, Theatre and Dance) in the year noted.

*** Merged to form the new College of Communication and Information in the year noted.

**** Changed name from the College of Visual Arts, Theatre and Dance to the College of Fine Arts in the year noted.

+ The School of Public Administration discontinued as a stand-alone School in 1959, but is currently housed in the College of Social Sciences and Public Policy.

Other Academic Divisions of the University

School/College Undergraduate Studies	Founded 1888*	Current Dean/Director Karen Laughlin	Fall 2017 Students 32,812	Changes
Graduate Studies	1905	Mark Riley	7,863	
Panama City (FL) Campus	1967	Randall Hanna	940	1982**
Republic of Panama Campus	1957	Carlos Langoni	416	

* Bachelor of Arts & Bachelor of Letters curricula announced in the year noted.

** Administration of the Panama City Campus was transferred to Florida State University in the year noted.

Source: Office of Institutional Research

Florida State University's Board of Trustees

Edward Burr (Chair), of Jacksonville, is president and chief executive officer of GreenPointe Holdings, LLC, a diversified holding company he founded in 2008. After graduating from FSU College of Business with a B.S. in Accounting in 1979, he began his career with Coopers & Lybrand LLP. He founded the LandMar Group LLC in 1987 and led the company's creation of master-planned, award-winning communities in Florida and coastal Georgia. Mr. Burr also co-founded Hampton Golf & Lifestyles Management. He has served on Board of Trustees of the FSU Foundation, the board of the Seminole Boosters and the Executive Board of the FSU Center for Real Estate Education and Research in the College of Business.

Jim Henderson, of Longwood, is Chairman, CEO, and Founder of AssuredPartners, a national insurance brokerage firm. Prior to establishing AssuredPartners in March of 2011, Jim Henderson brought his insurance expertise to Brown & Brown when he joined the company as its CFO in 1985. Jim served in a variety of roles including President and Chief Operating Officer as well as Vice Chairman. Jim is a graduate of Florida State University with a BSBA in Accounting and Economics. Jim and his wife, Carole, have three children and eight grandchildren that all reside in Florida.

Todd Adams, of Tallahassee, is a professor of physics and serves as the President of the Faculty Senate at Florida State University. He joined the FSU faculty in 2001. Todd's research is in the field of particle physics. He currently works on the CMS experiment at CERN, the European particle physics laboratory. He uses data collected from proton-proton collisions to search for evidence of new physics. Todd has guided the research of numerous undergraduate and graduate students (including four Ph.D.'s awarded). He is co-author of more than 1000 peer-reviewed publications as a member of collaborations at Brookhaven National Lab, Fermi National Accelerator Lab (Fermilab), and CERN. In 2009-2010, Todd served as Chair of the Fermilab Users Executive Committee, representing the 2000 users of the laboratory. Todd is a graduate of Hope College (B.S. 1991) and the University of Notre Dame (M.S. 1994, Ph.D. 1997).

Maximo Alvarez, born in Havana, Cuba, received his bachelor's degree from Florida State University in 1969 and his Master's degree in 1970. Maximo founded Sunshine Gasoline Distributors, Inc, and grew the company from four gas stations to over 300 locations and supplier to another 250 branded retail facilities. Because of his humble beginnings, Maximo has always believed in helping the community as well as the industry in which he has spent most of his career. Maximo has been involved in the Florida Petroleum Marketers Association and was elected Chairman of the Board in 2000 and inducted into its Hall of Fame in 2005. Maximo has been married to his wife, Esther, for over forty years, and they have three children.

Kathryn Ballard, of Tallahassee, has a long history of charitable and community work, including service on the Board of Directors of the Florida Special Olympics, the Florida State University College of Human Sciences Board and the Board of Trustees of the Maclay School of Tallahassee. She also served as Chairman of Maclay School Capital Campaign. Mrs. Ballard has been honored for Outstanding Achievement by the Florida Trust for Historic Preservation and the Tallahassee/Leon County Historic Preservation for her efforts to restore Tallahassee's historic Lively House. Mrs. Ballard graduated from Florida State University in 1987 with a Bachelor of Science degree from the College of Human Sciences.

William Buzzett, of Grayton Beach, has almost 30 years of experience in engineering, law, and development. After graduating from law school from Florida State University, Buzzett worked in private practice, for the Florida Legislature, as an Assistant General Counsel to Governor Bob Martinez, and as the Executive Director to the 1997-1998 Constitution Revision Commission. From 2001-2009, he worked for The St. Joe Company, and in 2011, Buzzett served as the Secretary of Florida's Department of Community Affairs. He is currently a partner with the law firm of Harrison, Rivard, Duncan & Buzzett, located in Panama City.

Emily Fleming Duda, of Oviedo, is an active member of the FSU Booster Club board, serving five years on the board's executive committee. She was awarded the Godfrey Smith Award for Outstanding Service to the board in 2000. Ms. Duda also served on the board of directors of the Florida Leadership Program for Agriculture and Natural Resources, which is administered through the University of Florida Institute for Food and Agricultural Sciences.

Mark Hillis, of Winter Park, earned a bachelor's degree from the FSU College of Business in 1964 and a J.D. from the Woodrow Wilson College of Law. He served for 33 years as first vice president for SunTrust Bank in Atlanta. He is a retired major from the U.S. Marine Corps. Mr. Hillis has served on the FSU College of Business Board of Governors since 1989. Since 2003, he has served on the College of Business Real Estate Executive Advisory Board. A lifetime member, he served on the Alumni Association Board of Directors from 1993 to 2002. From 1995 to 2008 he was a member of the FSU Foundation Board of Trustees.

Craig Mateer, of Orlando, is the CEO and Founder of Orlando based Bags Inc. Mateer graduated from Florida State University with a bachelor's degree in 1988 after attending the university on a basketball scholarship. Shortly after graduation, Mateer founded his first valet parking company which he has transformed into Bags Inc., a company that operates in more than 250 cities worldwide. Mateer is an active philanthropic supporter of the disadvantaged, multiple health initiatives, and has served on numerous community boards. Craig's supports FSU as a member of the prestigious Micco Club, the FSU Varsity Club, and a Seminole Boosters Platinum Chief. Mr. Mateer resides in Orlando, Florida, and has four children.

Bob Sasser, of Norfolk, Virginia, is the Chief Executive Officer of Dollar Tree Stores, the nation's largest discount variety store. Bob is a graduate of Florida State University with a Bachelor of Science degree in Marketing. He was inducted into the College of Business Hall of Fame in 2009 and returns to FSU when possible to share his experience and ideas with students and faculty. Bob serves on the FSU Board of Trustees and the Foundation Board of Trustees. He is a lifetime member of the FSU Alumni association, a member of Seminole Boosters, a Double Golden Chief and a member of the FSU Presidents Club.

Brent W. Sembler, of St. Petersburg, is vice chairman of The Sembler Company. Mr. Sembler serves on the boards of the Republican Jewish Coalition, Gulf Coast Community Care and All Children's Hospital. He is a past member of Shorecrest Preparatory School's Board of Trustees. He and his wife, Debbie, established a philanthropic fund that benefits numerous Bay Area charities. Mr. Sembler earned a B.S. degree from Florida State University in 1980. He and his wife have a daughter and two sons, one of whom currently attends Florida State University.

Stacey Pierre, of Miramar, FL, Florida State University's student body president, is the 13th member of the Board of Trustees.

Online Resource: The Florida State University Board of Trustee's website can be accessed online at <u>http://trustees.fsu.edu/</u>

State Board of Education

The mission of the Board of Education is to increase the proficiency of all students within one seamless, efficient system, by providing them with the opportunity to expand their knowledge and skills through learning opportunities and research valued by students, parents, and communities, and to maintain an accountability system that measures student progress toward the following goals: highest student achievement, seamless articulation and maximum access, skilled workforce and economic development, and quality efficient services. The eight-member Board, which consists of seven appointed members, plus the automatic inclusion of the Commissioner of Education, are:

Marva Johnson (Chair)	Winter Garden
Andy Tuck (Vice Chair)	Sebring
Pam Stewart (Commissioner of Education)	Tallahassee
Gary Chartrand	Ponte Vedra Beach
Ben Gibson	Tallahassee
Tom Grady	Naples
Michael Olenick	Palm City
Joe York	Ponte Vedra Beach

Online Resource: the website for the Florida Department of Education can be accessed online at: <u>http://www.fldoe.org/</u>

Florida Board of Governors

The Board of Governors is comprised of seventeen members, fourteen of whom are appointed by the Florida Governor and confirmed by the Florida Senate for a term of seven years. The remaining members include the Chair of the Advisory Council of Faculty Senates, the Commissioner of Education, and the Chair of the Florida Student Association. The Board oversees the operation and management of the Florida public university system's twelve institutions.

The Board of Governors are:

Ned C. Lautenbach (Chair) Sydney Kitson (Vice Chair) Pam Stewart (Commissioner of Education) Gary Tyson (Chair of the Advisory Council of Faculty Senates of Florida) Jalisa White (Student Representative) Zachariah P. Zachariah Jay S. Patel Patricia Frost H. Wayne Huizenga, Jr. Darlene L. Jordan Alan M. Levine Wendy S. Link Edward A. Morton Norman D. Tripp Fernando J. Valverde Shawn Felton Frederic V. Salerno	Naples West Palm Beach Tallahassee Florida Gulf Coast University Fort Lauderdale Pensacola Miami Beach West Palm Beach Palm Beach Naples West Palm Beach Naples Fort Lauderdale Miami Fort Myers Hobe Sound
e e e e e e e e e e e e e e e e e e e	Fort Myers
Frederic V. Salerno	Hobe Sound
Tim Cerio	Tallahassee

Online Resource: the website for the Florida Board of Governors can be accessed online at: <u>http://www.flbog.org/</u>

Chancellor of Florida's Colleges and Universities

Marshall Criser III

Marshall Criser III is chancellor of the State University System of Florida. He is the former president of AT&T Florida and a longtime education leader in the state. He took office as chancellor in January of 2014. Criser is in his fifth year as the Florida House Speaker's appointee to the Higher Education Coordinating Council, a role he began as a representative of the business community and continues as chancellor. He is a member of the Scripps Research Institute Board of Trustees in California and the Florida Council of 100, where he is a former chair.

Online Resource: Read more about Marshall Criser III online at: <u>http://www.flbog.edu/board/office/chancellor/bio.php</u>

2	
George Edgar	1887 - 1892
Alvin Lewis	1892 - 1897
Albert A. Murphree	1897 - 1909
Edward Conradi	1909 – 1941
Doak S. Campbell	1941 – 1957
Albert B. Martin (Acting President)	1957
Rober M. Strozier	1957 – 1960
Milton W. Carothers (Acting President)	1960
Gordon W. Blackwell	1960 - 1965
John E. Champion (Acting President)	1965
John E. Champion	1965 – 1969
Stanley Marshall (Acting President)	1969
Stanley Marshall	1969 – 1976
Bernard F. Sliger (Interim President)	1976 – 1977
Bernard F. Sliger	1977 – 1991
Dale W. Lick	1991 – 1993
Bernard F. Sliger (Interim President)	1993
Talbot "Sandy" D'Alemberte	1994 - 2002
T.K. Wetherell	2003 - 2010
Eric J. Barron	2010 - 2014
Garnett S. Stokes (Interim President)	2014
John Thrasher	2014 -

Presidents of the University Since 1887*

*Prior to 1887, the school's executive officer was called the principal.

Source: Office of the President Online Resource: The Office of the President's website can be accessed online at <u>http://president.fsu.edu/</u>

President John Thrasher

John Thrasher, a Florida State University alumnus and former state legislator, is the university's 15th president. His term began on November 6, 2014, and he assumed office on November 10, 2014.

Thrasher earned a bachelor's degree in business from Florida State in 1965. He subsequently joined the U.S. Army where he received the Army Commendation Medal in Germany and was awarded two Bronze stars for his service in Vietnam. He was honorably discharged as a captain in 1970. Thrasher then returned to his alma mater to earn a law degree with honors in 1972.

From 2001 to 2005, Thrasher was the first chair of Florida State University's Board of Trustees. Born in Columbia, S.C., Thrasher grew up in Jacksonville after moving to Florida in 1949. He and his wife, Jean, have 3 children and 8 grandchildren.

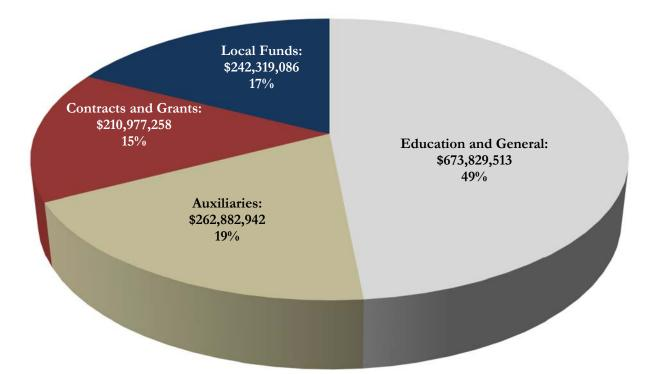
Senior Administration Team of Florida State University

Provost & Executive Vice President for Academic Affairs	Sally McRorie		
Vice President for Faculty Development and Advancement	Janet Kistner		
Vice President - Finance and Administration	Kyle Clark		
Vice President for Research	Gary K. Ostrander		
Vice President for Student Affairs	Amy Hecht		
Vice President for University Advancement	Thomas W. Jennings		
Associate Vice President for University Relations	Kathleen Daly		
Assistant Vice President for University Communications	Browning Brooks		
Chief of Staff	David Coburn		
General Counsel	Carolyn Egan		
Chief Legislative Affairs Office	Kathy Mears		
Others Reporting Directly to the President			

Director, Student Veterans Center
Deputy Chief of Staff
Athletics Director

Billy Francis Elizabeth E. Hirst Stan Wilcox

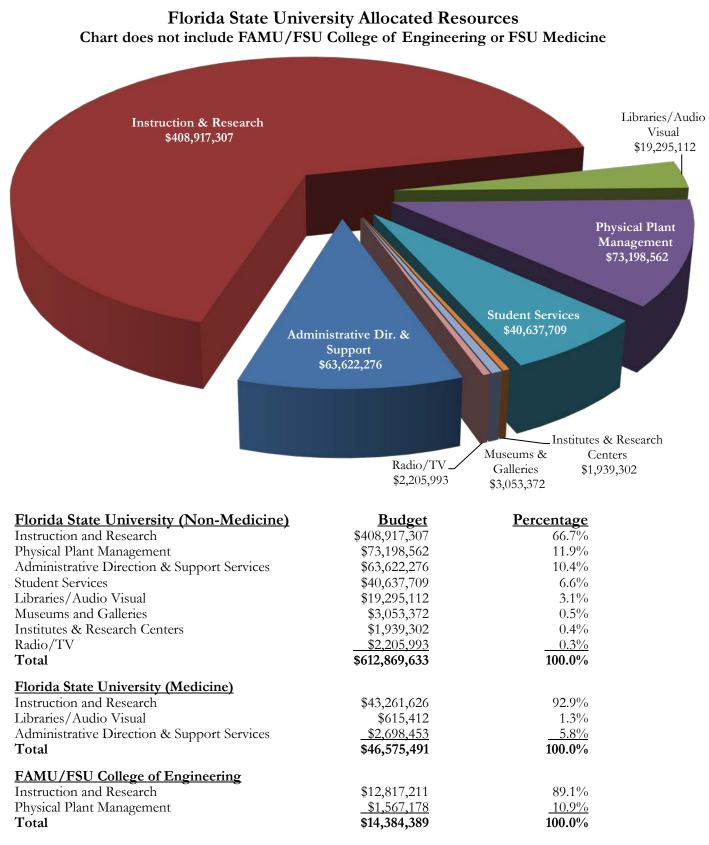
Online Resource: A directory for the senior administration team of Florida State is available online at <u>http://president.fsu.edu/staff/</u>



	Budget	% of Total
Education and General		
Non-Medicine	\$612,869,633	
Medicine	\$46,575,491	
FAMU/FSU Engineering	\$14,384,389	
Education and General Total	\$673,829,513	48.5%
Auxiliary Enterprises		
Auxiliary Operations	\$237,106,474	
Debt Services	\$23,175,000	
Auxiliary Enterprises Total	\$260,281,474	18.7%
Auxiliary (Florida Medical Practice Plan)	\$2,601,468	0.2%
Contracts and Grants		
Sponsored Research	\$195,817,971	
Developmental Research School	\$15,159,287	
Contracts and Grants Total	\$210,977,258	15.2%
Local Funds		
Student Activities	\$14,037,103	
Student Financial Aid	\$139,949,269	
Intercollegiate Athletics	\$82,028,144	
Vending	\$582,884	
Technology Fee	\$5,721,686	
Local Funds Total	\$242,319,086	17.4%
Total	\$1,390,008,799	100.0%

Source: FSU 2017-18 Operating Budget Online Resource: The Budget Office's website can be accessed online at <u>http://www.budget.fsu.edu/</u>

Education and General Allocated Resources by Program Component 2017-18



Source: Florida State University 2017-18 Beginning Operating Budget

Online Resource: The Budget Office's website can be accessed online at <u>http://www.budget.fsu.edu/</u>

Source of Awards

<u>Source</u> Federal Government	<u>2014-15</u> \$149,605,167	<u>2015-16</u> \$142,483,638	<u>2016-17</u> \$162,482,210
Percent of all Awards	74.5%	75.0%	77.2%
Corporation for National & Community Services	\$30,245	\$16,500	\$167,500
Environmental Protection Agency	\$233,724	\$316,742	\$50,673
Health & Human Services	\$31,684,820	\$22,097,850	\$33,104,304
National Aeronautics & Space Administration	\$2,862,420	\$3,158,092	\$3,331,053
National Foundation on the Arts & Humanities	\$27,400	\$130,350	\$553,300
National Science Foundation	\$53,459,149	\$58,440,916	\$60,627,300
Peace Corps	\$12,065	\$36,497	\$ 0
U.S. Department of Agriculture	\$384,147	\$582,087	\$1,168,771
U.S. Department of Commerce	\$2,377,644	\$1,517,192	\$2,643,717
U.S. Department of Defense	\$11,363,978	\$20,914,623	\$17,529,673
U.S. Department of Education	\$29,168,066	\$23,809,428	\$27,134,993
U.S. Department of Energy	\$7,733,194	\$5,830,865	\$9,074,807
U.S. Department of Homeland Security	\$265,324	\$22,564	\$135,122
U.S. Department of Interior	\$578,207	\$366,542	\$322,572
U.S. Department of Justice	\$1,114,610	\$851,727	\$1,449,670
U.S. Department of Labor	\$15,000	\$0	\$0
U.S. Department of State	\$3,085,843	\$1,045,586	\$2,294,288
U.S. Department of Transportation	\$5,209,331	\$3,199,502	\$2,747,083
U.S. Department of the Treasury	\$0	\$146,576	147,384
State/Local Government Percent of all Awards	\$24,027,821 <i>12.0%</i>	\$20,985,085 <i>11.0%</i>	\$21,444,455 <i>10.2%</i>
Private and Other Sources Percent of all Awards	\$27,195,471 <i>13.5%</i>	\$26,605,937 <i>14.0%</i>	\$26,449,960 <i>12.6%</i>
TOTAL Awards	\$200,828,459	\$190,074,661	\$210,376,625

General Information on Research Activities

	2014-15	2015-16	2016-17
Proposals Submitted to Prospective Funding Agencies	1,263	1,301	1,357
New Contract or Grant Awards Received	543	571	578
Extensions or Renewals, Continuations, Supplements of Existing Projects	738	683	762
Projects Active During the Fiscal Year	2,733	2,696	3,173
Applications for Copyrights Submitted	6	4	7
Copyrights Granted	0	3	13
Applications for U.S. Patents Submitted*	104	96	91
U.S. Patents Granted	27	30	51

* These numbers indicate U.S. patents only. There have been additional foreign patents applied for and granted.

Source: Annual Report on Contracts and Grants

Online Resource: The Division of Sponsored Research's website can be accessed online at <u>http://www.research.fsu.edu/contractsgrants/</u>.

	TX CETERANS CENTRANS CEN	.e & Administration
	THE UNDEST unsel UNDEST meet Computation Computation Computation	Chart last updated 5/17/2018 1 Directly reports to Vice President of Student Affairs; Indirectly reports to Provost & Executive Vice President 1 Directly reports to Vice President of Student Affairs; Indirectly reports to Sando Vice President of Finance & Administration 1 Directly reports to Dean of UR Breacutive Vice President Affairs; Indirectly reports to Associate Vice President Affairs • Directly reports to Dean of Panama City Campus • Of Campus Sites
	CoFFICE OF THE GENERAL COUNEL General Connect Carolyn Egn Carolyn Egn	sst & Executive Vice F ecity reports to Senic late Vice President St
	OFFICEOF Generations Chickwaltofficer Chickwa	rectly reports to Prov ceatemic Affairs; indi
	Assor vice President katheen bay Bouwing Brook Communications Bouwing Brook Chinear Rathemas Michael Blachy	2018 2018 Af Student Affairs, indi active Vice President A raduate Studies, indir raduate Studies, indir a City Campus
	WIFEROLLEGATE ATHETES	Chart last updated 5/17/2018 eports to Vice President of Stu reports to Provis & Executive ports to bean of Panama City us Sites
\sim	DIVERSION OF DIVERSION OF UNIVERSITY Vce President of F3U Foundation Foundation Associatio	C1 # Directly rep # Elicectly rep 1 Elicectly rep 0 Directly rep 0 Directly rep 0 Directly rep 0 Directly rep
BOARD OF TRUSTEES UNIVERSITY PRESIDENT	MUSION OF Main Construction MUSION OF Main Construct and main MUSION OF Musion M	MATONAL HOH NATONAL HOH Director Br Director Andeson Gregory Boebinger
	DNISON OF FRANKE & ADMINISON OF FRANKE & ADMINISON OF FRANKE & ADMINISON OF FRANKE & ADMINISON OF FRANKE & ADMINISON OF FRANKE F	TERNOLOGY SENTCES # Assoc Vice President Michael Barrett
	PUNSION OF TOURISMOF TOURENT AFAIRS STUDENT AFAIRS Association As	
	Technology wents went	
	DEPART DEPART THE GRADUATE SCHOOL DEAR ANAK RILWy SCHOOL DEAR ANAK RILWy DEPCLOPHICHT DIPCLOPHICHT DIPC	
	SS	
۶		
THE FLORIDA STATE UNIVERSITY University Organizational Chart Overview	COLIFICES/SCHOOLS OFF ARTS SCIENCES OFF ARTS SCIENCES Dest ESTIDIES Dest ESTIDIES Dest Dest Dest Dest Dest MATS SCIENCES Dest Dest Dest MATS SCIENCES Dest Dest Dest MATS DESTIDIES Dest Dest	Exerute of the control of a control of a control of a control of the control of t

Brief History of the State of Florida and the City of Tallahassee

Thousands of years of Native American culture preceded the European discovery of the Florida peninsula. An estimated 100,000 Native Americans were living here at the time of its discovery by Juan Ponce de Leon in early 1513. As Ponce de Leon's arrival coincided with the Spring Pascua Florida festivities in Spain, he named the new land "Florida," which meant "filled with flowers." La Florida was also explored by another Spanish adventurer – Hernando de Soto. It is believed that de Soto and his army of over 600 men spent the winter of 1539-40 in an abandoned Apalachee Indian village located in what is now the city of Tallahassee.

Prior to 1821; Florida had consisted of two Spanish colonies that were ceded to Great Britain in the settlement of the Seven Years' War (1756-1763). In 1821 President James Monroe appointed Andrew Jackson as territorial governor. One of the new governor's first acts was to organize the territory into two counties, Escambia and St. Johns, with the Suwannee River serving as the dividing line. (In 1822, two more counties were added – Duval in the east and Jackson in the west). The legislative council met at Pensacola, the capital of West Florida, in 1822, and at St. Augustine, the capital of East Florida, in 1823. As these two chief settlements of the territory were separated by 400 miles of wilderness, it was desirable to select a central site as a capital. Two commissioners appointed by Governor William Pope Duval selected the then uninhabited area known as Tallahassee as the site for the permanent capital and the governor proclaimed it the capital on March 4, 1824. The territorial council met there for the first time in November of that year. Tallahassee had been the site of Indian settlements prior to and during the Colonial Era. Its name is a Creek Indian phrase generally believed to mean "old town" or "old fields." Florida was admitted to the union as the 27th state on March 3, 1845.

Population Statistics

According to the latest US Census estimates, Florida ranks 3rd population in the United States of America, Leon county ranks 22nd in population in the state of Florida and Tallahassee is the 7th largest city in the state.

	Tallahassee	Leon County	Florida	United States
Population 2017 (estimated US Census)	191,049	290,292	20,984,400	325,719,178
Population 2010 (actual US Census)	181,376	275,487	18,801310	308,745,538
Male	85,358	131,134	9,189,355	151,781,326
Female	96,018	144,353	9,611,955	156,964,212
Median Age	26.1	29.6	40.7	37.2
White	104,171	173,480	14,109,162	223,553,265
African American	63,475	83,520	2,999,862	28,929,319
Asian	6,653	8,053	454,821	14,674,252
American Indian/Alaskan Native	443	775	71,458	2,932,248
Native Hawaiian/Pacific Islander	100	140	12,286	540,013
Other Race	2,361	3,397	681,144	19,107,368
Two or More Races	4,173	6,122	472,577	9,009,073
Hispanic or Latino (of any race)	11,346	15,361	4,223,806	50,477,594
Renter-occupied housing units	58.6%	45.6%	32.6%	34.9%

Source: United States Census Bureau

Tallahassee/Leon County Weather Facts

The average annual mean temperature at Tallahassee is 67.7°F; the average annual high temperature is 79.6°F, and the average annual low temperature is 55.8°F. July is typically the hottest month, with an average high temperature of 92.1°F and an average low temperature of 72.0°F. January is the coldest month, with average high and low temperatures of 63.5°F and 39.0°F, respectively. The official record-high temperature is 105°F, which was observed on June 15, 2011. The official record-low temperature is -2°F, which was observed on February 13, 1899, which gives Tallahassee the distinction of being the only location in Florida ever to have recorded a sub-zero temperature. Since that morning in 1899, the lowest temperature recorded in the modern historical record since 1948 was 6°F on January 21, 1985.

The average annual total rainfall is 58.87 inches. July ranks historically as the wettest month, with an average total rainfall of 7.83 inches, and October ranks as the driest month, with an average total rainfall of 2.91 inches. Summer is the wettest season, and autumn is the driest. The record 24-hour total rainfall is 10.13 inches, which occurred on June 11-12, 2001. The average annual snowfall is a trace. Although snow flurries are seen every few years, measurable snow (0.1 inch or greater, by definition) is seldom observed in Tallahassee, having occurred only six times since 1938 and last occurred on January 3, 2018, when 0.1 inch was recorded. The largest snowfall ever observed was 2.8 inches on February 12-13, 1958.

In 2017, the temperature ranged from a minimum of 23°F (on January 9) to a maximum of 98°F (on August 18). The annual mean temperature registered 70.2°F, which was some 2.5°F above average and made 2017 the third-warmest year on record since 1948. Notably, February was the third warmest on record. Total rainfall for 2017 was 55.19 inches, which was some 3.68 inches below average and the 23rd-lowest total since 1948.

For the latest National Weather Service forecast or marine forecast, call the Weatherline Forecast Service at 850-942-8851. For additional climate information for Tallahassee or other locations in Florida, visit the FSU Climate Center http://climatecenter.fsu.edu.

Source: Florida Climate Center/Center for Ocean-Atmospheric Prediction Studies http://coaps.fsu.edu

Students



Photo: FSU News Photo Gallery

FSU rising juniors Jennifer Magi and Anna Wuest received the highly competitive Ernest F. Hollings Undergraduate Scholarship from the National Ocean and Atmospheric Administration (NOAA).

HIGHLIGHTS

- Enrollment was 41,900 with 32,812 (78%) undergraduates, 7,863 (19%) graduates, 1,225 (3%) unclassified
- 81.4 percent of all students were Floridians, and 93.6 percent were from the United States
- Seventeen Florida counties contributed over 500 students each (in descending order): Leon, Broward, Palm Beach, Miami-Dade, Hillsborough, Orange, Pinellas, Duval, St. Johns, Seminole, Brevard, Bay, Lee, Sarasota, Collier, Volusia, and Polk
- Students from all 50 states and the District of Columbia were in attendance
- Eighteen states contributed 100 or more students each (in descending order): Florida, Georgia, New York, New Jersey, Virginia, North Carolina, Texas, Illinois, Pennsylvania, Maryland, Tennessee, California, Ohio, Alabama, South Carolina, Connecticut, and Massachusetts
- Twenty foreign countries contributed 30 or more students each (in descending order): China, Panama, India, South Korea, Venezuela, Columbia, Canada, Brazil, Japan, Iran, United Kingdom, Mexico, Haiti, Jamaica, Turkey, Taiwan, Bangladesh, Saudi Arabia, Peru, and Cuba
- Women accounted for 55.7 percent of the total enrollment
- Minorities, including students who reported two or more races, made up 32.7 percent of the student enrollment who reported ethnicity. Of those 13,714 students, 55.7 percent were Hispanic, 25.3 percent Black, 7.7 percent Asian, 0.4 percent Native American/Alaskan/Hawaiian, and 10.4 percent reported two or more races
- Foreign students comprised 5.5 percent of the total enrollment; 1.7 percent of all students did not report ethnicity
- Average age of all students was 22.4; of undergraduates, 20.8; of graduates, 28.9; of unclassified students
- Students enrolled full-time represented 84.3 percent of those in attendance
- The middle 50 percent High School GPA for the Summer/Fall 2017 Freshman class was 3.9-4.4; middle 50 percent SAT scores were 1230-1340; and middle 50 percent ACT composite scores were 26-30
- Since the Goldwater Scholarship and Excellence in Education Program was established by Congress in 1986, a total of twenty-one students from Florida State University have been honored:

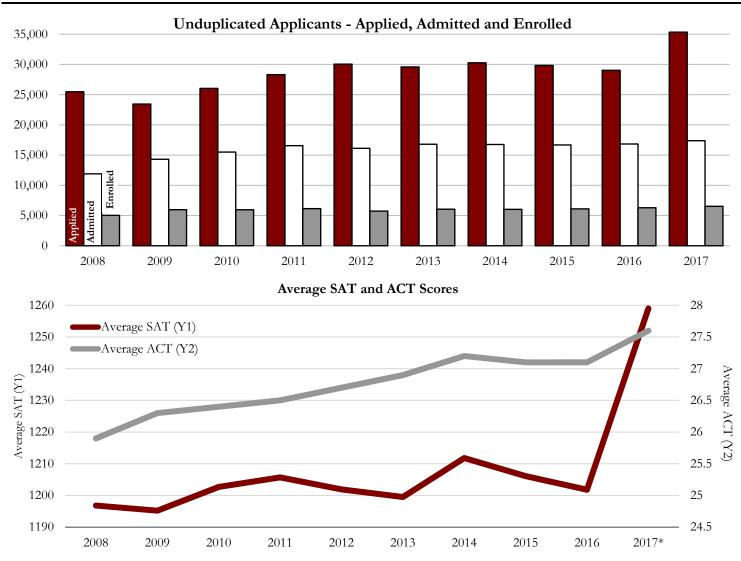
1990: Michael Owens	1999: Minesh Bacrania	2008: Rebecca Stone
1992: Krishna Nayak	2000: Johan Gonzalez	2009: Alan Kuhnle
1994: James Thompson	2000: Christina Oberlin	2010: Vivek Pal
1995: William Huttner	2001: Ronald Hills	2010: Kristen Ramsey
1995: Darren Oldson	2001: Daniel Roberts	2012: Daniel Stribling
1996: Gabriel Bouch	2002: Dan Warren	2013: Matthew Vedrin
1998: Jenifer Austin	2002: Keola Wierschem	2015: Molly Gordon
1998: Frederick Hankins	2007: Priya Pal	

• Standard tuition and fees charged for one credit hour (main campus) in 2017-18 (does not include \$20 per semester student affairs facility use fee):

	Florida Residents	Non-Florida Residents
Undergraduate	\$215.55	\$721.10
Graduate	\$479.32	\$1,110.72
Law	\$688.11	\$1,355.18
Medical (annual block fee)	\$25,610.61	\$60,161.79

Merit, Achievement, and Hispanic Finalists													
	National	l Merit	Scholars	Achievement Scholars			Hisp	anic Sch	olars	Total			
	2015	2016	2017	2015	2016	2017	2015	2016	2017	2015	2016	2017	
New Freshmen	22	16	29	0	0	0	0	0	0	22	16	29	
Other Undergraduates	<u>24</u>	<u>43</u>	<u>51</u>	<u>1</u>	<u>1</u>	<u>1</u>	<u>0</u>	<u>1</u>	<u>1</u>	25	45	<u>53</u>	
Total	46	59	80	1	1	1	0	1	1	47	61	82	

Source: Fall Preliminary Student Instruction File (SIFP)



* Beginning in 2017, the SAT test was re-designed. The scores have not been concorded.

	Undu	uplicated Appli	cants	Enrolled Students						
Summer/ Fall	Applied	Admitted	Enrolled	Number Taking SAT	Average SAT 2	Average SAT 3	Number Taking ACT	Average ACT		
2008	25,485	11,901	5,027	2,486	1196.8		2,541	25.9		
2009	23,439	14,308	5,967	3,091	1195.2		2,881	26.3		
2010	26,037	15,498	5,952	2,797	1202.7		3,155	26.4		
2011	28,313	16,561	6,145	2,750	1205.7	1802.9	3,395	26.5		
2012	30,040	16,124	5,738	2,610	1201.9	1800.1	3,128	26.7		
2013	29,579	16,803	6,048	2,652	1199.5	1795.7	3,396	26.9		
2014	30,266	16,763	6,021	2,541	1211.8	1814.2	3,480	27.2		
2015	29,828	16,674	6,100	2,493	1206.1	1804.5	3,607	27.1		
2016	29,027	16,840	6,282	2,400	1201.8	1797.0	3,882	27.1		
2017	35,334	17,381	6,523	2,448	1259.0*		4,075	27.6		

* Beginning in 2017, the SAT test was re-designed. There is no longer a separate writing component. The scores have not been concorded. Note: Applied consists of unduplicated applications for the summer and fall terms. Enrolled students are FTICs attending in the fall semester or the previous summer who continue into the fall.

	<u>Summer</u>	2015-1 <u>Fall</u>	6 <u>Spring</u>	Year	<u>Summer</u>	2016- <u>Fall</u>	17 <u>Spring</u>	<u>Year</u>	<u>Summer</u>	2017- <u>Fall</u>	18 <u>Spring</u>	Year
FTICs												
In-state	2,527	2,999	109	5,635	2,383	3,176	91 22	5,650	2,314	3,476	12	5,802
Out-of-State Total	<u> </u>	<u>481</u> 3,480	<u> 15</u> 124	<u>745</u> 6,244	$\frac{144}{2,527}$	<u>610</u> 3,786	<u>22</u> 113	<u> </u>	<u>177</u> 2,491	<u> </u>	$\frac{9}{21}$	<u>758</u> 6,560
Transfers-Florid						3,700	115	0,420	2,771	4,040	21	0,500
In-state	240	1,386	620	2,246	224	1,489	564	2,277	231	1,333	573	2,137
Out-of-State	2	27	10	39	10	30	16	56	10	33	23	66
Total	242	1,413	630	2,285	234	1,519	580	2,333	241	1,366	596	2,203
Transfers-Florid				-		110	07.4		22	100	201	550
In-state Out-of-State	19 0	93 7	281 12	393 <u>19</u>	22	113 <u>3</u>	276 11	411 <u>14</u>	32 1	129 <u>8</u>	391 	552 <u>31</u>
Total	<u> </u>	100	<u> </u>	<u> </u>	$\frac{0}{22}$	116	$\frac{11}{287}$	$\frac{14}{425}$	$\frac{1}{33}$	137	413	<u>583</u>
Transfers-Others		100	270			110		120		101	110	000
In-state	5 6	302	140	498	54	317	150	521	63	338	119	520
Out-of-State	<u>11</u>	62	58	131	_9	125	70	204	<u>_73</u>	147	73	293
Total	67	364	198	629	63	442	220	725	136	485	192	813
Transfers-Total												
In-state	315	1,781	1,041	3,137	300	1,919	990	3,209	326	1,800	1,083	3,209
Out-of-State	<u>13</u>	96	80	189	<u> 19</u>	158	97	274	84	188	118	390
Total	328	1,877	1,121	3,326	319	2,077	1,087	3,483	410	1,988	1,201	3,599
Seeking a Second			01	226	20	00	07	222	27	71	76	102
In-state Out-of-State	48 <u>10</u>	97 <u>8</u>	81 <u>6</u>	226 	39 4	98 <u>18</u>	96 <u>8</u>	$\frac{233}{30}$	36 1	71 <u>10</u>	76 5	183 <u>16</u>
Total	<u>10</u> 58	105	87	$\frac{24}{250}$	43	116	$\frac{0}{104}$	263	$\frac{1}{37}$	<u>10</u> 81	81	<u>10</u> 199
Undergraduate 7	Fotal											
In-state	2,890	4,877	1,231	8,998	2,722	5,193	1,177	9,092	2,676	5,347	1,171	9,194
Out-of-State	136	585	101	822	167	786	127	1,080	262	770	132	<u>1,164</u>
0Total	3,026	5,462	1,332	9,820	2,889	5,979	1,304	10,172	2,938	6,117	1,303	10,358
Law (JD-seeking	7)											
In-state	0	178	6	184	11	150	1	162	8	165	1	174
Out-of-State	0	28	<u>0</u> 6	28	0	22	<u> </u>	23	<u>1</u>	26	1	28
Total	0	206	6	212	11	172	2	185	9	191	2	202
Medicine (MD-s	eeking)											
In-state	117	0	0	117	118	0	0	118	116	0	0	116
Out-of-State	2	<u>0</u> 0	<u>0</u>	2	$\frac{2}{120}$	<u>0</u> 0	<u>0</u> 0	2	2	<u>0</u>	<u>0</u> 0	2
	119	-	0	119	120	U	0	120	118	0	0	118
Graduate (exclue In-state	aes Protession 269	nai) 1,100	353	1,722	312	1,168	286	1,766	304	1,178	340	1,822
Out-of-State	82	792	<u>102</u>	976	94	776	<u>94</u>	964		749	94	941
Total	351	1,892	455	2,698	406	1,944	380	2,730	402	1,927	434	2,763
Graduate Total												
In-state	386	1,278	359	2,023	441	1,318	287	2,046	428	1,343	341	2,112
Out-of-State	84	820	<u>102</u>	<u>1,006</u>	<u>96</u>	<u> 798 </u>	94	988	<u>101</u>	775	<u>95</u>	<u> </u>
Total	470	2,098	461	3,029	537	2,116	381	3,034	529	2,118	436	3,083
Total All Student	to											
Total All Student	18 3,276	6,155	1,590	11,021	3,163	6,511	1,464	11,138	3,104	6,690	1,512	11,306
Out-of-State	220	<u>1,405</u>	203	1,828	<u>263</u>	<u>1,584</u>	221	2,069	363	<u>1,545</u>	227	2,135
Total	3,496	7,560	1,793	12,849	3,426	8,095	1,685	13,207	3,467	8,235	1,739	13,441

New Student Headcount by Residency

Source: Final Student Instruction (SIF) files

New Student Distribution by Residency

		2015-1	6			2016-	17			2017-	18	
	<u>Summer</u>	<u>Fall</u>	<u>Spring</u>	Year	<u>Summer</u>	<u>Fall</u>	<u>Spring</u>	Year	<u>Summer</u>	<u>Fall</u>	<u>Spring</u>	Year
FTICs		04.00/	07.00/	00.00/	04.00/	02.00/	00 50/	07.00/	00.00/	05.00/	57 40/	00 40/
In-state	95.7%	86.2%	87.9%	90.2%	94.3%		80.5%		92.9%		57.1%	
Out-of-State Total	<u>4.3%</u> 100.0%	<u>13.8%</u> 100.0%	<u>12.1%</u> 100.0%	<u>9.8%</u>	<u>5.7%</u>	<u>16.1%</u>	<u>19.5%</u> 100.0%	12.1%	<u>7.1%</u>	<u>14.1%</u> 100.0%		11.6%
						100.070	100.070	100.070	100.070	100.070	100.070	100.070
Transfers-Florida						00.00/	07.00/	07 (0/		07 (0/	07 10/	07.00/
In-state Out-of-State	99.2% <u>0.8%</u>	98.1% <u>1.9%</u>		98.3%	95.7%	98.0% <u>2.0%</u>	97.2% <u>2.8%</u>	97.6%		97.6% <u>2.4%</u>		97.0%
Total	<u> </u>	<u>1.976</u> 100.0%	<u> </u>				<u> </u>				<u>3.9%</u> 100.0%	
						100.070	100.070	100.070	100.070	100.070	100.070	100.070
Transfers-Florida		y/State/J 93.0%		95.4%		07 40/	06 20/	06 70/	07.09/	04 20/	04 70/	04 70/
In-state	100.0% <u>0.0%</u>					97.4%		96.7%		94.2%		94.7%
Out-of-State Total		<u>7.0%</u> 100.0%	<u>4.1%</u>			<u>2.6%</u>	<u>3.8%</u> 100.0%			<u>5.8%</u>	<u>5.3%</u> 100.0%	
	100.070	100.070	100.070	100.070	100.070	100.070	100.070	100.070	100.070	100.070	100.070	100.070
Transfers-Others	0.0	0.0.00/		T O O (05 50/		60 0 0 (-	4.6.00/	<0 5 0 ((2 00)	4 4 0 0 4
In-state	83.6%	83.0%	70.7%	79.2%		71.7%	68.2%	71.9%		69.7%		64.0%
Out-of-State	<u>16.4%</u>	<u>17.0%</u>	<u>29.3%</u>			<u>28.3%</u>	<u>31.8%</u> 100.0%			<u>30.3%</u>	<u>38.0%</u>	
Total	100.0%	100.0%	100.0%	100.0%	100.0%	100.0%	100.0%	100.0%	100.0%	100.0%	100.0%	100.0%
Transfers-Total												
In-state	96.0%	94.9%	92.9%	94.3%		92.4%	91.1%			90.5%	90.2%	
Out-of-State	4.0%	<u>5.1%</u>	7.1%	<u> </u>		7.6%	<u>8.9%</u>			9.5%		10.8%
Total	100.0%	100.0%	100.0%	100.0%	100.0%	100.0%	100.0%	100.0%	100.0%	100.0%	100.0%	100.0%
Seeking a Second	Baccalaure	eate										
In-state	82.8%	92.4%	93.1%	90.4%		84.5%	92.3%	88.6%	97.3%	87.7%	93.8%	92.0%
Out-of-State	17.2%	7.6%	6.9%	9.6%		15.5%		11.4%		12.3%	6.2%	
Total	100.0%	100.0%	100.0%	100.0%	100.0%	100.0%	100.0%	100.0%	100.0%	100.0%	100.0%	100.0%
Undergraduate To	otal											
In-state	95.5%	89.3%	92.4%	91.6%	94.2%	86.9%	90.3%	89.4%	91.1%	87.4%	89.9%	88.8%
Out-of-State	4.5%	10.7%		8.4%	5.8%	<u>13.1%</u>	9.7%	10.6%	8.9%	<u>12.6%</u>	10.1%	
Total	100.0%	100.0%	100.0%	100.0%	100.0%	100.0%	100.0%	100.0%	100.0%	100.0%	100.0%	100.0%
Law (JD-seeking)												
In-state	0.0%	86.4%	100.0%	86.8%	100%	87.2%	50.0%	87.6%	88.9%	86.4%	50.0%	86.1%
Out-of-State	0.0%	13.6%	0.0%	13.2%	0.0%	12.8%	50.0%	12.4%	11.1%	<u>13.6%</u>	50.0%	13.9%
Total	0.0%	100.0%	100.0%	100.0%	0.0%	100.0%	100.0%	100.0%	100.0%	100.0%	100.0%	100.0%
Medicine (MD-se	eking)											
In-state	98.3%	0.0%	0.0%	98.3%	98.3%	0.0%	0.0%	98.3%	98.3%	0.0%	0.0%	98.3%
Out-of-State	1.7%	0.0%	0.0%	1.7%	1.7%	0.0%	0.0%	1.7%	1.7%	0.0%	0.0%	1.7%
Total	100.0%	0.0%	0.0%	100.0%	100.0%	0.0%	0.0%	100.0%	100.0%	0.0%	0.0%	100.0%
Graduate (exclude	es Professio	onal)										
In-state	76.6%	58.1%	77.6%	63.8%	76.8%	60.1%	75.5%	64.7%	75.6%	61.1%	78.3%	65.9%
Out-of-State	23.4%	41.9%	22.4%			39.9%	24.5%			38.9%	21.7%	34.1%
Total	100.0%	100.0%	100.0%	100.0%	100.0%	100.0%	100.0%	100.0%	100.0%	100.0%	100.0%	100.0%
Graduate Total												
In-state	82.1%	60.9%	77.9%	66.8%	82.1%	62.3%	75.3%	67.4%	80.9%	63.4%	78.2%	68.5%
Out-of-State	17.9%	39.1%	22.1%			37.7%	24.7%			36.6%		
Total	100.0%	100.0%	100.0%				100.0%				100.0%	
Total All Students	93.7%	81.4%	QQ 70/	QE Q0/	02 20/	QA 407	QK 00/	84.3%	Q0 E0/	Q1 20/	QK 00/	84.1%
In-state Out-of-State	<u> </u>	<u>18.6%</u>	88.7% <u>11.3%</u>	85.8% <u>14.2%</u>		80.4% <u>19.6%</u>	<u>13.1%</u>			81.2% <u>18.8%</u>		84.1% <u>15.9%</u>
Total	<u> </u>	<u>100.0%</u>	<u>11.376</u> 100.0%			<u>19.070</u> 100.0%	<u>100.0%</u>			100.0%		
- Jun	100.0/0	100.070	100.0/0	100.0/0	100.070	100.0/0	100.0/0	100.0/0	100.070	100.0/0	100.0/0	100.0/0

Source: Final Student Instruction (SIF) files

Headcount Enrollment, Fall Semesters

By Gender	<u>2013</u>		2014		<u>2015</u>		20	<u>)16</u>	<u>2017</u>	
Male	18,669	45.0%	18,829	45.1%	18,664	45.0%	18,624	44.5%	18,548	44.3%
Female	22,808	55.0%	22,944	54.9%	22,809	55.0%	23,243	55.5%	23,352	55.7%
Total	41,477		41,773		41,473		41,867		41,900	
By Ethnicity*	<u>20</u>	<u>2013</u> <u>2014</u>		<u>2014</u>		<u>2015</u>		<u>)16</u>	<u>2017</u>	
Non-Res. Alien	2,017	4.9%	2,179	5.2%	2,278	5.6%	2,372	5.6%	2,301	5.5%
Hispanic	6,226	15.0%	6,669	16.0%	6,995	17.2%	7,411	17.2%	7,643	18.2%
American Indian	159	0.4%	116	0.3%	87	0.2%	100	0.2%	84	0.2%
Asian	1,039	2.5%	1,036	2.5%	1,021	2.5%	1,023	2.5%	1,051	2.5%
Black	3,506	8.5%	3,384	8.1%	3,316	8.1%	3,501	8.1%	3,466	8.3%
Native Hawaiian	65	0.2%	61	0.1%	55	0.1%	55	0.1%	48	0.1%
White	26,872	64.8%	26,598	63.7%	25,871	63.4%	25,429	63.4%	25,165	60.1%
Two or More Races	847	2.0%	1,066	2.6%	1,168	2.9%	1,283	2.9%	1,422	3.4%
Subtotal	40,731		41,109		40,791		41,174		41,180	
Not Reported	746		664		682		693		720	
Total	41,477		41,773		41,473		41,867		41,900	

*See the race/ethnicity entry in this book's glossary for information on the reporting methodology required by the U.S. Dept. of Education.

By Level	<u>201</u>	3	<u>20</u>	<u>)14</u>	20	<u>15</u>	<u>20</u>	<u>)16</u>	<u>20</u>	<u>17</u>
Freshman	5,817	14.0%	5,470	13.1%	5,594	13.5%	5,632	13.5%	5,708	13.6%
Sophomore	6,520	15.7%	6,713	16.1%	6,907	16.7%	6,908	16.5%	7,005	16.7%
Junior	8,897	21.5%	8,984	21.5%	8,796	21.2%	9,196	22.0%	9,142	21.8%
Senior	11,042	26.6%	11,454	27.4%	11,162	26.9%	10,933	26.1%	10,957	26.2%
Graduate	8,035	19.4%	7,972	19.1%	7,819	18.8%	7,929	18.9%	7,863	18.8%
Unclassified	1,166	2.8%	1,180	2.8%	1,195	2.9%	1,269	3.0%	1,225	2.9%
Total	41,477		41,773		41,473		41,867		41,900	
By Status	<u>201</u>	3	<u>2</u> (<u>)14</u>	20	15	<u>20</u>	<u>)16</u>	<u>20</u>	17
Full-time	35,137	84.7%	35,387	84.7%	35,389	85.3%	35,495	84.8%	35,340	84.3%
Part-time	6,340	15.3%	6,386	15.3%	6,084	14.7%	6,372	15.2%	6,560	15.7%
Total	41,477		41,773		41,473		41,867		41,900	
By Campus	<u>201</u>	3	20	<u>)14</u>	20	15	20	<u>16</u>	20	<u>17</u>
Main	39,563	95.4%	40,117	96.0%	39,536	95.3%	39,921	95.4%	40,273	96.1%
Panama City	970	2.3%	856	2.0%	961	2.3%	955	2.3%	945	2.3%
	200	0 70/	120	0.00/	254	0.40/	240	0.404		0.50/
Other, Florida	298	0.7%	139	0.3%	251	0.6%	248	0.6%	232	0.5%
Florence	39	0.1%	23	0.1%	47	0.1%	41	0.1%	34	0.1%
London	106	0.2%	105	0.3%	99	0.2%	112	0.3%	91	0.2%
Valencia	91	0.2%	144	0.3%	126	0.3%	89	0.2%	76	0.2%
Panama	401	1.0%	388	0.9%	443	1.1%	494	1.2%	423	1.0%
Other, Overseas	10	0.0+%	7	0.0+%	4	0.0+%	7	0.0+%	2	0.0+%
Total	41,477		41,773		41,473		41,867		41,900	

Note: Main campus does not include students taking one or more classes off campus. 40,273 students took at least one course on Florida State University's main campus in fall 2017.

By Age		<u>2013</u>			<u>2014</u>			<u>2015</u>			<u>2016</u>			<u>2017</u>	
	UG	G	Ν	UG	G	Ν	UG	G	Ν	UG	G	Ν	UG	G	Ν
17 & below	35	0	27	34	0	45	47	0	33	47	0	35	52	0	37
18-19	10,203	1	279	10,485	2	262	10,526	2	273	10,604	2	305	10,962	2	260
20-22	17,615	746	339	17,753	710	364	17,872	780	342	18,279	702	359	18,197	706	389
23-25	2,692	2,808	174	2,736	2,783	156	2,528	2,609	181	2,302	2,640	180	2,237	2,502	158
26-30	925	2,419	97	869	2,456	111	809	2,429	118	803	2,416	132	738	2,436	128
31-35	349	972	61	331	981	66	292	977	61	259	1,069	93	270	1,064	65
36-40	180	448	39	155	443	36	146	454	52	147	484	41	140	511	43
41 & above	277	641	150	258	597	140	239	568	135	228	616	124	216	642	145
Total	32,276	8,035	1,166	32,621	7,972	1,180	32,459	7,819	1,195	32,669	7,929	1,269	32,812	7,863	1,225
	Key: UC	G – Und	ergradua	ate Stude	ents	G –	Graduate	Students	s N	– Unclas	sified St	udents			

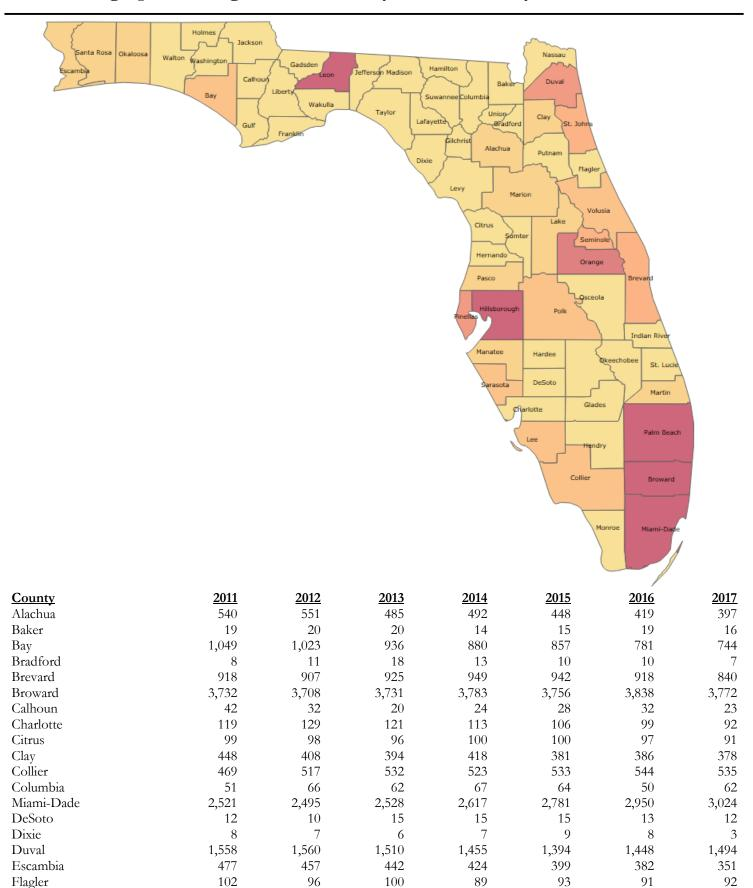
Source: Fall Preliminary Student Instruction Files (SIFP); full reports can be accessed online at: http://ir.fsu.edu/students.aspx

Headcount Enrollment, Fall Semesters

							Arto Pro	Sciences	10_406	
					D.			Sciences	- 10,490	
					Busin	ess - 6,340	5			
			So	cial Scie	nces - 4,8	84				
H	Iuman Sc	iences - 2	2.488							
			-							
		Info 2,2	142							
E	ngineerin	g - 2,182								
Crim	inology -	1,918								
	on - 1,831	1								
Medicine - 1,3	30									
Fine Arts - 1,283										
Music - 1,019										
Nursing - 781										
Social Work - 763										
Law - 605										
Applied Studies - 305										
Hospitality - 409										
Motion Picture Arts - 169										
Entrepreneurship - 107										
The Grad. School - 19										
0 1,000 2,000 3	3,000	4,000	5,000	6,000	7,0	00 8,	,000	9,000	10,000	11,00
College	<u>2</u> (<u>013</u>	20	<u>)14</u>	<u>20</u>	<u>)15</u>	<u>20</u>	<u>16</u>	<u>20</u>	<u>17</u>
Applied Studies	299	0.7%	285	0.7%	287	0.7%	305	0.7%	305	0.7%
Arts & Sciences Business	10,696 5,755	25.8% 13.9%	10,959 5,999	26.2%	10,788	26.0% 15.3%	10,932	26.1% 15.8%	10,496	25.1% 15.1%
Communication and Information	2,479	6.0%	2,466	14.4% 5.9%	6,325 2,312	5.6%	6,609 2,265	13.870 5.4%	6,346 2,242	5.4%
Criminology & Criminal Justice	1,915	4.6%	1,895	4.5%	1,906	4.6%	1,934	4.6%	1,918	4.6%
Dedman School of Hospitality	· · ·		,		· · · ·		· - ·		409	1.0%
Education	2,127	5.1%	2,118	5.1%	2,027	4.9%	1,953	4.7%	1,831	4.4%
Engineering	2,183	5.3%	2,268	5.4%	2,198	5.3%	2,144	5.1%	2,182	5.2%
Fine Arts	1,419	3.4%	1,342	3.2%	1,305	3.1%	1,296	3.1%	1,283	3.1%
The Graduate School	16	0.0+%	18	0.0+%	19	0.0+%	19	0.0+%	19	0.0%
Human Sciences Law	3,280 709	7.9% 1.7%	2,972 665	7.1% 1.6%	2,949 614	7.1% 1.5%	2,763 600	6.6% 1.4%	2,488	5.9% 1.4%
Medicine (M.D. Students)	481	1.7%	482	1.0%	483	1.3%	475	1.4%	605 470	1.4%
Medicine (non-M.D. Students)	46	0.1%	45	0.1%	49	0.1%	170	0.4%	860	2.1%
Moran School of Entrepreneurship		0.1/0					- 1 0		107	0.3%
Motion Picture Arts	211	0.5%	215	0.5%	175	0.4%	175	0.4%	169	0.4%
Music	1,141	2.8%	1,082	2.6%	1,051	2.5%	996	2.4%	1,019	2.4%
Nursing	406	1.0%	388	0.9%	553	1.3%	733	1.8%	781	1.9%
Social Sciences & Public Policy	4,692	11.3%	4,789	11.5%	4,806	11.6%	4,909	11.7%	4,884	11.7%
Social Work	842	2.0%	917	2.2%	840	2.0%	797	1.9%	763	1.8%
							0 700	(70/		
Special/Undecided Total	<u>2,780</u> 41,477	<u>6.7%</u> 100.0%	<u>2,868</u> 41,773	<u>6.9%</u> 100.0%	<u>2,786</u> 41,473	<u>6.7%</u> 100.0%	<u>2,792</u> 41,867	<u>6.7%</u> 100.0%	<u>2,723</u> 41,900	<u> </u>

Source: Fall Preliminary Student Instruction File (SIFP)

Geographical Origin of Students by Florida County, Fall Semesters

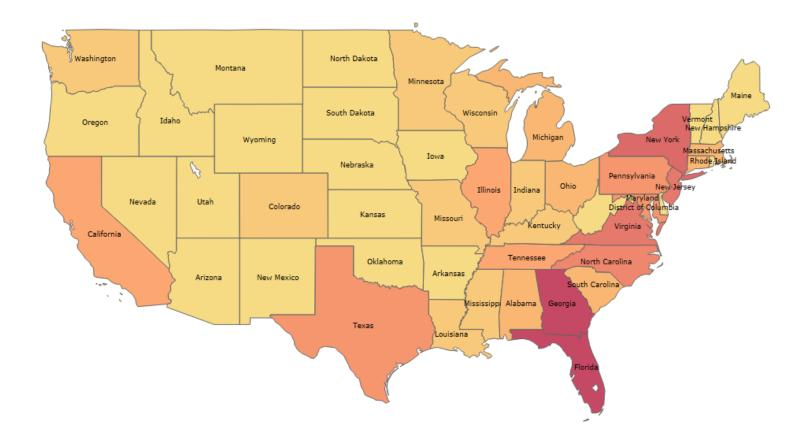


Franklin

Gadsden

Geographical	Origin of	Students by	Florida	County,	Fall Semesters
	- 8 -				

County	<u>2011</u>	<u>2012</u>	<u>2013</u>	<u>2014</u>	<u>2015</u>	<u>2016</u>	<u>2017</u>
Gilchrist	9	19	25	17	16	16	7
Glades	7	5	7	9	6	7	6
Gulf	44	34	28	36	40	41	37
Hamilton	11	10	9	10	7	9	10
Hardee	15	13	9	11	18	15	15
Hendry	14	19	26	22	16	23	19
Hernando	124	116	115	111	112	128	134
Highlands	54	57	43	41	54	50	50
Hillsborough	2,166	2,090	2,094	2,173	2,223	2,269	2,323
Holmes	39	37	42	36	40	35	30
Indian River	174	171	177	205	208	234	218
Jackson	164	159	147	142	118	115	93
Jefferson	71	67	69	68	67	66	61
Lafayette	10	10	8	11	12	10	7
Lake	289	274	262	248	277	266	266
Lee	593	569	590	623	647	676	739
Leon	5,065	4,831	5,103	4,978	4,818	4,538	4,447
	5,005 19	4,031	22	4,978	4,010	4,558	
Levy							13
Liberty	23	21	18	26	27	23	27
Madison	48	38	41	36	23	21	27
Manatee	413	447	444	469	483	485	472
Marion	288	289	294	288	288	303	306
Martin	331	358	398	415	434	396	384
Monroe	100	105	121	128	134	127	150
Nassau	98	93	101	118	113	102	106
Okaloosa	675	654	642	595	545	512	494
Okeechobee	22	22	19	19	23	19	18
Orange	1,656	1,690	1,709	1,721	1,717	1,778	1,865
Osceola	239	227	242	229	209	221	224
Palm Beach	2,474	2,524	2,601	2,721	2,843	2,943	3,014
Pasco	422	422	419	435	455	452	475
Pinellas	1,541	1,559	1,534	1,548	1,487	1,418	1,343
Polk	544	521	485	498	495	515	503
Putnam	28	23	25	25	23	22	22
St. Johns	728	702	709	726	771	826	891
St. Lucie	211	216	205	212	203	232	234
Santa Rosa	381	391	371	362	363	343	330
Sarasota	596	604	609	634	624	669	697
Seminole	1,064	1,069	1,038	1,018	925	909	873
Sumter	1,004	13	1,058	1,010	25	26	28
Suwannee	45	45	44	31	36	20 30	28 33
	43 51	43 57	44 52	43	30 41	30 40	33 39
Taylor							
Union	6	10	8	7	4	5	6
Volusia	580	592	565	536	511	507	516
Wakulla	186	187	168	182	159	188	188
Walton	153	144	121	116	108	132	145
Washington	74	74	71	62	54	57	66
Florida Counties Total	34,272	33,918	34,002	34,176	33,962	34,110	34,065
Non-Florida	4,545	4,520	4,490	4,806	4,902	5,107	5,367
Non-USA	2,893	2,863	2,985	2,791	2,609	2,650	2,468
Total	41,710	41,301	41,477	41,773	41,473	41,867	41,900



<u>State</u>	<u>2011</u>	<u>2012</u>	<u>2013</u>	<u>2014</u>	<u>2015</u>	<u>2016</u>	<u>2017</u>
Alabama	186	185	167	160	145	142	158
Alaska	11	11	7	8	7	8	10
Arizona	31	31	34	40	39	34	38
Arkansas	37	39	38	44	36	36	23
California	164	165	158	171	161	160	165
Colorado	75	68	78	87	92	89	72
Connecticut	79	73	77	98	103	114	118
Delaware	14	16	13	19	22	21	19
District of Columbia	6	4	3	9	14	10	15
Florida	34,272	33,947	34,028	34,176	33,962	34,110	34,065
Georgia	672	677	671	730	826	846	933
Hawaii	17	14	12	11	14	11	10
Idaho	16	14	17	20	14	20	21
Illinois	162	157	164	191	194	192	230
Indiana	64	67	67	65	57	57	70
Iowa	42	41	33	32	22	22	22
Kansas	26	25	23	35	35	36	38
Kentucky	70	59	62	61	60	68	67
Louisiana	75	67	74	62	63	61	66
Maine	21	20	20	23	25	20	19

Geographical Origin of Students by State, Fall Semester	Geographical	Origin of Studen	ts by State, F	all Semesters
---	--------------	------------------	----------------	---------------

State	<u>2011</u>	2012	<u>2013</u>	<u>2014</u>	<u>2015</u>	<u>2016</u>	2017
Maryland	142	151	<u>2015</u> 154	195	<u>2015</u> 204	209	201
Massachusetts	116	122	105	101	109	116	112
Michigan	110	114	100	115	111	101	98
Minnesota	45	49	51	61	52	59	68
Mississippi	63	64	58	55	53	51	47
Missouri	55	52	62	60	58	67	72
Montana	5	6	6	8	7	5	4
Nebraska	31	27	18	11	16	23	27
Nevada	24	20	19	18	14	9	18
New Hampshire	24	26	28	24	22	23	27
New Jersey	154	185	200	218	279	290	354
New Mexico	20	22	21	22	18	15	11
New York	232	220	232	318	319	385	394
North Carolina	229	255	241	212	240	272	302
North Dakota	9	18	23	21	18	15	13
Ohio	176	156	142	149	147	148	164
Oklahoma	24	24	22	20	18	20	26
Oregon	23	22	24	21	25	21	15
Pennsylvania	222	215	223	211	212	210	222
Rhode Island	14	11	14	16	19	24	21
South Carolina	117	119	117	105	107	106	127
South Dakota	10	8	9	6	4	6	5
Tennessee	112	101	117	119	136	159	173
Texas	246	241	246	244	229	238	263
Utah	22	26	25	27	30	32	31
Vermont	8	10	5	5	4	7	8
Virginia	331	329	337	341	337	332	314
Washington	48	54	54	51	48	42	52
West Virginia	26	30	28	27	20	21	22
Wisconsin	67	78	77	64	63	69	71
Wyoming	4	2	1	3	3	4	6
States Total	38,817	38,438	38,483	38,982	38,864	39,212	39,427
Other U.S. Citizens							
(e.g. military born overseas)	111	129	157	***	***	***	***
U.S. Territories and Possessions							
Guam	2	1		2	0	2	1
Puerto Rico	19	15		12	18	19	16
U.S. Virgin Islands	_3	_3		_2	0	_1	1
Territories & Possessions Total	24	19	**	16	18	22	18
*Non-U.S.A.	2,758	2,715	2,837	2,775	2,591	2,633	2,455
Total	41,710	41,301	41,477	41,773	41,473	41,867	41,900

Source: Fall Preliminary Student Instruction File (SIFP)

*Non-U.S.A. students include foreign students and resident aliens.

**For 2013, U.S. territories are included in the U.S. Totals: Puerto Rico (17), U.S. Virgin Islands (2), and Guam (2).

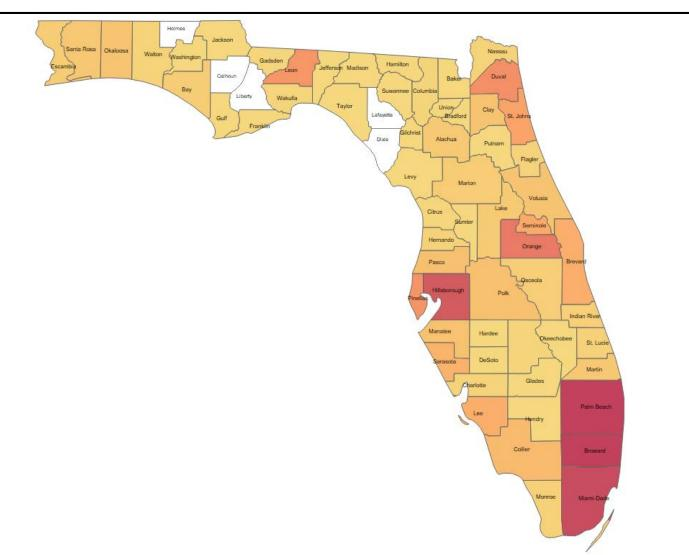
***For 2014 and later, other U.S. citizens were assigned to appropriate states.

<u>Country</u>	<u>Total</u>	<u>Country</u>	<u>Total</u>	<u>Country</u>	Total
Afghanistan	1	Grenada	1	Poland	13
Albania	1	Guam	1	Portugal	2
Anguilla	2	Guatemala	5	Puerto Rico	16
Antigua and Barbuda	1	Guyana	3	Romania	4
Argentina	22	Haiti	45	Russia	16
Armenia	1	Honduras	19	Saint Lucia	2
Aruba	5	Hong Kong	7	Saudi Arabia	34
Australia	12	Hungary	5	Serbia, Republic of	1
Austria	7	India	182	Sierra Leone	1
Bahamas	13	Indonesia	4	Singapore	8
Bahrain	1	Iran	58	Slovakia	3
Bangladesh	37	Iraq	6	South Africa	17
Belarus	3	Ireland	5	South Ossetia	1
Belize	7	Israel	8	Spain	24
Bermuda	1	Italy	21	Sri Lanka	1
Bolivia	8	Jamaica	45	Palestine	1
Bosnia and Herzegovina	1	Japan	60	Suriname	1
Botswana	1	Jordan	3	Sweden	4
Brazil	80	Kazakhstan	4	Switzerland	2
Bulgaria	4	Kenya	9	Taiwan	38
Burkina Faso	2	Korea, Republic of	173	Tanzania	5
Burundi	1	Kuwait	1	Thailand	8
Cameroon	3	Latvia	1	Trinidad & Tobago	13
Canada	99	Lebanon	9	Tunisia	2
Chad	1	Liberia	1	Turkey	45
Chile	11	Libyan Arab Jamahiri	2	Ukraine	11
China	584	Lithuania	2	United Arab Emirates	2
Colombia	126	Luxembourg	2	United Kingdom	51
Costa Rica	12	Macedonia	1	United States	38,926
Cote d'Ivoire	2	Malawi	1	Uruguay	4
Croatia	1	Malaysia	4	Venezuela	170
Cuba	32	Mexico	47	Vietnam	10
Czech Republic	3	Moldova	1	Virgin Islands (U.S)	2
Dem. Rep. of the Congo	1	Montenegro	1	Zambia	1
Denmark	1	Morocco	1	Zimbabwe	2
Dominica	1	Nepal	11		
Dominican Republic	10	Netherlands	16	Total	41,900
Ecuador	21	Netherlands Antilles	18		,,
Egypt	9	New Zealand	4		
El Salvador	26	Nicaragua	9		
Estonia	1	Nigeria	29		
Ethiopia	3	Norway	7		
Finland	4	Pakistan	17		
France	21	Panama	333		
Federal Republic of Germany	28	Paraguay	1		
Ghana	20	Peru	33		
Greece	8	Philippines	15		
	0	r r			

Note: Countries are those listed by students at the time of their enrollment. Actual names for the countries are taken from the internal file documentation and may not accurately reflect the current name or status of a particular nation. 2,974 students from 128 countries other than the United States were enrolled in Fall 2017. This number includes 2,301 Non-Resident Aliens.

Source: Fall Preliminary Student Instruction File (SIFP)

Geographical Origin of FTICs by Florida County, Fall 2017



<u>County</u>	<u>Number</u>	County	Number	<u>County</u>	<u>Number</u>	<u>County</u>	Number
Alachua	54	Franklin	3	Leon	244	St. Johns	194
Baker	5	Gadsden	11	Levy	1	St. Lucie	30
Bay	46	Gilchrist	2	Liberty	0	Santa Rosa	60
Bradford	4	Glades	1	Madison	4	Sarasota	139
Brevard	152	Gulf	4	Manatee	85	Seminole	165
Broward	729	Hamilton	1	Marion	49	Sumter	2
Calhoun	0	Hardee	1	Martin	58	Suwannee	4
Charlotte	24	Hendry	3	Monroe	30	Taylor	2
Citrus	11	Hernando	27	Nassau	24	Union	1
Clay	75	Highlands	14	Okaloosa	77	Volusia	76
Collier	110	Hillsborough	502	Okeechobee	1	Wakulla	13
Columbia	15	Holmes	0	Orange	366	Walton	24
Miami-Dade	560	Indian River	34	Osceola	41	Washington	4
DeSoto	1	Jackson	2	Palm Beach	604	Non-Florida	819
Dixie	0	Jefferson	5	Pasco	88	Non-USA	41
Duval	271	Lafayette	0	Pinellas	251	Total	6,524
Escambia	47	Lake	52	Polk	87		
Flagler	20	Lee	153	Putnam	1		

Note: FTICs include summer FTICs who continue into the fall.

Source: Fall Preliminary and Summer Final Student Instruction Files

Online Resource: FTIC enrollment reports can be accessed online at: <u>http://ir.fsu.edu/students.aspx</u>

High Schools Contributing 29 or More FTICs

FTIC Students by State

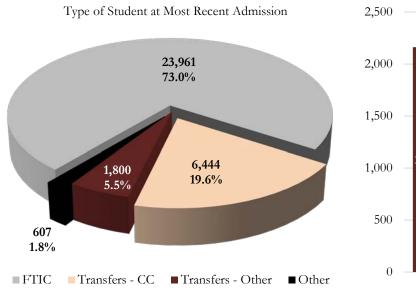
High School	City	Number	<u>State</u>	Number
Lawton Chiles	Tallahassee	81	Alabama	18
H. B. Plant	Tampa	72	Arizona	2
Cypress Bay	Weston	64	Arkansas	1
Coral Reef	Miami	59	California	9
Spanish River	Boca Raton	55	Colorado	9
Marjory S. Douglas	Parkland	54	Connecticut	25
Riverview	Riverview	53	Delaware	3
Lincoln	Tallahassee	52	District of Columbia	2
St. Thomas Aquinas	Ft. Lauderdale	51		
Jupiter Community Sr.	Jupiter	48	Florida	5,664
Creekside	St. Johns	47	Georgia	178
Fort Myers	Fort Myers	46	Hawaii	2
Archbishop Edward McCarthy	Southwest Ranches	46	Illinois	58
Boca Raton Community	Boca Raton	45	Indiana	14
Cooper City	Cooper City	45	Iowa	3
Olympia	Boca Raton	44	Kansas	7
Park Vista Community	Park Vista	44	Kentucky	8
Leon	Tallahassee	42	Louisiana	10
George Steinbrenner	Lutz	42	Maine	2
Atlantic Community	Delray Beach	40	Maryland	32
Winter Park	Winter Park	40	Massachusetts	15
William R Boone	Orlando	39	Michigan	10
Suncoast	Riviera Beach	38	Minnesota	13
Alexander Dreyfoos	West Palm Beach	38		
Wellington	Wellington	38	Mississippi	2
Bishop Kenny	Jacksonville	37	Missouri	8
Bartram Trail	St. Johns	37	Nebraska	3
Newsome	Lithia	37	Nevada	3
Pine View	Osprey	37	New Hampshire	6
Timber Creek	Orlando	37	New Jersey	66
Ponte Vedra	Ponte Vedra	37	New Mexico	2
Stanton College Prep	Jacksonville	36	New York	61
West Boca Raton Community	Boca Raton	35	North Carolina	45
Pompano Beach Institute	Pompano	34	Ohio	25
Miami Palmetto	Miami	34	Oklahoma	4
Lakewood Ranch	Bradenton	33	Oregon	1
Niceville	Niceville	33	Pennsylvania	34
Osceola	Osceola	32	Rhode Island	3
Lake Mary	Lake Mary	31		21
Fleming Island	Orange Park	31	South Carolina	
40 High Schools Contributing 31 of		1,744	Tennessee	25
8 8		,	Texas	46
1,189 High Schools Contributing 3	30 or Fewer FTICs	4,685	Utah	2
Home Schooled		50	Vermont	2
Unknown, or High School Not Fo	ound on List	45	Virginia	30
Total		6,524	Washington	2
		-,	West Virginia	1
			Wisconsin	6
Source: Fall Preliminary and Summer	Final Student Instruction Fi	iles	Non-USA	<u> </u>
Sources I and I realized and Sallander .	O			

Source: Fall Preliminary and Summer Final Student Instruction Files

Online Resource: FTIC enrollment reports can be accessed online at <u>http://ir.fsu.edu/students.aspx</u>

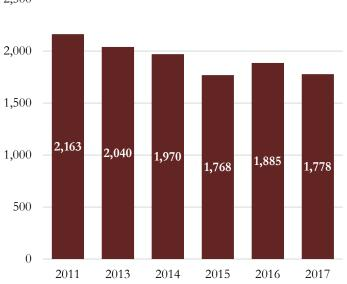
Total

6,524



Source of Fall 2017 Undergraduates

CC Transfers by Summer/Fall Cohort



Florida Community/State College Transfers by Summer/Fall Cohort

	<u>County</u>	Community/State College	<u>2012</u>	<u>2013</u>	<u>2014</u>	<u>2015</u>	<u>2016</u>	<u>2017</u>
1.	Broward	Broward College	65	77	68	51	65	60
2.	Jackson	Chipola College	54	53	49	38	39	42
3.	Marion	College of Central Florida	17	20	19	16	10	14
4.	Volusia	Daytona State College	32	34	27	20	29	27
5.	Brevard	Eastern Florida State College	41	47	40	34	33	25
6.	Lee	Edison State College	22	24	23	17	21	15
7.	Columbia	Florida Gateway College	13	8	7	12	5	7
8.	Monroe	Florida Keys Community College	0	3	3	0	0	3
9.	Duval	Florida State College at Jacksonville	70	66	68	36	46	50
10.	Bay	Gulf Coast State College	235	171	148	141	119	130
11.	Hillsborough	Hillsborough Community College	28	32	38	25	22	26
12.	St. Lucie	Indian River State College	30	38	39	28	45	34
13.	Lake	Lake-Sumter State College	7	9	10	12	7	11
14.	Manatee	State College of Florida, Manatee-Sarasota	40	29	37	27	38	26
15.	Miami-Dade	Miami-Dade College	90	105	87	113	80	86
16.	Madison	North Florida Community College	17	16	10	15	9	10
17.	Okaloosa	Northwest Florida State College	56	55	31	38	47	40
18.	Palm Beach	Palm Beach State College	73	72	60	47	63	70
19.	Pasco	Pasco-Hernando State College	16	21	15	13	13	18
20.	Escambia	Pensacola State College	27	32	22	27	16	16
21.	Polk	Polk State College	21	12	11	9	12	10
`22.	Putnam	St. Johns River State College	11	14	16	5	7	13
23.	Pinellas	St. Petersburg College	63	54	76	34	57	39
24.	Alachua	Santa Fe College	65	40	56	42	34	38
25.	Seminole	Seminole State College of Florida	26	20	33	17	19	22
26.	Highlands	South Florida College	7	3	7	12	3	6
27.	Leon	Tallahassee Community College	970	922	908	874	1,010	884
28.	Orange	Valencia College	62	63	62	65	35	56
	Total		2,158	2,040	1,970	1,768	1,885	1,778

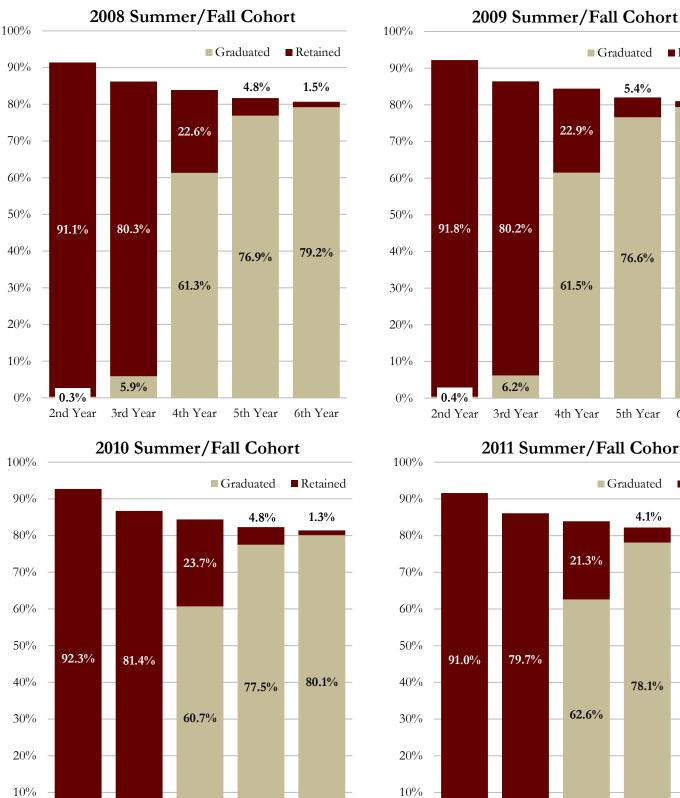
Note: The cohort consists of community/state college transfers from the fall semester and the previous summer who continue into the fall. Source: Fall Preliminary Student Instruction Files (SIFP)

<u>Year</u>		<u>2007</u>	<u>2008</u>	<u>2009</u>	<u>2010</u>	<u>2011</u>	<u>2012</u>	<u>2013</u>	<u>2014</u>	<u>2015</u>	<u>2016</u>
1 st	Number Enrolled	6,116	5,004	5,936	5,963	6,149	5,749	6,096	6,068	6,036	6,217
	Total Graduated	0	0	1	0	0	0	0	0	0	0
	Percent Graduated	0.0%	0.0%	0.0+%	0.0%	0.0%	0.0%	0.0%	0.0%	0.0%	0.0%
2 nd	Number Re-Enrolled	5,491	4,574	5,470	5,529	5,631	5,266	5,671	5,650	5,613	
	Total Graduated	16	16	24	26	34	27	36	42	33	
	Percent Graduated	0.3%	0.3%	0.4%	0.4%	0.6%	0.5%	0.6%	0.7%	0.5%	
	Number Retained	5,491	4,574	5,471	5,529	5,631	5,266	5,671	5,650	5,613	
	Percent Retained	89.8%	91.4%	92.2%	92.7%	91.6%	91.6%	93.0%	93.1%	93.0%	
3 rd	Number Re-Enrolled	5,105	4,298	5,105	5,144	5,258	4,998	5,351	5,347		
	Total Graduated	252	277	341	290	360	371	447	457		
	Percent Graduated	4.4%	5.9%	6.2%	5.3%	6.4%	6.9%	7.9%	8.2%		
	Number Retained	5,121	4,314	5,130	5,170	5,292	5,025	5,387	5,389		
	Percent Retained	83.7%	86.2%	86.4%	86.7%	86.1%	87.4%	88.4%	88.8%		
4^{th}	Number Re-Enrolled	4,709	3,903	4,644	4,715	4,767	4,508	4,772			
	Total Graduated	3,190	2,773	3,284	3,304	3,453	3,369	3,682			
	Percent Graduated	56.5%	61.3%	61.5%	60.7%	62.6%	65.5%	68.3%			
	Number Retained	4,977	4,196	5,010	5,031	5,161	4,907	5,255			
	Percent Retained	81.4%	83.9%	84.4%	84.4%	83.9%	85.4%	86.2%			
5^{th}	Number Re-Enrolled	1,417	1,022	1,218	1,289	1,206	1,045				
	Total Graduated	1,060	780	897	1,004	955	853				
	Percent Graduated	73.9%	76.9%	76.6%	77.5%	78.1%	80.4%				
	Number Retained	4,875	4,088	4,868	4,909	5,053	4,809				
	Percent Retained	79.7%	81.7%	82.0%	82.3%	82.2%	83.6%				
Adjus	sted Cohort (retention/gradu						djusted c	ohort)			
	Original Cohort	6,116	5,004	5,936	5,963	6,149					
	Allowable Exclusions*	8	11	11	6	3					
	Adjusted Cohort	6,108	4,993	5,925	5,957	6,146					
6 th	Number Re-Enrolled	286	184	254	226	206					
	Total Graduated	179	107	159	145	125					
	Percent Graduated	76.9%	79.2%	79.4%	80.1%	80.2%					
	Number Retained	4,804	4,030	4,801	4,850	5,008					
	Percent Retained	78.7%	80.7%	81.0%	81.4%	81.5%					
7 th	Number Re-Enrolled	103	70	71	78						
	Total Graduated	43	42	45	40						
	Percent Graduated	77.6%	80.0%	80.2%	80.7%						
	Number Retained	4,800	4,023	4,777	4,847						
	Percent Retained	78.6%	80.6%	80.6%	81.4%						
8^{th}	Number Re-Enrolled	54	26	39							
	Total Graduated	30	11	22							
	Percent Graduated	78.1%	80.2%	80.6%							
	Number Retained	4,794	4,021	4,790							
	Percent Retained	78.5%	80.5%	80.8%							

Retention & Graduation Rates for Full-Time FTICs

* Allowable exclusions for FTIC students include those who left to serve in the military, or any members of the original cohort who are deceased or permanently disabled

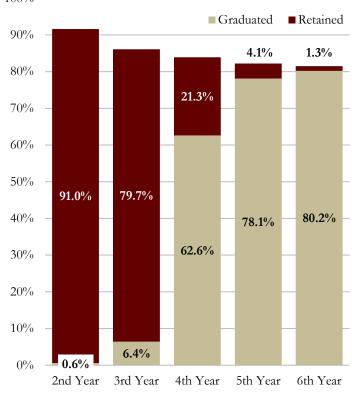
Note: The fall cohort consists of full-time, FTIC students from the fall semester and the previous summer who continue into the fall. Students are followed through the end of summer so that each year begins with fall and ends with summer semester. The number re-enrolled is the number of students from the original fall cohort that were enrolled in the fall, spring or summer semester of the year indicated. The percent graduated is cumulative. Retention includes the number who re-enrolled plus the graduates of previous years.



5.4% 1.6% 22.9% 80.2% 79.4% 76.6% 61.5% 6.2% 3rd Year 4th Year 5th Year 6th Year 2011 Summer/Fall Cohort

Retained

Graduated



Note: The fall cohort consists of full-time, FTIC students from the fall semester and the previous summer who continue into the fall.

6th Year

5th Year

Florida State University - Office of Institutional Research - ir.fsu.edu

4th Year

5.3%

3rd Year

0.4%

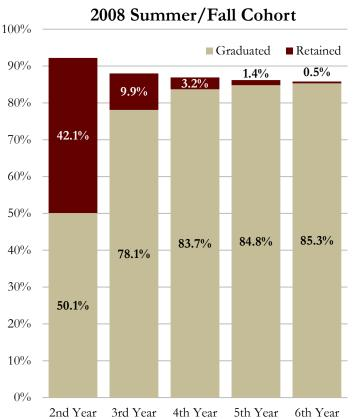
2nd Year

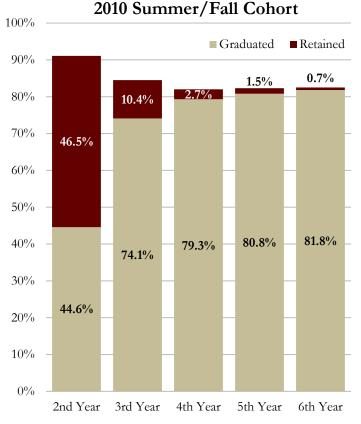
0%

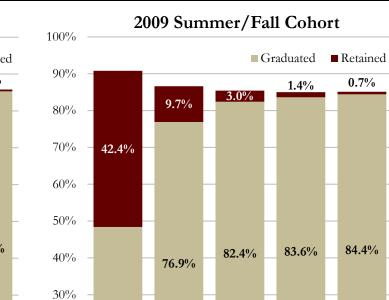
Year		<u>2007</u>	<u>2008</u>	<u>2009</u>	<u>2010</u>	<u>2011</u>	<u>2012</u>	<u>2013</u>	<u>2014</u>	<u>2015</u>	<u>2016</u>
1 st	Number Enrolled	1,132	1,237	1,656	1,570	1,557	1,378	1,484	1,408	1,308	1,518
	Total Graduated	24	28	26	26	17	18	12	10	10	10
	Percent Graduated	2.1%	2.3%	1.6%	1.7%	1.1%	1.3%	0.8%	0.7%	0.8%	0.7%
2 nd	Number Re-Enrolled	1,000	1,112	1,478	1,405	1,369	1,222	1,312	1,262	1,168	
	Total Graduated	564	592	775	674	651	593	644	675	645	
	Percent Graduated	51.9%	50.1%	48.4%	44.6%	42.9%	44.3%	44.2%	48.7%	50.1%	
	Number Retained	1,024	1,140	1,504	1,431	1,386	1,240	1,324	1,272	1,178	
	Percent Retained	90.5%	92.2%	90.8%	91.1%	89.0%	90.0%	89.2%	90.3%	90.1%	
3 rd	Number Re-Enrolled	374	468	633	626	621	559	583	511		
	Total Graduated	272	346	473	463	456	395	425	386		
	Percent Graduated	76.0%	78.1%	76.9%	74.1%	72.2%	73.0%	72.8%	76.1%		
	Number Retained	962	1,088	1,434	1,326	1,289	1,170	1,239	1,196		
	Percent Retained	85.0%	88.0%	86.6%	84.5%	82.8%	84.9%	83.5%	84.9%		
4 th	Number Re-Enrolled	93	109	141	125	139	129	132			
	Total Graduated	55	69	91	82	86	76	90			
	Percent Graduated	80.8%	83.7%	82.4%	79.3%	77.7%	78.5%	78.9%			
	Number Retained	953	1,075	1,415	1,288	1,263	1,136	1,213			
	Percent Retained	84.2%	86.9%	85.4%	82.0%	81.1%	82.4%	81.7%			
5 th	Number Re-Enrolled	32	31	42	47	40	45				
	Total Graduated	18	14	20	24	21	24				
	Percent Graduated	82.4%	84.8%	83.6%	80.8%	79.71	80.3%				
	Number Retained	947	1,066	1,407	1,292	1,250	1,128				
	Percent Retained	83.7%	86.2%	85.0%	82.3%	80.3%	81.9%				
6 th	Number Re-Enrolled	13	12	25	23	27					
	Total Graduated	3	6	13	15	12					
	Percent Graduated	82.7%	85.3%	84.4%	81.8%	79.8%					
	Number Retained	946	1,061	1,410	1,292	1,258					
	Percent Retained	83.6%	85.8%	85.1%	82.3%	80.8%					
7th	Number Re-Enrolled	12	9	9	9						
	Total Graduated	10	5	6	6						
	Percent Graduated	83.6%	85.7%	84.8%	82.2%						
	Number Retained	948	1,064	1,407	1,293						
	Percent Retained	83.7%	86.0%	85.0%	82.4%						
8 th	Number Re-Enrolled	3	4	3							
	Total Graduated	2	3	2							
	Percent Graduated	83.7%	85.9%	84.9%							
	Number Retained	949	1,064	1,407							
	Percent Retained	83.8%	86.0%	85.0%							
9 th	Number Re-Enrolled	4	1								
	Total Graduated	2	1								
	Percent Graduated	83.9%	86.0%								
	Number Retained	952	1,064								
	Percent Retained	84.1%	86.0								

Retention & Graduation Rates for Full-Time Transfers

Note: The fall cohort consists of full-time, AA transfers from the fall semester and the previous summer who continue into the fall. Students are followed through the end of summer so that each year begins with fall and ends with summer semester. The number re-enrolled is the number of students from the original fall cohort that were enrolled in the fall, spring or summer semester of the year indicated. The percent graduated is cumulative. Retention includes the number who re-enrolled plus the graduates of previous years.







48.4%

2nd Year

3rd Year

20%

10%

0%

100%

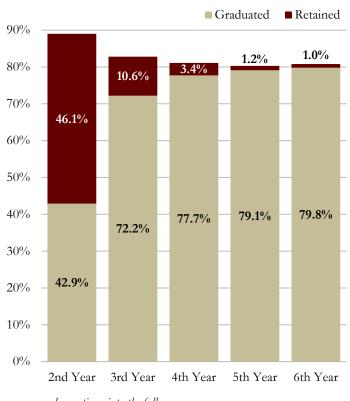
Retention & Graduation Rates for Full-Time Transfers

2011 Summer/Fall Cohort

4th Year

5th Year

6th Year



Note: The fall cohort consists of AA transfers from the fall semester and the previous summer who continue into the fall.

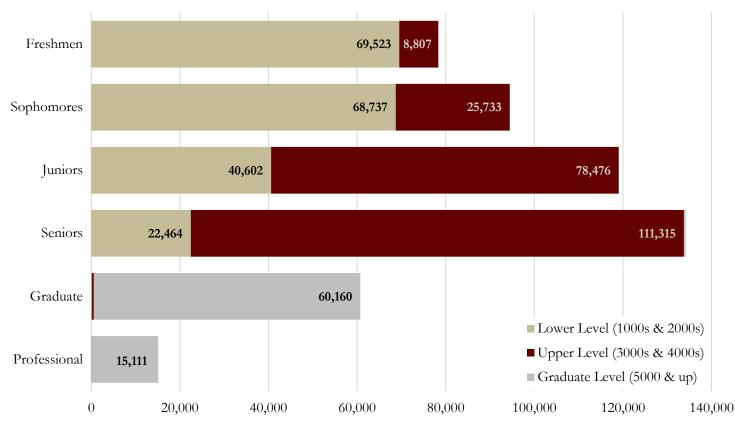
	Level of Course											
								Thesis/				
<u>Class of Student</u>	<u>Headcount</u>	1000	<u>2000</u>	<u>3000</u>	<u>4000</u>	<u>5000</u>	<u>6000+</u>	Diss	Total			
Freshman	5,708	31,218	38,305	8,050	757	0	0	0	78,330			
Sophomore	7,005	19,751	48,986	21,345	4,388	0	0	0	94,470			
Junior	9,142	10,176	30,426	53,565	24,911	24	0	0	119,102			
Senior	10,957	6,319	16,145	48,750	62,565	383	12	0	134,174			
Graduate – Masters	4,026	58	66	81	346	30,644	2,364	755	34,314			
Graduate – Specialists	104	0	0	0	0	882	186	2	1,070			
Graduate – Doctoral	2,715	4	7	12	6	11,216	5,561	8,550	25,356			
Graduate – J.D.	548	0	3	3	0	2,929	4,538	3	7,476			
Graduate – M.D.	470	0	0	0	0	0	7,641	0	7,641			
Special – High School	7	21	15	9	0	0	0	0	45			
Special – Post HS	694	1,591	2,213	1,939	795	9	11	0	6,558			
Special – Post Bacc	524	137	333	350	287	1,511	101	0	2,719			
Total	41,900	69,275	136,499	134,104	94,055	47,598	20,414	9,310	511,255			

All Student Credit Hours Produced, Fundable and Non-Fundable

Note: All fee waivers included

Source: Fall Preliminary Student Instruction File (SIFP)

Fall 2017 Student Credit Hours Produced



Fundable and Non-Fundable Hours

Note: Professional students include those seeking Medical Doctorates and Juris Doctorates.

Total Student Credit Hours by Department, Fall 2017

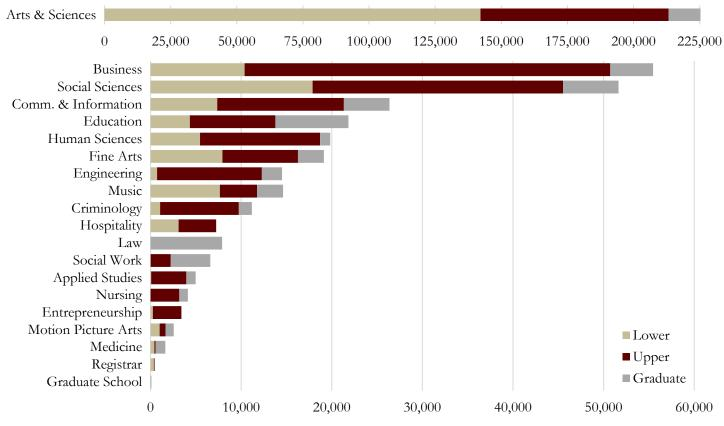
AP - College of Applied Studies	Lower 69	<u>Upper</u> 3,877	<u>Grad I</u> 1,026	<u>Grad II</u> 0	<u>Total</u> 4,972
Percent of University Student Credit Hours	0.0%+	1.4%	<i>2.9%</i>	0.0%	0.8%
APCOMM - Professional Communication	69	1,145	81	0	1,295
APNRS - Nurse Anesthesia	0	0	864	0	864
APPSS - Public Safety and Security	0	2,027	69	0	2,096
APREC - Recreation and Leisure Studies	0	705	12	0	717
AS - College of Arts & Sciences	136,950	72,911	5,518	13,272	228,651
Percent of University Student Credit Hours	66.8%	32.0%	15.4%	39.2%	45.5%
ASANT - Anthropology	2,379	1,211	213	9	3,812
ASARO - Aerospace Studies	146	195	0	0	341
ASBIO - Biological Sciences	13,723	7,116	257	1,052	22,148
ASCHM - Chemistry and Biochemistry	12,722	2,883	3	1,953	17,561
Classical Languages, Literature, & Civilization Subtotal:	3,644	4,608	253	211	8,716
ASCLS - Classics	3,168	4,590	202	163	8,123
ASCLSGK - Greek	60	3	39	42	144
ASCLSLT - Latin	416	15	12	6	449
ASCMS - Scientific Computing	162	305	87	326	880
ASCOP - Computer Science	5,268	7,608	993	630	14,499
ASENG - English	13,123	9,722	420	1,061	24,326
ASEOS - Earth, Ocean & Atmospheric Science	6,438	1,565	445	642	9,090
ASGFD - Geophysical Fluid Dynamics	0	0	0	18	18
ASHIS - History	4,944	5,570	272	566	11,352
ASHPS - History & Philosophy of Science	0	285	2	0	287
ASHUM_INT - Humanities	3,080	1,014	23	19	4,136
ASMIL - Military Science	124	225	0	0	349
Modern Languages Subtotal:	13,510	4,361	567	428	18,866
ASMLL - Modern Languages, general	57	335	177	54	623
ASMLLARA - Arabic	320	66	6	6	398
ASMLLCHI - Chinese	392	321	12	6	731
ASMLLFRE - French	2,112	735	57	117	3,021
ASMLLGER - German	776	360	80	39	1,255
ASMLLHBR - Hebrew	72	0	0	0	72
ASMLLITL - Italian	1,153	426	50	3	1,632
ASMLLJPN - Japanese	564	320	8	0	892
ASMLLPOR - Portuguese	0	105	3	9	117
ASMLLRUS - Russian	319	348	60	9	736
ASMLLSLA - Slavic	0	141	6	0	147
ASMLLSPN - Spanish	7,745	1,204	108	185	9,242
ASMOB_INT - Molecular Biophysics	0	48	12	185	245
ASMTH - Mathematics	21,632	2,261	183	901	24,977
ASPHI - Philosophy	6,198	1,728	201	445	8,572
ASPHY - Physics	8,259	829	102	1,554	10,744
ASPSY - Psychology	8,179	16,004	359	1,525	26,067
ASREL - Religion	4,835	3,663	138	517	9,153
ASTIC - Statistics	8,584	1,710	988	1,230	12,512
BU - College of Business	10,377	40,356	4,284	444	55,461
Percent of University Student Credit Hours	5.1%	17.7%	12.0%	1.3%	11.0%
BUACC - Accounting	4,776	4,006	801	66	9,649
BUBAISSC - Business Analytics, Info. Systems & Supply Chain	2,541	1,956	963	27	5,487
BUFIN - Finance	0	8,982	1,152	145	10,279
BUMAN - Management	81	8,882	168	123	9,254
BUMIS – Management Information Systems	0	0	105	3	108
BUMRK – Marketing	0	8,323	162	60	8,545
BURIR - Risk Mgmt/Ins, Real Estate & Legal Studies	2,979	8,207	933	20	12,139

CI - College of Communication and Information	<u>Lower</u> 7,359	<u>Upper</u> 13,972	<u>Grad I</u> 4,582	<u>Grad II</u> 458	<u>Total</u> 26,371
Percent of University Student Credit Hours	3.6%	6.1%	12.8%	1.4%	5.3%
CICOM - Communication	4,962	9,585	1,073	182	15,802
CICSI - Communication Disorders	1,038	1,678	1,696	79	4,491
CILIS - Information	1,359	2,709	1,813	197	6,078
CR - College of Criminology & Criminal Justice	1,053	8,693	894	544	11,184
Percent of University Student Credit Hours	0.5%	3.8%	2.5%	1.6%	2.2%
ED - College of Education	4,334	9,439	3,607	4,454	21,834
Percent of University Student Credit Hours	2.1%	4.1%	10.1%	13.2%	4.3%
EDLPS - Educational Leadership & Policy Studies	1,332	276	960	1,141	3,709
EDPLS - Educational Psychology & Learning Systems	554	1,688	916	2,601	5,759
EDSPM - Sport Mgmt. Recreational Mgmt.& Physical Ed.	1,217	3,717	810	122	5,866
EDTED - Teacher Education	1,231	3,758	921	590	6,500
EG - College of Engineering	716	11,567	867	1,356	14,506
Percent of University Student Credit Hours	0.3%	<i>5.1%</i>	2.4%	4.0%	<i>2.9%</i>
EGCBE - Chemical and Biomedical Engineering		1,985	117	187	2,289
EGCEE - Civil and Environmental Engineering	266	2,208	154	190	2,818
EGECE - Electrical and Computer Engineering	298 152	2,202	247	384	3,131
EGIND - Industrial and Manufacturing Engineering	152	1,408	45 204	239	1,844
EGMCH - Mechanical Engineering	0	3,764	304	356	4,424
ET - School of Entrepreneurship	246	3,153	0	0	3,399
Percent of University Student Credit Hours	0.1%	1.4%	0.0%	0.0%	0.7%
HP - School of Hospitality Percent of University Student Credit Hours	3,097 <i>1.5%</i>	4,134 <i>1.8%</i>	36 <i>0.1%</i>	0 0.0%	7,267 <i>1.4%</i>
VA - College of Fine Arts	7,932	8,337	2,369	487	19,125
Percent of University Student Credit Hours	3.9%	3.7%	6.6%	1.4%	3.8%
VAAED - Art Education	0	108	523	151	782
VAAHS - Art History	2,955	836	315	214	4,320
VAART - Art	1,673	3,611	306	3	5,593
VADAN - Dance	772	842	322	10	1,946
VAIND - Interior Design	444	1,130	171	0	1,745
VATHE - School of Theatre	2,088	1,810	732	109	4,739
GR - The Graduate School	0	0	3	87	90
Percent of University Student Credit Hours	0.0%	0.0%	0.0%	0.3%	0.0%+
HS - College of Human Sciences	5,457	13,255	578	537	19,827
Percent of University Student Credit Hours	2.7%	5.8%	1.6%	1.6%	3.9%
HSFCS - Family and Child Sciences	2,967	4,893	10	291	8,161
HSNES - Nutrition, Food & Exercise Science	1,756	5,293	541	246	7,836
HSRMP - Retail Merchandising & Product Development	734	3,069	27	0	3,830
LW - College of Law	0	0	520	7,377	7,897
Percent of University Student Credit Hours	0.0%	0.0%	1.5%	21.8%	1.6%
MD - College of Medicine (non-M.D.)	427	133	794	273	1,627
Percent of University Student Credit Hours	0.2%	0.1%	2.2%	0.8%	0.3%
MD - College of Medicine	135	7	99	0	241
MDHSI - Health Sciences Interdisciplinary	292	126	17	273	708
MDPHYAST – Physician Assistant	0	0	678	0	678
MP - College of Motion Picture Arts	1,002 <i>0.5%</i>	650 <i>0.3%</i>	904 <i>2.5%</i>	0 <i>0.0%</i>	2,556 <i>0.5%</i>
Percent of University Student Credit Hours					
MU - College of Music	7,651 <i>3.7%</i>	4,097 <i>1.8%</i>	1,350 <i>3.8%</i>	1,528 <i>4.5%</i>	14,626 <i>2.9%</i>
Percent of University Student Credit Hours					
NR - College of Nursing	0	3,171	155	791	4,117
Percent of University Student Credit Hours	0.0%	1.4%	0.4%	2.3%	0.8%

Florida State University - Office of Institutional Research - ir.fsu.edu

SW - College of Social Work Percent of University Student Credit Hours	<u>Lower</u> 12 <i>0.0%</i> 17,886	<u>Upper</u> 2,214 <i>1.0%</i> 27,632	<u>Grad I</u> 4,196 <i>11.7%</i> 4,060	<u>Grad II</u> 165 <i>0.5%</i> 2,072	<u>Total</u> 6,587 <i>1.3%</i> 51,650
SS - College of Social Sciences and Public Policy	-		-		
Percent of University Student Credit Hours	8.7%	12.1%	11.4%	6.1%	10.3%
SSAFA_INT - African American Studies	60	1	0	0	61
SSAST_INT – Asian Studies	0	0	0	0	0
SSDMG_INT - Demography	0	0	0	0	0
SSECO - Economics	8,970	5,568	378	612	15,528
SSGEO - Geography	2,670	2,235	375	219	5,499
SSHPR - Health Policy Research	0	0	351	0	351
SSIAF_INT - International Affairs	690	1,280	257	1	2,228
SSISS_INT - Interdisciplinary Social Science	162	510	78	0	750
SSPAD - School of Public Administration & Policy	0	5,433	1,228	300	6,961
SSPOS - Political Science	2,823	6,053	467	321	9,664
SSSOC - Sociology	2,217	5,988	161	463	8,829
SSURP - Urban & Regional Planning	294	564	765	156	1,779
RG – Registrar's Office	364	79	0	0	443
Percent of University Student Credit Hours	0.2%	0.0%	0.0%	0.0%	0.1%
UNIVERSITY TOTALS	204,932	227,670	35,743	33,845	502,190
				<u>Grad III</u>	Total
MD - College of Medicine (M.D. Instruction)				7,645	7,645

Total Student Credit Hours by Department, Fall 2017



State Fundable Student Credit Hours, Fall 2017

Source: Fall Final Student Instruction File, All Campus Online Resource: The student credit hour and FTE reports can be accessed online at http://ir.fsu.edu/sch.aspx

Student Credit Hours and Headcount by Level/Semester

Total Stud	lent Credit	Hours			Headcount Enrollments							
2012-13	Summer	Fall	Spring	Total	Annual FTE	2012-13	Summer	Fall	Spring			
Lower	57,839	197,583	183,484	438,906	14,630.2	Lower	4,286	11,586	9,517			
Upper	69,328	220,074	220,023	509,425	16,980.8	Upper	12,632	20,310	21,271			
Grad I	22,002	37,484	35,872	95,358	3,973.3	Graduate	5,615	8,139	7,780			
Grad II	17,505	34,579	33,830	85,914	3,579.8	Unclassified	1,161	1,191	1,064			
Total	166,674	489,720	473,209	1,129,603	39,164.0	Total	23,694	41,226	39,632			
Grad III	4,466	7,913	9,617	21,996	481*							
2013-14	Summer	Fall	Spring	Total	Annual FTE	2013-14	Summer	Fall	Spring			
Lower	55,109	193,646	175,876	424,631	14,154.4	Lower	4,147	12,020	9,910			
Upper	68,892	222,678	226,830	518,400	17,280.0	Upper	12,823	20,125	21,159			
Grad I	20,056	36,051	35,404	91,511	3,813.0	Graduate	5,534	8,035	7,711			
Grad II	17,661	<u>35,903</u>	33,814	87,378	3,640.8	Unclassified	977	1,131	1,025			
Total	161,718	488,278	471,924	1,121,920	38,888.1	Total	23,481	41,311	39,805			
Grad III	4,468	7,786	8,989	21,243	482*		- ,	-)-				
			·									
2014-15	Summer	Fall	Spring	Total	Annual FTE	2014-15	Summer	Fall	Spring			
Lower	55,135	196,092	179,228	430,455	14,348.5	Lower	4,591	12,024	10,224			
Upper	67,276	223,967	225,056	516,299	17,210.0	Upper	12,670	20,559	21,025			
Grad I	19,700	35,917	34,173	89,790	3,741.3	Graduate	5,347	7,967	7,559			
Grad II	<u>17,738</u>	<u>34,887</u>	<u>33,679</u>	86,304	3,596.0	Unclassified	1,068	1,187	1,093			
Total	159,849	490,863	472,136	1,122,848	38,895.7	Total	23,676	41,737	39,901			
Grad III	4,477	7,638	8,968	21,083	483*							
2015-16	Summer	Fall	Spring	Total	Annual FTE	2015-16	Summer	Fall	Spring			
Lower	59,149	198,586	184,714	442,449	14,748.3	Lower	5,107	12,441	10,157			
Upper	66,639	219,906	218,771	505,316	16,843.9	Upper	12,806	19,967	20,925			
Grad I	19,028	35,299	35,149	89,476	3,728.2	Graduate	5,174	7,814	7,606			
Grad II	<u>17,975</u>	<u>34,491</u>	<u>33,643</u>	86,109	3,587.9	Unclassified	1,076	1,205	1,114			
Total	162,791	488,282	472,277	1,123,350	38,908.2	Total	24,163	41,427	39,802			
Grad III	4,550	8,006	9,634	22,190	475*							
2016-17	Summer	Fall	Spring	Total	Annual FTE	2016-17	Summer	Fall	Spring			
Lower	59,250	205,624	183,304	448,178	14,939.3	Lower	5,160	12,454	10,042			
Upper	67,406	222,493	227,766	517,665	17,255.5	Upper	12,969	20,174	21,372			
Grad I	20,372	36,463	34,815	91,650	3,818.8	Graduate	5,272	7,926	7,582			
Grad II	18,082	34,898	32,841	85,821	3,575.9	Unclassified	1,064	1,270	1,158			
Total	165,110	499,478	478,726	1,143,314	39,589.4	Total	24,465	41,824	40,154			
Grad III	4,288	8,183	9,514	21,985	475*							
2017-18	Summer	Fall	Spring	Total	Annual FTE	2017-18	Summer	Fall	Spring			
Lower	56,987	204,932	183,741	445,660	14,855.3	Lower	4,962	12,563	10,073			
Upper	67,297	227,670	231,435	526,402	17,546.7	Upper	12,921	20,155	21,300			
Grad I	20,339	35,743	34,657	90,739	3,780.8	Graduate	5,323	7,849	7,548			
Grad II	<u>16,494</u>	33,845	32,716	83,055	3,460.6	Unclassified	1,072	1,233	<u>1,126</u>			
Total	161,117	502,190	482,549	1,145,856	39,643.5	Total	24,278	41,800	40,047			
Grad III	4,999	7,645	8,712	21,356	470*		,	,	,			

* Grad III (Medical) Annual FTE is the fall Medical Doctorate headcount.

Note: The Florida Board of Governors (BOG) changed its FTE standard and that is represented beginning with the 2016-17 FSU Fact Book, and calculated retroactively on this page. The new FTE, which is a national standard, is calculated by dividing the total annual undergraduate hours by 30 and the total annual graduate hours by 24.

Source: Final Student Instruction Files (SIF)

	<u>2011-12</u>	<u>2012-13</u>	<u>2013-14</u>	<u>2014-15</u>	<u>2015-16</u>	<u>2016-17</u>
College of Applied Studies Total	95.4	163.1	208.0	201.5	243.6	365.6
Lower	0.0 83.6	0.0 154.1	0.0 202.0	0.0 196.9	2.0 177.2	2.0 256.5
Upper Graduate	11.8	9.0	202.0 6.0	4.6	64.4	230.3 107.1
Nursing (AP)					55.5	86.5
Graduate					55.5	86.5
Public Safety	50.3	92.7	131.6	126.8	110.6	128.5
Upper Graduate	48.6 1.7	92.3 0.4	131.2 0.4	125.7 1.1	105.2 5.3	120.5 8
Communication (AP)				3.3	2.7	86.3
Lower				0.0	0.0	2.0
Upper				3.3	2.7	76.3
Graduate				0.0	0.0	8.0
Recreation & Leisure Studies	45.1 35.0	70.4 61.8	75.2 69.6	71.4 67.9	66.5 63.0	64.3 59.7
Upper Graduate	10.1	8.6	5.6	3.5	3.5	4.6
College of Arts and Sciences Total	17,007.1	16,868.4	16,860.4	17,094.0	17,122.3	17,518.7
Lower	9,675.4	9,426.2	9,422.5	9,556.4	9,922.7	10,174.1
Upper	5,397.1	5,563.5	5,484.2	5,598.2	5,262.1	5,399.3
Graduate	1,934.6	1,878.7	1,953.7	1,939.4	1,937.5	1,945.3
Arts & Sciences, Interdisciplinary			222.5	298.7	328.0	348.7
Lower			199.6	272.2	311.1	313.6
Upper			22.9	26.5	16.9	35.1
Anthropology	262.7	242.1	244.1	276.6	213.9	239.3
Lower Upper	183.7 74.1	151.9 89.8	163.1 81.0	184.3 92.3	141 72.9	152.1 78.1
Graduate	4.9	0.4	0.0	0.0	0.0	9.1
Biological Science	1,467.4	1,520.6	1,484.7	1,542.7	1,600.1	1,638.2
Lower	826.1	849.8	823.0	854.9	906.8	934.2
Upper	487.2	519.2	501.7	533.9	547.9	551.3
Graduate	154.1	151.6	160.0	153.9	145.4	152.7
Chemistry and Biochemistry	1,239.2	1,277.4	1,255.9	1,261.1	1,312.2	1,354.6
Lower	858.1 185.2	896.8 190.5	872.5 189.5	864.1 196.4	902.8 208.3	952.4 195.4
Upper Graduate	195.9	190.3	193.9	200.6	208.3	206.8
Classics Subtotal	526.6	498.7	535.0	513.7	509.0	588.4
Lower	88.4	102.8	140.1	164.5	211.8	252.7
Upper	390.6	350.3	338.7	293.5	239.0	284.2
Graduate	47.6	45.6	56.2	55.7	58.2	51.2
Classics	451.4	426.9	474.4	467.5	470.0	545.8
Lower	32.6	51.5	94.9	131.8	185.2	221.9
Upper Graduate	383.8 35.0	343.6 31.8	334.5 45.0	289.5 46.2	237.1 47.7	282.5 41.4
	18.4			9.6		
Greek Lower	18.4 10.3	16.7 7.9	13.4 6.7	9.6 3.1	7.6 2.7	7.8 2.5
Upper	1.9	2.5	1.2	1.4	0.5	0.5
Graduate	6.2	6.3	5.5	5.1	4.4	4.8
Latin	56.8	55.1	47.2	36.6	31.4	34.8
Lower	45.5	43.4	38.5	29.6	23.9	28.3
Upper Craduata	4.9	4.2	3.0 5.7	2.6	1.4	1.2
Graduate	6.4	7.5	5.7	4.4	6.1	5.3

Annual Full-Time Equivalent Enrollment	(National Standard FTE)
--	-------------------------

-						·
	<u>2011-12</u>	<u>2012-13</u>	<u>2013-14</u>	<u>2014-15</u>	<u>2015-16</u>	<u>2016-17</u>
College of Arts and Sciences (continued)						
Computer Science	937.7	952.2	975.9	1,123.9	1,078.9	1,086.1
Lower	495.2	474.0	434.5	500.1	425.6	390.4 542.4
Upper Graduate	308.4 134.1	353.9 124.3	392.9 148.5	472.0 151.8	500.2 153.1	542.4 153.3
Earth, Ocean & Atmospheric Sci.	714.7	712.8	726.6	644.7	588.2	654.0
Lower	455.4	438.7	422.2	356.0	330.6	396.9
Upper Graduate	115.2 144.1	128.4 145.7	146.7 157.7	151.1 137.6	124.1 133.5	137.3 119.8
English	2,020.3	1,960.3	1,910.0	1,862.1	2,013.8	2,092.1
Lower	1,013.0	932.6	940.9 700.6	922.3	1,144.6	1,158.1
Upper Graduate	824.0 183.3	853.3 174.4	790.6 178.5	778.5 161.3	706.6 162.6	765.7 168.3
History	1,169.7	1,130.0	1,018.6	995.9	927.4	860.6
Lower	623.7	598.6	516.8	464.6	446.6	457.1
Upper Graduate	414.8 131.2	403.4	397.1 104.7	445.9 85.4	403.6 77.2	329.5 74
		128.0				
Humanities	461.2	417.8	371.5	322.5	349.9	320.5
Lower	133.0	133.1	128.4	110.9	166.3	157.2
Upper	301.3 26.9	270.4	233.4	202.0	177.4	155.8 7.5
Graduate		14.3	9.7	9.6	6.2	
Mathematics	1,254.5	1,267.2	1,249.1	1,770.6	1,755.7	1,729.4
Lower	1,467.8	1,477.8	1,457.5	1,456.2	1,441.0	1,412.5
Upper	155.2	169.4	187.6	183.1	174.0	189.5
Graduate	147.6	144.0	128.5	131.3	140.7	127.4
Modern Languages Subtotal:	1,069.7	1,091.7	1,073.6	1,090.0	1,527.1	1,461.0
Lower	1,092.6	1,057.7	1,104.0	1,053.6	1,032.9	1,029.3
Upper	377.8	400.8	372.9	382.1	357.6	336.8
Graduate	97.6	85.1	91.3	91.4	89.7	94.9
Arabic	31.7	27.0	36.7	30.9	32.6	36.9
Lower	27.8	19.7	30.2	22.0	24.0	31.6
Upper	2.3	4.8	5.2	7.5	6.9	4.3
Graduate	1.6	2.5	1.3	1.4	1.7	1
Chinese	82.5	89.5	83.2	60.6	52.2	51.0
Lower	49.1	50.0	40.8	30.5	23.9	23.3
Upper	31.5	38.5	40.6	28.9	26.9	25.6
Graduate	1.9	1.0	1.8	1.2	1.4	2.1
French	245.4	251.7	238.3	242.9	234.2	234.8
Lower	175.6	176.4	173.5	166.9	164.7	165
Upper	49.9	57.5	47.5	61.3	50.3	52.8
Graduate	19.9	17.8	17.3	14.7	19.2	17
German	104.2	116.9	108.3	99.9	97.1	91.9
Lower	71.8	79.5	74.4	66.9	66.9	59.1
Upper	26.1	30.0	24.5	22.6	19.8	25.6
Graduate	6.3	7.4	9.4	10.4	10.4	7.2
Hebrew	10.8	16.1	9.7	7.6	9.6	4.9
Lower	10.8	11.6	9.7	7.6	9.6	4.9
Upper	0.0	4.5	0.0	0.0	0.0	0.0
Italian	180.5	168.6	168.5	149.5	131.6	126.6
Lower	137.4	124.4	120.5	106.6	92.1	85
Upper	35.3 7.8	37.9 6.3	40.2 7.8	35.7 7.2	34.7 4.8	37.1 4.5
Graduate	7.0					

	<u>2011-12</u>	<u>2012-13</u>	<u>2013-14</u>	<u>2014-15</u>	<u>2015-16</u>	<u>2016-17</u>
College of Arts and Sciences (continued)						
Modern Languages (continued)						
Japanese	87.5	84.7	81.2	71.5	73.0	61.9
Lower	56.1	55.4	52.9	45.1	43.5	40.3
Upper Graduate	29.6 1.8	28.5 0.8	27.2 1.1	25.0 1.4	28.4 1.1	21.1 0.5
Modern Languages, general	39.0	31.3	50.8	38.6	49.1	59.1
Lower	0.0 20.5	0.0	0.9	0.0	0.0	1.9
Upper Graduate	20.5 18.5	15.0 16.3	28.8 21.1	18.1 20.5	29.6 19.5	25.3 31.9
Portuguese	16.4	22.3	7.0	14.5	11.6	8.2
Lower Upper	4.1 10.7	8.4 11.5	2.7 3.6	6.7 7.2	2.0 8.8	0.0 5.9
Graduate	10.7	2.4	0.7	0.6	0.8	2.3
Russian	72.7 31.9	80.0 33.6	72.7 29.4	79.4	65.4 24.3	52.9 19.4
Lower Upper	33.6	38.8	29.4 39.0	28.0 41.2	24.3 35.5	19.4 29.4
Graduate	7.2	7.6	4.3	10.2	5.6	4.1
Slavic	9.1 9.1	10.2 9.9	12.8 12.8	14.0 13.5	16.9 16.6	11.8 11.3
Upper Graduate	9.1 0.0	0.3	0.0	0.5	0.3	0.5
Spanish	688.2	645.3	699.0	717.7	706.9	721
Lower	528.0 129.2	498.7 123.9	569.0 103.5	573.3 121.1	581.9 100.1	598.8 98.4
Upper Graduate	31.0	22.7	26.5	23.3	24.9	23.8
Philosophy Lower	476.5 264.5	381.2 183.3	455.6 263.3	490.4 294.4	587.7 407.0	666.0 488.9
Upper	204.5 161.5	165.5	203.3 144.7	294.4 149.5	407.0 129.7	400.9
Graduate	50.5	42.5	47.6	46.5	51.0	57.6
	809.8					
Physics Lower	809.8 565.8	829.5 569.5	843.5 577.1	903.4 628.2	893.9 639.7	870.6 619.2
Upper	66.3	76.1	75.1	65.4	61.5	57.8
Graduate	177.7	183.9	191.3	209.8	192.7	193.6
	1,861.4					
Psychology Lower	507.7	1,904.1 488.8	1,906.5 473.8	1,918.1 479.2	1,845.0 483.7	1,847.7 477.4
Upper	1,149.6	1,202.0	1,225.1	1,233.7	1,158.2	1,180.5
Graduate	204.1	213.3	207.6	205.2	203.1	189.8
Religion	673.1	576.2	621.5	648.2	633.9	697.9
Lower	320.5	252.7	307.5	338.0	332.6	344.7
Upper	278.9	256.8	240.9	238.7	232.0	273.4
Graduate	73.7	66.7	73.1	71.5	69.3	79.8
Scientific Computing	231.5	286.5	61.9	61.3	60.9	68.6
Lower	165.8	215.3	0.0	0.0	0.0	4.4
Upper	21.6	26.6	18.8	16.4	13.6	15.2
Graduate	44.1	44.6	43.1	44.9	47.3	49
Statistics	736.5	754.7	783.2	835.8	852.0	907.2
Lower	595.3	585.4	579.9	595.7	584.7	619.4
Upper	54.7	80.9	87.2	100.1	100.7	108.3
Graduate	86.5	88.4	116.1	140.0	166.6	179.5
Interdepartmental Programs and Institutes:						
Aerospace Studies	13.4	13.5	14.3	10.9	12.9	16.4
Lower	6.9	6.4	7.0	5.3	6.3	5.2
LOWCI			-			_

Florida State University – Office of Institutional Research – ir.fsu.edu

	<u>2011-12</u>	<u>2012-13</u>	<u>2013-14</u>	<u>2014-15</u>	<u>2015-16</u>	<u>2016-17</u>
Interdepartmental Programs and Institutes						
American and Florida Studies	0.4	0.3	0.0	0.0	0.0	0.6
Upper	0.3	0.0	0.0	0.0	0.0	0.0
Graduate	0.3	0.0	0.0	0.0	0.0	0.6
Geophysical Fluid Dynamics	5.1	8.7	11.5	11.8	11.7	5.1
Graduate	8.7	11.5	11.5	11.8	11.7	5.1
History and Philosophy of Science	9.5	14.2	13.2	17.4	18.7	18.7
Upper	14.2	12.6	12.6	16.5	17.8	18.2
Graduate	0.0	0.6	0.6	0.9	0.9	0.5
Honors	1.4	0.0	0.0	0.0	0.0	0.7
Lower	1.4	0.0	0.0	0.0	0.0	0.0
Upper	0.0	0.0	0.0	0.0	0.0	0.7
Military Science	25.3	24.6	28.8	26.9	21.1	22.5
Lower	9.6	11.3	11.3	11.9	7.6	8.4
Upper	15.0	17.5	17.5	15.0	13.5	14.1
Molecular Biophysics	25.2	26.8	33.8	30.2	27.2	24.5
Graduate	26.8	33.8	33.8	30.2	27.2	24.5
College of Business Total	4,881.6	4,881.6	4,546.0	4,471.9	4,719.4	4,830.5
Lower	1,286.7	912.0	912.0	810.9	834.2	720.8
Upper	3,103.4	3,192.2	3,192.2	3,220.1	3,392.0	3,556.6
Graduate	507.6	441.8	441.8	440.9	493.2	553.1
Accounting	840.0	803.2	803.2	831.8	845.6	874.3
Lower	419.7	385.3	385.3	394.3	393.4	395.5
Upper	336.6	348.3	348.3	347.5	362.6	371
Graduate	83.7	69.6	69.6	90.0	89.6	107.8
Business Administration	12.4	10.1	2.4	0.0	0.0	1.0
Lower	3.5	0.0	0.0	0.0	0.0	0.0
Upper	6.6	2.4	2.4	0.0	0.0	1.0
Dedman School of Hospitality	1,292.7	1,453.1	1,044.0	683.5	538.6	287.8
Lower	855.7	448.8	448.8	221.1	206.2	102.7
Upper	597.4	595.2	595.2	462.4	330.6	177.2
Graduate	0.0	0.0	0.0	0.0	1.8	7.9
		0.0	0.0			
Entrepreneurship, Strategy & Informa	tion Systems*			306.1	426.1	308.2
Lower				20.1 231.6	29.0 328.7	13.1 288.2
Upper Graduate				231.0 54.4	68.4	200.2 6.9
* Entrepreneurship, Strategy & Info. Sys. began	as a department in '	2014_15 It a	combined progra			
Finance	773.3	727.6	727.2	732.5	779.7	856.9
Upper	643.3	607.8	618.6	632.1	672.7	737.5
Graduate	130.0	119.8	108.6	100.4	107.0	119.4
Management Information Systems	0.5	0.4	0.5	0.0	0.0	0.0
Upper	0.0	0.4	0.3	0.0	0.0	0.0
Graduate	0.0	0.4	0.4	0.0	0.0	0.0
Management	880.3	800.1	817.6	577.4	593.4	736.3
Lower	7.8	7.8	13.0	1.8	2.2	2.3
Upper	744.6	679.5	708.8	524.6	538.6	669.1
Graduate	127.9	112.8	95.8	51.0	52.6	64.9
Marketing	616.3	601.8	613.9	673.4	768.5	776.3
Upper	510.4	484.1	511.0	590.6	662.8	680.4
Graduate	105.9	117.7	102.9	82.8	105.7	95.9
Risk Mgmt/ Insurance, Real Est.	515.3	464.6	537.2	667.2	767.5	829.2
Lower	0.0	0.0	64.9	173.6	203.4	207.2
Upper	432.7	391.4	407.8	431.3	496.0	537.6
Graduate	82.6	73.2	64.5	62.3	68.1	84.4

	<u>2011-12</u>	<u>2012-13</u>	<u>2013-14</u>	<u>2014-15</u>	<u>2015-16</u>	<u>2016-17</u>
College of Communication & Information Total	2,370.3	2,327.1	2,277.6	2,232.6	2,286.3	2,179.0
Lower	482.2	501.0	468.7	514.7	589.1	573.0
Upper	1,135.8	1,115.5	1,168.9	1,114.3	1,153.8	1,072.3
Graduate	752.3	710.6	640.0	603.6	543.4	533.7
Communication	1,373.9	1,358.9	1,319.1	1,317.6	1,362.7	1,275.8
Lower	385.2	403.3	360.3	391.5	448.5	462.6
Upper	828.6	794.1	809.0	784.6	784.3	692.3 120.0
Graduate	160.1	161.5	149.8	141.5	129.9	120.9
Communication Disorders	409.8	414.3	424.3	435.3	409.6	399.5
Lower Upper	81.1 114.7	82.2 117.3	86.7 127.4	92.7 120.2	91.2 121.6	67.8 130.6
Graduate	214.0	214.8	210.2	222.4	121.0	201.1
Information	586.6	553.9	534.2	479.7	514.0	503.7
Lower	15.9	15.5	21.7	479.7 30.5	49.4	42.6
Upper	192.5	204.1	232.5	209.5	247.9	249.4
Graduate	378.2	334.3	280.0	239.7	216.7	211.7
College of Criminology & Criminal Justice	975.5	968.8	1,090.5	1,037.0	1,009.9	988.7
Lower	83.9	90.2	105.4	92.5	62.1	64.9
Upper	754.4	747.0	844.5	783.4	759.5	758.7
Graduate	137.2	131.6	140.6	161.1	188.3	165.1
College of Education Total	2,076.1	2,124.8	2,109.3	2,128.4	2,017.3	1,967.3
Lower	271.2	269.5	275.0	287.6	274.6	307.1
Upper	780.1	865.7	866.3	900.0	809.7	716.6
Graduate	1,024.8	989.6	968.0	940.8	933.0	943.6
Ed. Leadership & Policy Studies	344.8	319.3	310.5	304.8	332.4	359.2
Lower	57.2	55.5	53.3	58.4	74.5	97.5
Upper Graduate	18.3 269.3	21.5 242.3	24.4 232.8	19.7 226.7	25.5 232.4	22.5 239.2
Ed. Psychology & Learning Systems Lower	567.4 47.7	563.5 47.8	550.8 47.5	583.9 54.9	552.9 38.5	542.8 40.0
Upper	111.0	118.5	121.1	152.1	138.6	131.1
Graduate	408.7	397.2	382.2	376.9	375.8	371.7
School of Teacher Education	747.6	796.6	776.0	765.4	679.8	599.4
Lower	33.4	43.7	57.5	59.0	57.3	70.0
Upper	489.2	529.3	489.3	481.5	415.3	311.7
Graduate	225.0	223.6	229.2	224.9	207.2	217.7
Sport Management	416.3	445.4	472.0	474.3	452.2	465.9
Lower	132.9	122.5	116.7	115.3	104.3	99.6
Upper	161.6	196.4	231.5	246.7	230.3	251.3
Graduate	121.8	126.5	123.8	112.3	117.6	115
College of Engineering Total	951.5	978.9	1,048.9	1,140.7	1,163.4	1,125.5
Lower	47.2	38.5	43.8	41.8	40.2	39.4
Upper Graduate	711.8 192.5	743.5 196.9	805.1 200.0	860.2 238.7	875.0 248.2	850.5 235.6
Chemical & Biomedical Engineering	91.1	114.1	142.8	171.4	178.0	188.1
Lower Upper	1.3 65.9	1.1 90.5	0.0 119.2	0.0 141.5	2.2 143.3	0 149.8
Graduate	21.4	23.9	22.5	23.6	29.9	38.3
Civil and Environmental Engineering	287.3	255.7	206.5	212.8	213.0	226.9
Lower	287.3 25.5	255.7 13.4	206.5 19.4	212.8	21 3.0 20.7	226.9 19.5
Upper	233.7	209.8	157.2	156.4	176.5	168.2
Graduate	28.1	32.5	29.9	32.6	29.7	25.3

Annual Full-Time Equivalent Enrollment	(National Standard FTE)
--	-------------------------

Annual Full-Time Equivalen	t Enrol	lment (Nation	al Stan	dard FT	'E)
College of Engineering (continued)	<u>2011-12</u>	<u>2012-13</u>	<u>2013-14</u>	<u>2014-15</u>	<u>2015-16</u>	<u>2016-17</u>
Electrical & Computer Engineering	215.0	244.0	246.6	241.1	253.0	243.5
Lower	215.0 12.4	244.0 14.9	240.0 12.6	241.1 6.2	255.0 6.3	243.5 6.4
Upper	148.2	172.4	181.9	175.8	171.8	182.1
Graduate	54.4	56.7	52.1	59.1	65.4	64.5
Industrial & Manufacturing Engineering	82.8	83.3	96.3	122.0	133.7	111.7
Lower	8.0	9.1	9.8	9.4	9.5	9.4
Upper	47.2	46.9	56.1	60.7	72.3	67.1
Graduate	27.6	27.3	30.4	51.9	29.9	57.2
Mechanical Engineering	275.3	281.8	356.7	393.4	385.7	355.3
Lower	0.0	0.0	2.0	2.4	2.9	2.7
Upper	216.8	223.9	290.7	325.8	280.1	314.3
Graduate	58.5	57.9	64.0	65.2	235.6	68.7
College of Fine Arts Total	1,350.4	1,250.7	1,238.0	1,175.6	1,242.40	1,242.4
Lower	494.7	447.9	467.8	462.0	505.1	505.1
Upper Graduate	568.1 287.6	532.4 270.4	496.3 273.9	442.8 270.8	468.4 268.0	468.4
	287.6				268.9	268.9
Art	329.7	296.4	280.3	282.2	313.7	313.7
Lower	199.5	173.3 105.7	149.0	148.9	141	141
Upper Graduate	104.2 26.0	105.7	111.0 20.3	106.0 27.3	150 22.7	150 22.7
Art Education	70.7 2.6	73.8 1.8	73.5 0.9	71.7 2.7	78.6 4.6	78.6
Upper Graduate	2.0 68.1	72.0	0.9 72.6	69.0	4.0 74	4.6 74
Art History Lower	273.3 17.6	256.0 35.6	264.6 70.9	227.0 79.3	245.6 143.3	245.6 143.3
Upper	199.5	166.4	144.3	101.2	57.2	57.2
Graduate	56.2	54.0	49.4	46.5	45.1	45.1
Dance	214.1	207.6	186.0	176.8	144.5	144.5
Lower	113.2	103.7	95.6	90.3	67.1	67.1
Upper	75.5	79.9	68.7	59.8	52.9	52.9
Graduate	25.4	24.0	21.7	26.7	24.5	24.5
Interior Design	133.4	130.9	129.1	129.3	136.2	136.2
Lower	27.6	24.9	30.0	32.6	30.2	30.2
Upper	74.2	75.9	61.6	67.4	78.6	78.6
Graduate	31.6	30.1	37.5	29.3	27.4	27.4
School of Theatre	329.2	286.0	304.5	288.6	323.8	323.8
Lower	136.8	110.4	122.3	110.9	123.5	123.5
Upper	112.1	102.7	109.8	105.7	125.1	125.1
Graduate	80.3	72.9	72.4	72.0	75.2	75.2
College of Human Sciences Total	2,042.6	1,955.8	1,914.6	1,773.4	1,693.9	1.667.2
Lower	594.0	547.2	513.8	542	489.9	468.2
Upper Graduate	1,280.3	1,237.7	1,229.1	1,083	1,073.3	1,063.4
	168.3	170.9	171.1	148.4	130.7	135.6
Family and Child Sciences	807.9	736.6	665.5	607.7	633.3	687.2
Lower Upper	320.6 435.3	295.3 385.6	272.6 345.6	293.7 278.2	254.4 341.1	258.1 389.7
Graduate	435.5 52.0	55.7	47.3	35.8	341.1	39.4
Nutrition, Food, & Exercise Science Lower	849.3 220.1	849.3 197.5	872.1 193.0	824.6 208.3	749.4 187.4	667.8 162.4
Lower Upper	537.8	197.5 557.4	193.0 577.8	208.3 521.8	187.4 473.7	162.4 414.4
				<u> </u>	4/2/	4144

	<u>2011-12</u>	<u>2012-13</u>	<u>2013-14</u>	<u>2014-15</u>	<u>2015-16</u>	<u>2016-17</u>
College of Human Sciences (continued)	<i>(</i>	• • •				
Retail Merch. & Product Development Lower	385.4 53.3	369.9 54.4	377.0 48.2	341.1 40.0	311.2 48.1	312.2 47.7
Upper	307.2	294.7	305.7	283.0	258.5	1,063.4
Graduate	24.9	20.8	23.1	18.1	4.6	135.6
College of Law	905.5	880.8	870.1	816.0	755.6	737.1
Graduate	905.5	880.8	870.1	816.0	755.6	737.1
College of Medicine Total (non-M.D.)	45.1	52.5	53.2	59.3	54.2	66.0
Lower	1.1	1.2	1.1	4.5	0.9	8.7
Upper	1.2	3.0	4.5	4.7	4.5	10.5
Graduate	42.8	48.3	47.6	50.1	48.8	46.8
College of Medicine	16.5	19.3	18.7	17.4	15.0	20.1
Lower Upper	1.1 1.2	1.2 2.0	1.1 4.5	0.9 3.5	0.9 3.6	7.3 2.7
Graduate	14.2	16.1	13.1	13.0	10.5	10.1
Health Sciences Interdisciplinary	28.6	33.2	34.5	41.9	39.2	45.9
Lower	0.0	0.0	0.0	3.6	0.0	1.4
Upper	0.0	1.0	0.0	1.2	0.9	7.8
Graduate	28.6	32.2	34.5	37.1	38.3	36.7
College of Motion Picture Arts	226.0	248.8	257.4	254.3	215.5	233.8
Lower	53.7	63.2	58.3	68.9	52.8	68
Upper Graduate	72.8 100.3	84.1 101.5	101.5 97.6	90.9 94.5	71.1 91.6	63.3 102.5
College of Music Lower	1,135.8	1,093.9	1,062.9 459.5	1,068.6 455.0	1,079.5	1,085.6 512.8
Upper	525.7 285.5	494.4 287.6	439.3 296.9	433.0 309.3	495.1 286.6	285
Graduate	324.6	311.9	306.5	304.3	297.8	287.8
College of Nursing	331.4	307.8	322.2	328.8	303.1	336.4
Upper	255.6	228.1	236.5	242.0	203.4	233.1
Graduate	75.8	79.7	85.7	86.8	99.7	103.3
College of Social Sciences & Public Policy Total	4,355.0	4,202.6	4,170.2	4,235.8	4,232.6	4,254.3
Lower	1,530.2	1,453.9	1,415.8	1,496.9	1,507.6	1,401.6
Upper	2,098.6	2,052.8	2,070.0	2,085.0	2,091.3	2,204.2
Graduate	726.2	695.9	684.4	653.9	633.7	648.5
African American Studies Lower	30.2 19.0	24.2 17.1	17.1 12.7	26.4 17.1	23.5 20.6	32.9 21.8
Upper	19.0	7.1	4.4	9.3	20.8	21.8 11.1
Asian Studies	4.4	0.5	0.7	2.8	0.8	0.1
Upper	4.4 0.6	0.3	0.4	2.6	0.0	0.0
Graduate	3.8	0.3	0.3	0.4	0.8	0.1
Demography	4.7	2.1	1.3	1.9	2.5	2.1
Graduate	4.7	2.1	1.3	1.9	2.5	2.1
Economics	1,137.5	1,144.6	1,122.9	1,191.2	1,189.5	1,159.2
Lower	666.7	666.3	654.9	683.6	690.6	642.7
Upper	387.8	381.9	371.9	418.1	410.1	419.6
Graduate	92.0	96.4	96.1	89.5	88.8	96.9
Geography	578.7	555.3	490.7	487.3	511.6	527.1
Lower Upper	286.4 230.7	256.9 232.9	239.8 190.8	277.2 159.2	278.5 175.7	262.3 190.2
Graduate	61.6	65.5	60.1	50.9	57.4	74.6
	4.1	2.6	2.9	3.9	12.0	21.1
Interdisciplinary Social/Health Sci. Graduate	4.1 4.1	2.6 2.6	2.9 2.9	3.9 3.9	12.0 12.0	21.1 21.1

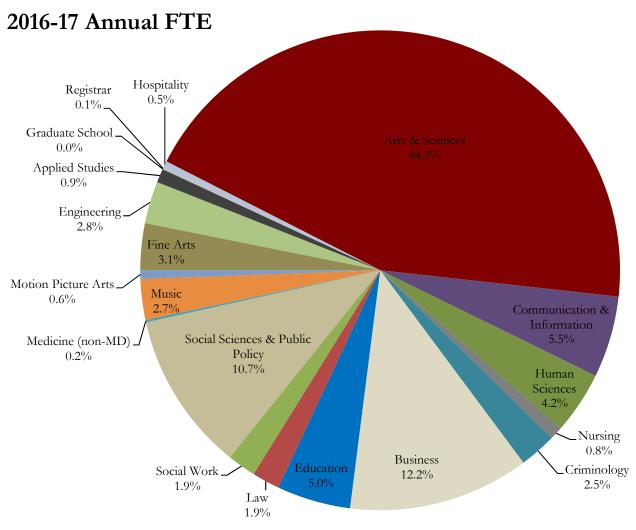
Florida State University – Office of Institutional Research – ir.fsu.edu

Annual Full-Time E	quivalent Enrollment ((National Standard FTE)
--------------------	------------------------	-------------------------

	<u>2011-12</u>	<u>2012-13</u>	<u>2013-14</u>	<u>2014-15</u>	<u>2015-16</u>	<u>2016-17</u>
College of Social Sciences & Public Policy (continued) International Affairs	73.7	94.4	93.3	156.4	169.1	172.6
Lower	0.0	0.0	0.0	5.2	32.6	33.8
Upper	80.9	101.9	111.5	126.7	112.7	116.6
Graduate	26.1	35.7	29.7	24.5	23.8	22.2
Political Science	641.2	571.8	563.1	690.3	665.6	691.0
Lower	260.6	240.5	202.6	186.1	184.1	190.3
Upper	536.4	471.4	498.5	415.1	395.9	411.2
Graduate	109.6	106.1	95.8	89.1	85.6	89.5
Russian & East European Studies	0.0	0.2	0.2	0.3	0.6	0.3
Graduate	0.0	0.2	0.2	0.3	0.6	0.3
School of Public Admin. & Policy	461.7	426.9	459.1	512.1	533.5	587.4
Upper	243.5	228.1	252.1	294.0	349.7	414.4
Graduate	218.2	198.8	207.0	218.1	183.8	173
Social Sciences, Interdisciplinary	641.2	571.8	563.1	35.6	46.2	50.6
Lower	0.0	0.0	3.5	6.1	2.4	4.5
Upper	6.7	6.5	6.0	18.6	36.1	43.2
Graduate	17.2	10.6	14.6	10.9	7.7	2.9
Sociology	641.2	571.8	563.1	912.5	874.4	831.8
Lower	259.1	240.8	248.6	262.1	261.7	221.7
Upper	545.3	562.9	572.8	580.0	538.7	537.8
Graduate	71.5	74.6	71.9	70.4	74.0	72.3
Urban and Regional Planning	641.2	571.8	563.1	215.1	203.3	178.1
Lower	38.4	32.3	53.7	59.5	37.1	24.5
Upper	64.5	59.9	61.6	61.6	69.5	60.1
Graduate	117.4	103.0	104.5	94.0	96.7	93.5
College of Social Work	822.2	842.7	843.7	832.0	795.8	762.0
Lower	7.2	10.1	8.3	0.8	0.8	0.9
Upper	264.5	262.6	272.5	262.7	223.2	200.2
Graduate	550.5	570.0	562.9	568.5	571.8	560.9
Registrar	0.0	0.0	12.2	31.0	25.9	24.2
Lower	0.0	0.0	2.7	14.6	17.4	16.4
Upper Graduate	$\begin{array}{c} 0.0 \\ 0.0 \end{array}$	$\begin{array}{c} 0.0\\ 0.0\end{array}$	9.5 0.0	16.4 0.0	8.5 0.0	7.5 0.3
	0.0	0.0	0.0	0.0	0.0	
Dedman School of Hospitality						189.4 76.3
Lower						108.6
Upper Graduate						4.5
The Graduate School	0.0	0.0	4.1	13.1	15.4	15.9
Graduate	0.0	0.0	4.1	13.1	15.4	15.9
University Totals (Non-MD)	39,572.3	39,164.4	38,889.3	38,896	38,910.2	39,589.9
	14,901.5	14,630	14,154.7	14,348.6	14,748.3	14,939.3
	16,898.6	16,981	17,280	17,209.9	16,844.1	17,255.4
Graduate	7,772.2	7,553.4	7,454.6	7,337.5	7,317.8	7,395.6

Note: A National Standard FTE is represented by 30 annual hours at the undergraduate class level; 24 annual hours at the graduate class level. *Source: Final Student Instruction Files, Total Student Credit Hours Report, All Campus*

Online Resource: The student credit hour and FTE reports can be accessed online at <u>http://ir.fsu.edu/sch.aspx</u>



College	<u>2011-12</u>	<u>2012-13</u>	<u>2013-14</u>	<u>2014-15</u>	<u>2015-16</u>	<u>2016-17</u>
College of Applied Studies	95.4	163.1	208.0	201.5	243.6	365.6
College of Arts & Sciences	17,007.1	16,868.4	16,860.4	17,094.0	17,122.3	17,518.7
College of Business	4,881.6	4,897.7	4,546.0	4,471.9	4,719.4	4,830.5
College of Communication & Information	2,370.3	2,327.1	2,277.6	2,232.6	2,286.3	2,179.0
College of Criminology & Criminal Justice	975.5	968.8	1,090.5	1,037.0	1,009.9	988.7
College of Education	2,076.1	2,124.8	2,109.3	2,128.4	2,017.3	1,967.3
College of Engineering	951.5	978.9	1,048.9	1,140.7	1,163.4	1,125.5
College of Fine Arts	1,350.4	1,250.7	1,238.0	1,175.6	1,176.5	1,242.4
Dedman School of Hospitality						189.4
The Graduate School			4.1	15.1	15.4	15.9
College of Human Sciences	2,042.6	1,955.8	1,914.6	1,773.4	1,693.9	1,667.2
College of Law	905.5	880.8	870.1	816.0	755.6	737.1
College of Medicine (non-M.D.)	45.1	52.5	53.2	59.3	54.2	66.0
College of Motion Picture Arts	226.8	248.8	257.4	254.3	215.5	233.8
College of Music	1,135.8	1,093.9	1,062.9	1,068.6	1,079.5	1,085.6
College of Nursing	331.4	307.8	322.2	328.8	303.1	336.4
College of Social Sciences & Public Policy	4,355.0	4,202.6	4,170.2	4,235.8	4,232.6	4,254.3
College of Social Work	822.2	842.7	843.7	832.0	795.8	762.0
Registrar				31.0	25.9	24.2
University Totals (Non-MD)	39,572.3	39,164.4	38,889.3	38,896.0	38,910.2	39,589.9
College of Medicine (MD Headcount)	476	481	482	483	475	475
Source: Final Students Instruction File						

Florida State University – Office of Institutional Research – ir.fsu.edu

Headcount Summaries by Academic Department

<u>College / Department</u> Applied Studies	<u>L</u> 12	FALL <u>U</u> 216	2015 <u>G</u> 59	<u>Total</u> 287	<u>L</u> 9	FALI <u>U</u> 221	L 2016 <u>G</u> 78	<u>Total</u> 308	<u>L</u> 5	FALL <u>U</u> 219	2017 <u>G</u> 81	<u>Total</u> 305
Percent of University Headcount	0.1%	1.1%	0.8%	0.7%	0.1%	1.1%	1.0%	0.7%	0.0%	1.1%	1.0%	0.7%
Public Safety & Security	4	82	0	86	4	91	0	9	2	90	0	92
Recreation, Tourism & Events	4	43	ŏ	47	0	49	ŏ	49	0	43	ŏ	43
Professional Communication	4	91	11	106	5	81	12	98	3	86	15	104
Nursing Anesthesia	0	0	48	48	0	0	66	66	0	0	66	66
0												
Arts & Sciences	3,212	5,806	1,770	10,788	3,173	5,962	1,797	10,932	3,171	6,430	1,797	10,496
Percent of University Headcount	<i>25.7%</i> 23	<i>29.1%</i> 68	22.6% 0	<i>26.0%</i> 91	25.3% 20	29.6% 77	<i>22.7%</i> 9	<i>26.1%</i> 106	24.9% 27	32.0% 60	<i>22.9%</i> 19	<i>25.1%</i> 106
Anthropology Biological Science	1,163	996	105	2,264	1,163	1011	112	2,286	922	1,012	109	2,043
Chemistry & Biochemistry	238	322	162	722	214	308	157	2,200 679	193	298	164	655
Classics	230	31	43	82	21 4 9	27	45	81	5	270	41	67
Computer Science	255	601	144	1,000	286	702	158	1,146	308	711	168	1,187
Earth, Ocean & Atmos. Science	127	260	146	533	143	265	130	539	142	289	100	558
English	315	200 941	171	1,427	292	203 982	166	1,440	272	838	160	1,270
Geophysical Fluid Dynamics	0	0	12	1,427	0	0	6	6	0	0.50	6	6
History	72	262	83	417	67	208	82	357	61	206	82	349
History & Philosophy of Sci.	0	0	2	2	07	200	1	1	0	200	4	4
Interdisciplinary Humanities	52	256	8	316	62	274	7	343	57	237	9	303
Mathematics	173	311	156	640	155	322	152	629	146	305	121	572
Modern Languages	35	142	73	250	28	140	77	245	270	772	74	214
Molecular Biophysics	0	0	18	18	0	0	19	19	270	0	18	18
Neuroscience (Biology or Psych.)	Ő	Ő	1	10	Ő	Ő	1	1	Ő	Ő	34	34
Philosophy	19	88	48	155	21	84	56	161	33	78	59	170
Physics	65	106	156	327	68	109	147	324	72	100	142	314
Psychology	630	1,267	161	2,058	604	1,312	163	2,079	622	1,368	147	2,137
Religion	7	48	66	121	4	33	77	114	4	21	70	95
Scientific Computing	3	13	42	58	11	11	40	62	14	15	39	68
Sec. Science / Math Teaching	0	0	6	6	0	0	5	5	0	0	4	4
Statistics	22	65	167	254	21	73	186	280	20	85	200	305
Women's Studies	5	29	0	34	5	24	0	29	3	14	0	17
Business	2,336	3,453	536	6,325	2,349	3,637	623	6,609	2,234	3,488	652	6,374
Percent of University Headcount	2,330 18.7%	17.3%	<i>6.9%</i>	15.3%	2,349 18.7%	18.1%	025 7.9%	15.8%	17.6%	<i>17.4%</i>	8.3%	15.2%
Accounting	157	539	73	769	256	515	96	867	330	421	96	847
Business Administration (PC)	0	59	0	59	0	52	0	52	6	79	0	85
Business Administration (MBA)	0	0	261	261	0	0	298	298	101	54	357	512
Business Administration (PhD)	0	0	43	43	0	0	46	46	0	0	45	45
Business Analytics, Info. Systems,												
Supply Chain	0	0	0	0	0	0	0	0	140	209	47	396
Entrepreneurship, Strat., Info. Sys.	101	160	31	292	172	196	39	407		Moved to 1	BAISSC	
Finance	352	924	32	1,308	636	1,041	34	1,711	699	1,123	24	1,846
Hospitality Administration	178	416	0	594	129	340	0	469	1	85	0	86
Management	201	349	44	594	292	397	1	690	332	399	69	800
Marketing	267	694	52	1,013	437	777	49	1,263	499	812	14	1,325
Risk Mgmt/Insurance, Real												
Estate and Legal Studies	30	169	0	199	88	263	60	411	126	306	0	432
Business, NFA	1,050	143	0	1,193	339	56	0	395		Dispersed	d Above	
Communication & Information	694	1,019	599	2,312	621	1,049	592	2,262	617	1,020	605	2,242
Percent of University Headcount	5.6%	5.1%	7.7%	5.6%	5.0%	5.2%	7.5%	_,_ 0 <u>_</u> 5.4%	4.9%	5.1%	7.7%	5.4%
Communication	267	503	143	913	38	532	143	713	447	534	151	1,132
Communication Disorders	207 94	160	136	390	96	165	141	402	88	164	147	399
Communication, NFA	241	6	0	247	414	105	0	426	00	Dispersed		577
Information Studies	92	350	320	762	73	340	308	420 721	82	322	307	711
		550			15	340			62	544		
Criminology & Criminal Justice	494	1,160	252	1,906	527	1,167	240	1,934	522	1,178	218	1,918
Percent of University Headcount	<i>4.0%</i>	<i>5.8%</i>	<i>3.2%</i>	<i>4.6%</i>	<i>4.2%</i>	<i>5.8%</i>	<i>3.0%</i>	<i>4.6%</i>	<i>4.1%</i>	<i>5.9%</i>	<i>2.8%</i>	<i>4.6%</i>
Criminology & Crim. Justice	494	1,160	252	1,906	527	1,167	240	1,934	522	1,178	218	1,918

KEY: L - Undergraduate Lower; U - Undergraduate Upper; G - Graduate; NFA - Not Formally Admitted

Headcount Summaries by Academic Department

<u>College / Department</u> Education <i>Percent of University Headcount</i> Ed. Psych. & Learning Systems	L 360 2.9% 0	FALI <u>U</u> 657 3.3% 0	L 2015 <u>G</u> 1,010 <i>12.9%</i> 336	<u>Total</u> 2,027 4.9% 336	<u>L</u> 352 2.8% 0	FALL <u>U</u> 574 <i>2.9%</i> 0	. 2016 <u>G</u> 1,027 <i>13.0%</i> 291	<u>Total</u> 1,953 4.7% 291	L 365 2.9% 0	FALI <u>U</u> 537 2.7% 0	2017 <u>G</u> 929 <i>11.8%</i> 347	<u>Total</u> 1,831 4.4% 347
Sport Management, Recreation Mgmt. & Physical Education Ed. Leadership & Policy Studies School of Teacher Education	162 0 198	227 0 430	138 256 280	527 256 908	162 0 190	216 0 358	121 291 257	499 291 805	164 0 201	251 0 286	106 279 197	521 279 684
Engineering	674	1,228	296	2,198	649	1,212	283	2,144	690	1,215	277	2,182
<i>Percent of University Headcount</i>	5.4%	6.2%	3.8%	5.3%	<i>5.2%</i>	6.0%	3.6%	5.1%	5.4%	6.0%	3.5%	5.2%
Mechanical Engineering	196	364	73	633	203	374	71	648	226	368	80	674
Civil & Environmental Eng.	138	254	42	434	122	251	47	420	125	263	50	438
Chemical & Biomedical Eng.	163	263	36	462	166	248	41	455	189	241	38	468
Industrial & Manufacturing Eng.	49	96	63	208	46	106	39	191	48	112	34	194
Electrical & Computer Eng.	111	250	82	443	105	233	85	423	102	231	75	408
Engineering, NFA	17	1	0	18	7	0	0	7	0	0	0	0
Moran School of Entrepreneurship Percent of University Headcount									61 <i>0.5%</i>	46 <i>0.2%</i>	0 0.0%	107 <i>0.3%</i>
Fine Arts	333	674	298	1,305	364	635	297	1,296	377	600	306	1,283
<i>Percent of University Headcount</i>	2.7%	3.4%	3.8%	<i>3.1%</i>	<i>2.9%</i>	<i>3.2%</i>	3.7%	<i>3.1%</i>	3.0%	3.0%	3.9%	<i>3.1%</i>
Art	98	319	31	448	116	292	31	439	98	255	30	383
Art Education	0	0	74	74	0	0	79	79	0	0	85	85
Art History	17	60	53	130	22	46	53	121	21	45	59	125
Dance	37	35	24	96	41	36	27	104	39	46	27	112
Interior Design	71	103	32	206	76	95	25	196	88	102	19	209
Theatre	110	157	84	351	109	166	82	357	131	152	86	369
The Graduate School	0	0	19	19	0	0	19	19	0	0	19	19
Percent of University Headcount	0.0%	0.0%	<i>0.2%</i>	0.0+%	0.0%	0.0%	<i>0.2%</i>	0.0+%	0.0%	0.0%	<i>0.2%</i>	<i>0.0%</i>
Dedman School of Hospitality Percent of University Headcount									137 1.1%	272 1.4%	0 0.0%	409 1.0%
Human Sciences Percent of University Headcount Retail Merch./Product Dev. Nutrition, Food & Exercise Science Family & Child Sciences	1,097 <i>8.8%</i> 154 762 181	1,713 <i>8.6%</i> 330 974 409	139 <i>1.8%</i> 6 97 36	2,949 <i>7.1%</i> 490 1,833 626	972 <i>7.8%</i> 155 677 140	1,653 <i>8.2%</i> 455 865 333	138 <i>1.7%</i> 33 99 6	2,763 <i>6.6%</i> 643 1,641 479	747 <i>5.9%</i> 126 443 178	1,619 <i>8.1%</i> 326 828 465	122 1.6% 3 91 28	2,488 <i>5.9%</i> 455 1,362 671
Law Percent of University Headcount	0 0.0%	0 0 0.0%	614 7.9%	614 <i>1.5%</i>	0 0.0%	0 0.0%	600 7.6%	600 1.4%	0 0.0%	0 0.0%	605 7. <i>7%</i>	605 1.4%
Medicine	0	0	532	532	108	11	526	645	660	106	564	1,330
<i>Percent of University Headcount</i>	0.0%	0.0%	6.8%	<i>1.3%</i>	<i>0.9%</i>	0.1%	<i>6.6%</i>	<i>1.5%</i>	<i>5.2%</i>	<i>0.5%</i>	7.2%	<i>3.2%</i>
Health Sciences Interdisc.	0	0	49	49	108	11	40	159	660	106	43	809
Medicine	0	0	483	483	0	0	486	486	0	0	521	521
Motion Picture Arts	38	74	63	175	42	63	70	175	36	66	67	169
Percent of University Headcount	<i>0.3%</i>	<i>0.4%</i>	0.8%	<i>0.4%</i>	<i>0.3%</i>	<i>0.3%</i>	<i>0.9%</i>	<i>0.4%</i>	<i>0.3%</i>	0.3%	<i>0.9%</i>	<i>0.4%</i>
Music	263	443	345	1,051	263	408	325	996	275	412	332	1,019
<i>Percent of University Headcount</i>	2.1%	<i>2.2%</i>	<i>4.4%</i>	<i>2.5%</i>	<i>2.1%</i>	2.0%	4.1%	<i>2.4%</i>	<i>2.2%</i>	<i>2.0%</i>	4.2%	<i>2.4%</i>
Music	206	305	339	850	236	339	323	898	253	346	325	924
Music, Liberal Studies	57	138	6	201	27	69	2	98	22	66	7	95
Nursing	286	172	95	553	422	210	101	733	466	220	95	781
Percent of University Headcount	<i>2.3%</i>	<i>0.9%</i>	<i>1.2%</i>	<i>1.3%</i>	<i>3.4%</i>	<i>1.0%</i>	<i>1.3%</i>	<i>1.8%</i>	<i>3.7%</i>	<i>1.1%</i>	<i>1.2%</i>	<i>1.9%</i>
Social Sciences & Public Policy	1,080	3,077	649	4,806	1,149	3,085	675	4,909	1,109	3,128	647	4,884
<i>Percent of University Headcount</i>	<i>8.6%</i>	<i>15.4%</i>	<i>8.3%</i>	<i>11.6%</i>	<i>9.2%</i>	<i>15.3%</i>	<i>8.5%</i>	<i>11.7%</i>	<i>8.7%</i>	<i>15.6%</i>	<i>8.2%</i>	<i>11.7%</i>
African American Studies	3	6	0	9	3	8	0	11	3	7	0	10
Asian Studies	1	19	11	31	4	8	5	17	4	11	5	20
KEY: L – Undergraduate Lower; U -	1					-	-				5	20

Florida State University – Office of Institutional Research – ir.fsu.edu

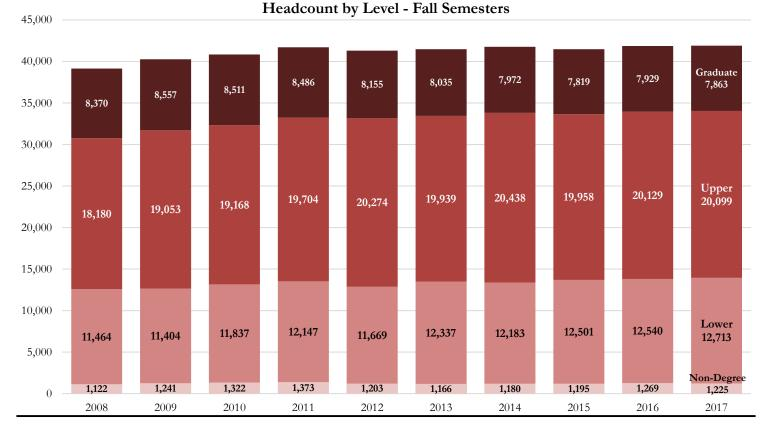
Headcount Summaries by Academic Department

		FALL	2015		l	FALL	2016		1	FALI	L 2017	
College / Department	\underline{L}	U	<u><u>G</u></u>	Total	L	U	<u>G</u>	Total	<u>L</u>	<u>U</u>	<u><u>G</u></u>	Total
Social Sciences & Public Policy (co									_		_	
Demography	0	0	6	6	0	0	8	8	0	0	9	9
Economics	193	465	65	723	194	493	79	766	171	532	82	785
Geography	45	224	55	324	38	188	70	296	28	153	60	241
International Affairs	309	720	58	1,087	325	687	57	1,069	298	680	64	1,042
Latin American/Caribbean Study	1	10	0	11	2	7	0	9	2	6	0	8
Political Science	377	644	86	1,107	423	675	83	1,181	489	738	76	1,303
School of Public Admin./Policy	0	0	161	161	0	0	145	145	0	0	129	129
Public Health	0	0	55	55	0	0	73	73	0	0	80	80
Russian & E. European Studies	0	3	4	7	0	2	4	6	1	1	7	9
Social Science	109	649	0	758	126	683	0	809	79	672	0	751
Sociology	42	337	63	442	34	334	61	429	34	328	55	417
Urban & Regional Planning	0	0	85	85	0	0	90	90	0	0	80	80
Social Work	86	211	543	840	62	197	538	797	59	157	547	763
Percent of University Headcount	0.7%	1.1%	6.9%	2.0%	0.5%	1.0%	6.8%	<i>1.9%</i>	0.5%	0.8%	7.0%	1.8%
Undergraduate Studies Percent of University Headcount	1,536 <i>12.3%</i>	55 <i>0.3%</i>	0 0.0%	1,591 <i>3.8%</i>	1,478 <i>11.8%</i>	45 <i>0.2%</i>	0 0.0%	1,523 <i>3.6%</i>	1,426 <i>11.2%</i>	72 0.4%	0 0.0%	1,498 <i>3.6%</i>
Total Degree Seeking Percent of University Headcount	12,501 <i>100.0%</i>	19,958 <i>100.0%</i>	7,819 <i>100.0%</i>	40,278 <i>97.1%</i>	12,540 <i>100.0%</i>	20,129 <i>100.0%</i>	7,929 100.0%	40,598 <i>97.0%</i>	12,713 <i>100.0%</i>	20,099 <i>100.0%</i>	7,863 <i>100.0%</i>	40,675 <i>97.1%</i>
9200-Non-degree seeking Percent of University Headcount	0 0.0%	0 0.0%	0 0.0%	1,195 2.9%	0 0.0%	0 0.0%	0 0.0%	1,269 2.9%	0 0.0%	0 0.0%	0 0.0%	1,225 2.9%
University Totals	12,501	19,958	7,819	41,473	12,540	20,129	7,929	41,867	12,713	20,099	7,863	41,900

KEY: L - Undergraduate Lower; U - Undergraduate Upper; G - Graduate; NFA - Not Formally Admitted

Source: Fall Preliminary Student Instruction Files (SIFP)

Online Resource: The headcount reports can be accessed online at: <u>http://ir.fsu.edu/enrollment.aspx</u>



52-Students

Florida State University - Office of Institutional Research - ir.fsu.edu

Headcount Summaries by College, Fall Semesters

Degree Sought	<u>Fall 2013</u>	<u>Fall 2014</u>	<u>Fall 2015</u>	<u>Fall 2016</u>	<u>Fall 2017</u>	% Change 2013 to 2017
University Totals	41,301	41,477	41,773	41,867	41,900	1.5%
Bachelor's - Low		12,183	12,501	12,540	12,713	3.0%
Bachelor's - Upp		20,438	19,958	20,129	20,099	0.8%
Master's	4,045	4,020	3,892	4,003	4,026	-0.5%
Specialist's	114	99	123	129	104	-8.8%
Doctoral	2,688	2,726	2,725	2,748	2,715	1.0%
Juris Doctoral	707	645	596	574	548	-22.5%
Medical Doctora		482	483	475	470	-2.3%
Unclassified	1,166	1,180	1,195	1,269	1,225	5.1%
College of Applied Studies	129	299	285	308	305	136.4%
Bachelor's - Low	ver 3	34	27	9	5	66.7%
Bachelor's - Upp	er 126	253	248	221	219	73.8%
Master's	0	12	10	78	81	N/A
College of Arts & Sciences	10,593	10,696	10,959	10,932	10,496	-0.9%
Bachelor's - Low		3,143	3,187	3,173	3,171	5.7%
Bachelor's - Upp		5,804	5,997	5,962	6,430	9.8%
Master's	500	485	509	517	531	6.2%
Doctoral	1,236	1,264	1,266	1,280	1,266	2.4%
College of Business	5,822	5,755	5,999	6,609	6,374	9.5%
Bachelor's - Low		2,099	2,182	2,349	2,234	15.7%
Bachelor's - Upp		3,141	3,337	3,637	3,488	5.4%
Master's	524	456	424	577	607	15.8%
Doctoral	59	59	56	46	45	-23.7%
College of Communication & In		2,479	2,466	2,262	2,242	-11.4%
Bachelor's – Lov		723	751	621	617	-5.2%
Bachelor's – Upp		1,003	1,020	1,049	1,020	-4.2%
Master's	711	654	607	529	534	-24.9%
Specialist's	10	12	7	6	3	-70.0%
Doctoral	94	87	81	57	68	-27.7%
College of Criminology & Crimin		1,915	1,895	1,934	1,918	5.8%
Bachelor's - Low		512	451	527	522	13.2% -0.3%
Bachelor's - Upp Master's	er 1,181 106	1,217 118	1,227 142	1,167 165	1,178 155	-0.5% 46.2%
Doctoral	64	68	75	75	63	-1.6%
		08	/5	/3	03	
Moran School of Entrepreneursh					107	N/A
Bachelor's - Low					61	N/A
Bachelor's - Upp	er				46	N/A
College of Education	2,187	2,127	2,118	1,953	1,831	-16.3%
Bachelor's – Lov		414	398	352	365	-15.1%
Bachelor's – Upp		648	671	574	537	-22.3%
Master's	615	567	554	486	416	-32.4%
Specialist's	92	102	91	123	101	9.8%
Doctoral	359	396	404	418	412	14.8%
College of Engineering	2,051	2,183	2,268	2,144	2,182	6.4%
Bachelor's - Low		772	728	649	690	1.0%
Bachelor's - Upp		1,165	1,245	1,212	1,215	8.2%
Master's	115	110	134	116	107	-7.0%
Doctoral	130	136	161	167	170	30.8%
College of Fine Arts	1,479	1,419	1,342	1,296	1,283	-13.3%
Bachelor's - Low Bachelor's - Upp		363 753	320 714	364	377 600	-1.3%
Bachelor's - Upp Mastar's		753	714	635	600 235	-24.6%
Master's Specialist's	238 0	238 0	242 1	233 0	235 0	-1.3% N/A
Specialist's					71	N/A 12.7%
Doctoral	63	65	65	64	/ 1	12./%

Degree Sought	<u>Fall 2013</u>	<u>Fall 2014</u>	<u>Fall 2015</u>	<u>Fall 2016</u>	<u>Fall 2017</u>	% Change 2013 to 2017
Dedman School of Hospitality						N/A
Bachelor's - Lower					137	N/A
Bachelor's - Upper					272	N/A
College of Human Sciences	3,280	2,972	2,949	2,763	2,488	-24.1%
Bachelor's - Lower	1,218	1,023	1,097	972	747	-38.7%
Bachelor's - Upper	1,888	1,790	1,713	1,653	1,619	-14.2%
Master's	110	100	85	75	64	-41.8%
Doctoral	64	59	54	63	58	-9.4%
The Graduate School	16	18	19	19	19	18.8%
Master's	2	1	2	1	1	-50.0%
Doctoral	14	17	17	18	18	28.6%
College of Law	709	665	614	600	605	-14.7%
Master's	2	20	18	26	57	2750.0%
Juris Doctoral	707	645	596	574	548	-22.5%
College of Medicine	527	527	532	645	1,330	152.4%
Bachelor's – Lower				108	660	N/A
Bachelor's – Upper				11	106	N/A
Master's	12	13	12	12	51	325.0%
Doctoral	34	32	37	39	43	26.5%
Medical Doctoral	481	482	483	475	470	-2.3%
College of Motion Picture Arts	211	215	175	175	169	-19.9%
Bachelor's – Lower	46	46	38	42	36	-21.7%
Bachelor's – Upper	104	106	74	63	66	-36.5%
Master's	61	63	63	70	67	9.8%
College of Music	1,141	1,082	1,051	996	1,019	-10.7%
Bachelor's - Lower	280	267	263	263	275	-1.8%
Bachelor's - Upper	467	443	443	408	412	-11.8%
Master's	222	195	171	150	167	-24.8%
Doctoral	172	177	174	175	165	-4.1%
College of Nursing	406	388	553	733	781	92.4%
Bachelor's - Lower	94	90	286	422	466	395.7%
Bachelor's - Upper	227	217	172	210	220	-3.1%
Master's	21	18	20	23	17	-19.0%
Doctoral	64	63	75	78	78	21.9%
College of Social Sciences & Public Policy	4,692	4,789	4,806	4,909	4,884	4.1%
Bachelor's - Lower	1,030	1,017	1,080	1,149	1,109	7.7%
Bachelor's - Upper	2,945	3,076	3,077	3,085	3,128	6.2%
Master's	477	454	419	434	415	-13.0%
Doctoral	240	242	230	241	232	-3.3%
College of Social Work	842	917	840	797	763	-9.4%
Bachelor's - Lower	84	91	86	62	59	-29.8%
Bachelor's - Upper	235	264	211	197	157	-33.2%
Master's	498	534	518	511	521	4.6%
Doctoral	25	28	25	27	26	4.0%
Special/Undecided	2,780	2,868	2,786	2,792	2,723	-2.1%
Bachelor's - Lower	1,525	1,605	1,536	1,478	1,426	-6.5%
Bachelor's - Upper	89	83	55	45	72	-19.1%
Unclassified	1,166	1,180	1,195	1,269	1,225	5.1%

Headcount Summaries by College, Fall Semesters

Source: Fall Preliminary Student Instruction Files (SIFP)

CIP Code - Degree Program	Bachelor's	Master's	Doctoral	<u>Specialist</u>	<u>JD</u>	<u>MD</u>	<u>Total</u>
University Totals	8,611	2,076	417	58	213	116	11,491
College of Applied Studies	76	29	0	0	0	0	105
Percent of All University Degrees	0.009%	0.014%	0.0%	0.0%	0.0%	0.0%	0.009%
090900 - Professional Communication	33	5	0	0	0	0	38
310301 - Rec. & Leisure Services Admin.	18	0	0	0	0	0	18
430107 - Public Safety and Security	25	0	0	0	0	0	25
513804 – Nursing Anesthesia	0	24	0	0	0	0	24
College of Arts & Sciences	2,203	292	181	0	0	0	2,676
Percent of All University Degrees	25.6%	14.1%	43.4%	0.0%	0.0%	0.0%	23.3%
030104 - Environmental Science	68	0	0	0	0	0	68
050108 - Middle Eastern Studies	3	0	0	0	0	0	3
050126 - Italian Studies	0	2	0	0	0	0	2
110101 - Computer & Information Science	127	39	5	0	0	0	171
131205 - Science Teaching	0	3 0	0 0	0 0	0 0	0	3 34
160399 - East Asian Languages & Cultures 160400 - Slavic	34 0	3	0	0	0	0	34
160400 - Slavic 160402 - Russian	5	0	0	0	0	0	5
160501 - German	3	3	0	0	0	0	6
160901 - French	18	4	0	0	Ő	0	22
160902 - Italian	3	0	ŏ	Ő	Ő	Ő	3
160905 - Spanish	17	7	2	0	0	0	26
161200 - Classics	10	6	6	0	0	0	22
161203 - Latin	0	1	0	0	0	0	1
230101 - English	393	14	28	0	0	0	435
231302 - Creative Writing	0	5	0	0	0	0	5
240103 - Humanities	114	0	3	0	0	0	117
260101 - Biological Sciences	372	8	7	0	0	0	387
260202 - Biochemistry	37	0	0	0	0	0	37
260206 - Molecular Biophysics	0	0	5	0	0	0	5
261102 - Biostatistics 261104 - Computational Riology	0	2 0	2 0	0 0	0 0	0	4
261104 - Computational Biology 261104 - Computational Biology (Comp. Sci.)	4	0	0	0	0	0	4
261501 - Neuroscience (Biological Sciences)	4	0	0	0	0	0	4
261501 - Neuroscience (Psychology)	0	0	2	0	0	0	2
270101 - Mathematics	59	24	16	0	0	0	99
270501 - Statistics	26	36	9	Ő	Ő	Ő	71
303001 - Computational Science	3	6	3	0	0	0	12
380101 - Philosophy	21	5	4	0	0	0	30
380201 - Religion	25	5	3	0	0	0	33
400401 - Meteorology	14	9	5	0	0	0	28
400501 - Chemistry	34	42	19	0	0	0	95
400599 - Chemical Science	19	0	0	0	0	0	19
400601 - Geological Sciences	17	0	2	0	0	0	19
400607 - Oceanography	0	4	4	0	0	0	8
400801 - Physics	33	11	26	0	0	0	70
400899 - Physics, Interdisciplinary 409999 - Geophysical Fluid Dynamics	4 0	0 0	0 3	0 0	0 0	0 0	4
409999 - Geophysical Fluid Dynamics 420101 - Psychology	568	35	20	0	0	0	3 623
430116 - Computer Criminology	11	1	20	0	0	0	12
450201 - Anthropology	24	0	0	0	0	0	24
521304 - Actuarial Science	36	Ő	0	0	Ő	0	36
540101 - History	101	14	6	Ő	Ő	0	121
College of Business	1,707	268	9	0	0	0	1,984
Percent of All University Degrees	19.8%	12.9%	2.2%	0.0%	0.0%	0.0%	1,904
520101 - Business Administration	19.870 60	12.970	2.2 /0 9	0.070	0.070	0.070	17.570
520201 - Management	192	3	0	0	0	0	195
520301 - Accounting	221	59	0	0	0	0	280
520801 - Finance	478	36	Ő	Ő	Ő	Ő	514
520901 - Hospitality Administration	175	0	0	0	0	0	175
521201 - Management Information Systems	58	4	0	0	0	0	62
521401 - Marketing	406	34	0	0	0	0	440
521501 - Real Estate	40	0	0	0	0	0	40
521701 - Risk Management - Insurance	77	21	0	0	0	0	98

Degrees Awarded by Program: 2016-17 (Summer, Fall, Spring)

CIR Code Decrea Brooms	Da al11	Maataul	Destand	Smool-11-4	TD	MD	71
<u>CIP Code - Degree Program</u> College of Communication and Information	<u>Bachelor's</u> 552	<u>Master's</u> 224	<u>Doctoral</u> 12	<u>Specialist</u> 2	<u>JD</u> 0	<u>MD</u> 0	<u>Total</u> 790
Percent of All University Degrees	552 6.4%	224 10.8%	12 2.9%	<i>3.4%</i>	0.0%	0.0%	6.9%
090702 - Media/Communication Studies	199	20	2.970 0	J.4 70 0	0.070	0.070 0	219
090900 - Professional Communication	72	20 39	0	0	0	0	111
090199 - Communication	0	0	5	0	0	0	5
110103 - Information Technology	196	21	0	0	0	0	217
250101 - Library & Information Studies	0	87	7	2	0	0	96
510204 - Communication Sciences & Disorders	85	57	0	0	0	0	142
College of Criminology & Criminal Justice	479	83	3	0	0	0	565
Percent of All University Degrees	5.6%	4.0%	0.7%	0.0%	0.0%	0.0%	4.9%
430104 - Criminology	468	83	3	0	0	0	554
430116 - Computer Criminology	11	0	0	0	0	0	11
College of Education	301	283	50	56	0	0	690
Percent of All University Degrees	3.5%	13.6%	12.0%	<i>96.6%</i>	0.0%	0.0%	6.0%
130301 - Curriculum and Instruction	0	95	7	1	0	0	103
130401 - Educational Leadership/Administration	0	15	4	17	0	0	36
130406 - Higher Education	0	28	2	1	0	0	30
130501 - Instructional Systems	0	29	7	1	0	0	37
130603 - Measurement & Statistics	0	3	3	0	0	0	6
130901 - Foundations of Education	0	6	4	0	0	0	10
131001 - Special Education	26	0	0	0	0	0	26
131009 - Visual Disabilities	18	0	0	0	0	0	18
131101 - Counseling & Human Systems	0	37	10	37	0	0	84
131202 - Elementary Education	69	0	0	0	0	0	69
131210 - Early Childhood Education	26	0	0	0	0	0	26
131305 - English Education	28	0	0	0	0	0	28
131317 - Social Science Education	30	0	0	0	0	0	30
310504 - Sport Management	104	59	6	0	0	0	169
422806 - Educational Psychology	0	11	7	0	0	0	18
College of Engineering	363	69	27	0	0	0	459
Percent of All University Degrees	4.2%	3.3%	6.5%	0.0%	0.0%	0.0%	4.0%
140501 - Biomedical Engineering	0	1	2	0	0	0	3
140701 - Chemical Engineering	62	7	6	0	0	0	75
140801 - Civil Engineering	87	10	2	0	0	0	99
140901 - Computer Engineering	33	0	0	0	0	0	33
141001 - Electrical Engineering	60	18	8	0	0	0	86
141901 - Mechanical Engineering	89	13	3	0	0	0	105
143501 - Industrial Engineering	32	20	6	0	0	0	58
College of Fine Arts	277	101	4	0	0	0	382
Percent of All University Degrees	3.2%	4.9%	1.0%	0.0%	0.0%	0.0%	3.3%
131302 - Art Education	0	10	1	0	0	0	11
500301 - Dance	15	12	0	0	0	0	27
500408 - Interior Design	40	18	0	0	0	0	58
500501 - Theatre	66	22	0	0	0	0	88
500702 - Studio Art	132	8	0	0	0	0	140
500703 - History & Criticism of Art	24	13	3	0	0	0	40
501002 - Arts Administration - Art	0	5	0	0	0	0	5
512301 - Art Therapy	0	13	0	0	0	0	13
401001 – The Graduate School: Materials Science	0	2	3	0	0	0	5
Percent of All University Degrees	0.0%	0.1%	0.7%	0.0%	0.0%	0.0%	0.0+%
College of Human Sciences	734	33	16	0	0	0	783
Percent of All University Degrees	9.0%	2.0%	4.0%	0.0%	0.0%	0.0%	7.0%
190101 - Human Sciences	0	0	5	0	0	0	5
190701 - Family and Child Sciences	230	6	0	0	0	0	236
190901 - Clothing, Textiles & Merchandising	149	4	0	0	0	0	153
260908 - Exercise Physiology	292	16	4	0	0	0	312
510913 - Athletic Training	15	0	0	0	0	0	15

Degrees Aw	varded by Program:	2016-17 (Summe	r, Fall, Spring)
) ···) ·· · · · · · · · · · · · · · ·

CIP Code - Degree Program	Bachelor's	Master's	Doctoral	Specialist	JD	MD	Total
College of Human Sciences (continued) Percent of All University Degrees	734 <i>9.0%</i>	33 <i>2.0%</i>	16 <i>4.0%</i>	0 0.0%	0 0.0%	0 <i>0.0%</i>	783 <i>7.0%</i>
511505 - Marriage and the Family	9.0 70	2.0% 0	4.0% 7	0.0% 0	0.0%	0.0%	7.0%
513101 - Food & Nutrition	13	7	0	0	0	0	20
513102 - Dietetics	35	0	0	0	0	0	35
College of Law	0	17	0	0	213	0	230
Percent of All University Degrees	0.0%	0.8%	0.0%	0.0%	100.0%	0.0%	2.0%
220101 - Law	0	0	0	0	213	0	213
220201 - Juris Master	0	4	0	0	0	0	4
220202 - American Law for Foreign Lawyers	0	11	0	0	0	0	11
220207 - Environmental Law and Policy	0	2	0	0	0	0	2
College of Medicine	0	13	5	0	0	116	134
Percent of All University Degrees	0.0%	0.6%	1.2%	0.0%	0.0%	100.0%	1.2%
260102 - Biomedical Science	0	13	2	0	0	0	15
261501 - Neuroscience	0	0	3	0	0	0	3
511201 - Medicine	0	0	0	0	0	116	116
College of Motion Picture Arts	26	24	0	0	0	0	50
Percent of All University Degrees	0.3%	1.2%	0.0%	0.0%	0.0%	0.0%	0.4%
500504 - Motion Picture Arts Writing 500602 - Motion Picture Arts	0 26	4 20	0 0	0 0	0	0	4 46
			Ť		Ť		
College of Music <i>Percent of All University Degrees</i>	158 <i>2.0%</i>	94 <i>5.0%</i>	46 <i>11.0%</i>	0 <i>0.0%</i>	0 0.0%	0 0.0%	298 <i>3.0%</i>
131312 - Music Education	48	25	8	0.070	0.070	0.070	3.070 81
500901 - Music (Liberal Arts)	54	23	0	0	0	0	56
500903 - Music Performance	30	32	25	0	Ő	0	87
500904 - Music Theory & Composition	4	7	9	0	0	0	20
500905 - Musicology	0	3	4	0	0	0	7
501002 - Arts Administration - Music	0	12	0	0	0	0	12
512305 - Music Therapy	22	13	0	0	0	0	35
College of Nursing	104	13	19	0	0	0	136
Percent of All University Degrees	1.2%	0.6%	4.6%	0.0%	0.0%	0.0%	1.2%
513801 - Nursing	104	13	0	0	0	0	136
513818 - Nursing Practice	0	0	19	0	0	0	19
College of Social Sciences & Public Policy Percent of All University Degrees	1,513 <i>17.6%</i>	261 <i>12.6%</i>	39 <i>9.4%</i>	0 <i>0.0%</i>	0 <i>0.0%</i>	0 0.0%	1,813 <i>15.8%</i>
030101 – Environment and Society	82	34	7.4 /0	0.070	0.070	0.070	82
040301 - Urban & Regional Planning	0	34	4	0	Ő	0	38
050103 - Asian Studies	11	3	0	Ő	Ő	Ő	14
050105 - Russian & East European Studies	3	2	0	0	0	0	5
050134 - Latin American & Carib. Studies	5	0	0	0	0	0	5
440401 - Public Administration	0	69	11	0	0	0	80
450101 - Social Science	297	0	0	0	0	0	297
450501 - Demography	0	8	0	0	0	0	8
450601 - Economics	245	14	2	0	0	0	261
450602 - Applied Economics	0	14	0	0	0	0	14
450701 - Geography	61	3	4	0	0	0	68
450702 - Geographic Information Science	0	16	0	0	0	0	16
450901 - International Affairs 451001 - Political Science	312 316	30 32	0	0 0	0 0	0 0	342 354
451001 - Pointcal Science 451101 - Sociology	176	52 13	6 12	0	0	0	201
512201 - Public Health	0	23	0	0	0	0	201
						ě	
440701 - College of Social Work	104 <i>1.2%</i>	270 <i>13.0%</i>	3 <i>0.7%</i>	0 0.0%	0 0.0%	0 0.0%	377 <i>3.3%</i>
Percent of All University Degrees 440701 – Social Work	1.2% 104	13.0% 269	0. 7%	0.0%	0.0%	0.0%	3.3% 376
511503 – Clinical/Medical Social Work	0	207	0	0	0	0	570
Dedman School of Hospitality	14	0	0	0	0	0	14
Percent of All University Degrees	0.2%	0.0%	0.0%	0.0%	0.0%	0.0%	0.1%
520901 – Hospitality Administration	14	0.070	0.070	0.070	0.070	0.070	14

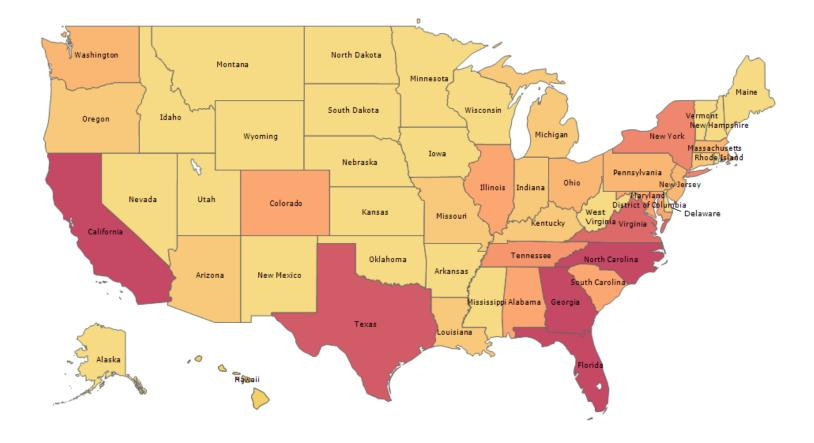
	<u>2011-12</u>	<u>2012-13</u>	<u>2013-14</u>	<u>2014-15</u>	<u>2015-16</u>	<u>2016-17</u>	6 Year <u>Change</u>
University Total	10,911	11,042	11,032	11,440	11,459	11,491	5.3%
Baccalaureate	7,860	7,938	8,105	8,421	8,626	8,611	9.6%
Master's	2,142	2,316	2,065	2,153	2,064	2,076	-3.1%
Specialist	59	52	50	49	53	58	-1.7%
Doctorate	444	385	435	444	406	417	-6.1%
Juris Doctorate	288	239	262	259	190	213	-26.0%
Medical Doctorate	118	112	115	114	120	116	-1.7%
College of Applied Studies		18	69	81	104	105	N/A
Percent of All University Degrees		0.2%	0.6%	0.7%	0.9%	0.0+%	
Baccalaureate		18	65	74	97	76	N/A
Master's		0	4	7	7	29	N/A
College of Arts & Sciences	2,262	2,539	2,481	2,744	2,730	2,676	18.3%
Percent of All University Degrees	20.7%	23.0%	22.5%	24.0%	23.8%	23.3%	
Baccalaureate	1,789	2,048	2,063	2,204	2,257	2,203	23.1%
Master's	278	321	250	349	296	292	5.0%
Doctorate	195	170	168	191	177	181	-7.2%
College of Business	1,845	1,786	1,810	1,726	1,862	1,984	7.5%
Percent of All University Degrees	<i>16.9%</i>	<i>16.2%</i>	<i>16.4%</i>	<i>15.1%</i>	<i>16.2%</i>	<i>17.3%</i>	0.00/
Baccalaureate	1,553	1,485	1,535	1,456	1,619	1,707	9.9%
Master's	281	293	256	257	231	268	-4.6%
Doctorate	11	8	19	13	12	9	-18.2%
College of Communication & Information	849	848	824	815	786	790	-6.9%
Percent of All University Degrees	7.8%	7.7%	<i>7.5%</i>	<i>7.1%</i>	<i>6.9%</i>	<i>6.9%</i>	16.00/
Baccalaureate	476	487	497 200	533	514	552	16.0%
Master's	347	347	300	259	253	224	-35.4%
Specialist Doctorate	4 22	2 12	6 21	5 18	1 18	2 12	-50.0% -45.5%
College of Criminology & Criminal Justice	532	513	560	609	572	565	6.2%
Percent of All University Degrees	<i>4.9%</i>	4.6%	5.1%	5.3%	5.0%	4.9%	0.00/
Baccalaureate	480	435	514	536	509	479	-0.2%
Master's	47	73	40	67	56	83	76.6%
Doctorate	5	5	6	6	7	3	-40.0%
College of Education	796	707	706	736	736	690	-13.3%
Percent of All University Degrees	7.3%	6.4%	6.4%	6.4%	6.4%	6.0%	
Baccalaureate	333	279	278	311	306	301	-9.6%
Master's	343	331	333	323	312	283	-17.5%
Specialist	55	50	44	44	52	56	1.8%
Doctorate	65	47	51	58	66	50	-23.1%
College of Engineering	377	327	376	404	490	459	21.8%
Percent of All University Degrees	3.5%	3.0%	3.4%	3.5%	4.3%	4.0%	
Baccalaureate	305	257	281	337	370	363	19.0%
Master's	52	55	72	48	99	69	32.7%
Doctorate	20	15	23	19	21	27	35.0%
College of Fine Arts	401	421	399	400	392	382	-4.7%
Percent of All University Degrees	3.7%	3.8%	3.6%	3.5%	3.4%	3.3%	
Baccalaureate	297	305	301	300	277	277	-6.7%
Master's	98	110	85	95	109	101	3.1%
Doctorate	6	6	13	5	6	4	-33.3%

	<u>2011-12</u>	<u>2012-13</u>	<u>2013-14</u>	<u>2014-15</u>	<u>2015-16</u>	<u>2016-17</u>	6 Year <u>Change</u>
The Graduate School	2	3	1	4	2	5	150.0%
Percent of All University Degrees	0.0+%	0.0+%	0.0+%	0.0+%	0.0+%	0.0+%	
Master's	2	3	1	2	2	2	0.0%
Doctorate	0	0	0	2	0	3	N/A
College of Human Sciences	833	808	777	758	781	783	-6.0%
Percent of All University Degrees	7.6%	7.3%	7.0%	7.5%	6.8%	7.0%	
Baccalaureate	772	747	705	790	737	734	-4.9%
Master's	50	47	57	54	38	33	-34.0%
Doctorate	11	14	15	14	6	16	45.5%
College of Law	291	249	274	275	203	230	-21.0%
Percent of All University Degrees	2.7%	2.3%	2.5%	2.4%	1.8%	2.0%	
Master's	3	10	12	16	13	17	466.7%
Juris Doctorate	288	239	262	259	190	213	-26.0%
College of Medicine	136	129	135	134	140	134	-1.5%
Percent of All University Degrees	1.2%	1.2%	1.2%	1.2%	1.2%	1.2%	1.0 / 0
Master's	13	13	13	14	12	13	0.0%
Doctorate	5	4	7	6	8	5	0.0%
Medical Doctorate	118	112	115	114	120	116	-1.7%
College of Motion Picture Arts	57	66	55	70	70	50	-12.3%
Percent of All University Degrees	0.5%	0.6%	0.5%	0.6%	0.6%	0.4%	
Baccalaureate	30	34	31	44	45	26	-13.3%
Master's	27	32	24	26	25	24	-11.1%
College of Music	262	310	290	294	312	298	13.7%
Percent of All University Degrees	2.4%	2.8%	2.6%	2.6%	2.7%	3.0%	
Baccalaureate	137	139	144	140	156	158	15.3%
Master's	85	125	102	104	120	94	10.6%
Doctorate	40	46	44	50	36	46	15.0%
College of Nursing	129	138	121	141	136	136	5.4%
Percent of All University Degrees	1.2%	1.2%	1.1%	1.2%	1.2%	1.2%	
Baccalaureate	108	119	85	114	110	104	-3.7%
Master's	5	4	10	7	6	13	160.0%
Doctorate	16	15	26	20	20	19	18.8%
College of Social Sciences & Public Policy	1,799	1,831	1,783	1,753	1,797	1,813	0.8%
Percent of All University Degrees	16.5%	16.6%	16.2%	15.3%	15.7%	15.8%	
Baccalaureate	1,468	1,477	1,477	1,439	1,507	1,513	3.1%
Master's	290	312	268	275	265	261	-10.0%
Doctorate	41	42	38	39	25	39	-4.9%
College of Social Work	340	349	371	396	346	377	10.9%
Percent of All University Degrees	3.1%	3.2%	3.4%	3.5%	3.0%	3.3%	
Baccalaureate	112	108	129	143	122	104	-7.1%
Master's	221	240	238	250	220	270	22.2%
Doctorate	7	1	4	3	4	3	-57.1%
Dedman School of Hospitality Percent of All University Degrees						14 <i>0.1%</i>	N/A
Baccalaureate Source: Final Student Instruction Files (SIF)						14	N/A

Online Resource: The degrees awarded reports can be accessed online at http://ir.fsu.edu/degreesawarded.aspx

	Fall Terms Since 1905											
Year	<u>Undergraduate</u>	Graduate	Other	<u>Total</u>	Year	<u>Undergraduate</u>	Graduate	Other	<u>Total</u>			
1905	60	0	144	204	1962	8,466	1,577	348	10,391			
1906	54	0	166	220	1963	9,020	1,669	372	11,061			
1907	53	6	181	240	1964	9,760	2,008	367	12,135			
1908	64	5	188	257	1965	10,576	2,177	447	13,200			
1909	64	0	209	273	1966	11,395	2,558	366	14,319			
1910	86	2	192	280	1967	11,817	3,167	218	15,202			
1911	131	1	183	315	1968	12,443	3,611	249	16,303			
1912	146	5	227	378	1969	13,054	3,679	287	17,020			
1913	114	12	264	390	1970	12,863	3,813	316	16,992			
1914	110	7	268	385	1971	13,729	3,905	733	18,367			
1915	143	6	402	551	1972	14,367	4,009	784	19,160			
1916	159	3	457	619	1973	14,935	3,940	1,515	20,390			
1917	236	1	322	559	1974	15,314	4,123	1,600	21,037			
1918	321	1	276	598	1975	15,685	4,171	1,808	21,664			
1919	367	2	293	662	1976	15,859	4,101	1,644	21,604			
1920	357	1	307	665	1977	15,350	4,137	1,412	20,899			
1921	419	1	225	645	1978	15,182	4,241	1,628	21,051			
1922	694	7	76	777	1979	15,593	4,151	1,717	21,461			
1923	873	0	91	964	1980	16,653	4,314	1,457	22,424			
1924	1,108	0	100	1,208	1981	16,972	4,286	1,105	22,363			
1925	1,296	3	98	1,397	1982	16,554	4,222	1,244	22,020			
1926	1,272	5	84	1,361	1983	15,871	4,071	1,123	21,065			
1927	1,418	3	13	1,434	1984	16,035	4,105	1,180	21,320			
1928	1,563	12	19	1,594	1985	16,151	4,191	1,416	21,758			
1929	1,603	10	29	1,642	1986	17,071	4,319	1,748	23,138			
1930	1,709	10	68	1,787	1987	18,062	4,352	1,577	23,991			
1931	1,697	10	66	1,773	1988	19,851	4,759	1,415	26,025			
1932	1,740	18	34	1,792	1989	21,300	5,182	1,595	28,077			
1933	1,510	13	37	1,560	1990	21,341	5,424	1,562	28,327			
1934	1,574	16	37	1,627	1991	21,300	5,512	1,795	28,607			
1935	1,670	13	58	1,741	1992	21,116	5,758	1,638	28,512			
1936	1,759	14	50	1,823	1993	21,318	5,715	1,636	28,669			
1937	1,780	20	50	1,850	1994	22,202	5,649	1,779	29,630			
1938	1,784	30	56	1,870	1995	22,554	5,856	1,858	30,268			
1939	1,958	30 27	56	2,044	1996	22,408	5,929	1,927	30,264			
1940	1,946	27	56	2,029	1997	22,850	5,903	1,766	30,519			
1941	1,956	32	46	2,034	1998	23,875	5,685	1,633	31,193			
1942	1,841 1,999	21 16	69 64	1,931 2,079	1999 2000	25,146	6,215	1,966	33,327			
1943 1944	2,177	20	64 68	2,079	2000	26,422 27,125	6,367 6,317	1,688 2,020	34,477 35,462			
1944	2,501	16	65	2,203	2001	28,740	6,605	1,338	36,683			
1945	2,501	19	36	2,582	2002	29,297	6,851	1,558	37,328			
1940 1947*	2,528 3,870	104	50 41	2,383 4,015	2003	30,015	7,456	1,180	38,886			
1947	4,738	305	100	5,143	2004	30,418	7,926	1,308	39,652			
1948	5,014	515	80	5,609	2005	31,058	8,174	1,308	40,474			
1950	4,537	779	165	5,481	2000	31,508	8,529	1,028	41,065			
1950	4,532	778	166	5,476	2007	29,644	8,370	1,028	39,136			
1951	3,825	874	150	3,470 4,849	2008	30,457	8,570	1,122	40,255			
1952	3,899	847	282	5,028	2009	31,005	8,511	1,322	40,838			
1955	4,578	819	253	5,650	2010	31,851	8,486	1,373	41,710			
1954	5,304	819	292	6,415	2011	31,943	8,155	1,203	41,301			
1955	5,838	861	283	6,982	2012	32,276	8,035	1,205	41,477			
1950	6,037	888	278	7,203	2013	32,621	7,972	1,180	41,773			
1958	6,195	1,080	240 240	7,515	2014	32,459	7,819	1,195	41,473			
1959	6,714	1,194	271	8,179	2015	32,669	7,929	1,269	41,867			
1960	7,365	1,335	319	9,019	2010	32,812	7,863	1,225	41,900			
1961	7,985	1,432	418	9,835		5=,012	,,000	-,===	,			
	.,	-,		-,000								

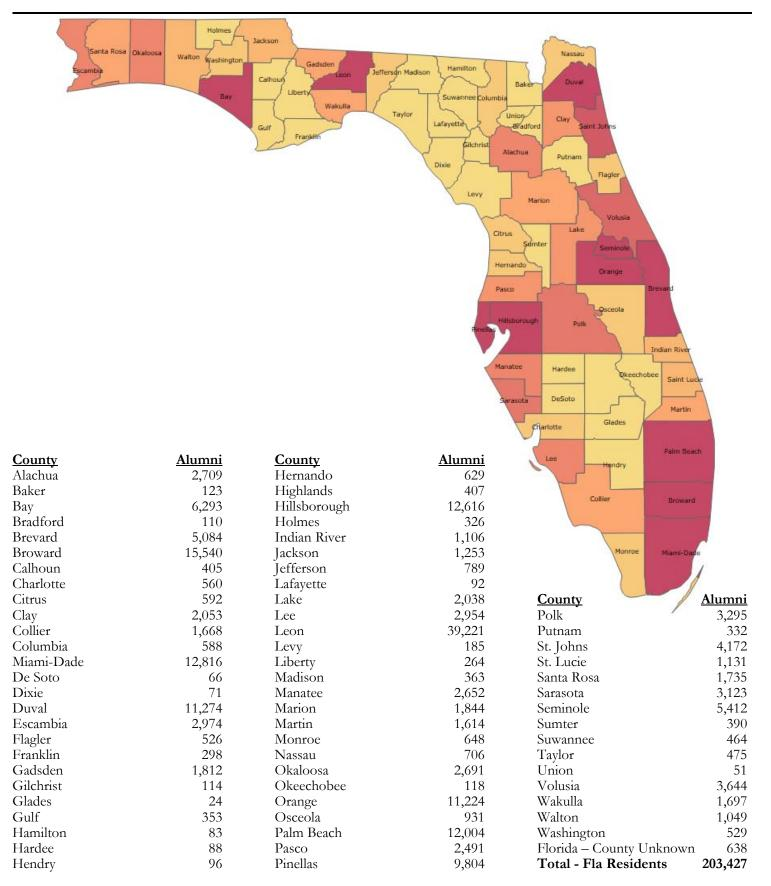
*FSU returned to a co-educational institution in 1947 after having been a women's college since 1905. Source: Office of Institutional Research Internal Files (taken from FSCW catalogues and FSU Fact Books)



<u>State</u>	<u>Alumni</u>	<u>State</u>	<u>Alumni</u>	<u>State</u>	<u>Alumni</u>
Alabama	3,786	Maryland	3,372	South Carolina	3,551
Alaska	256	Massachusetts	2,006	South Dakota	106
Arizona	1,651	Michigan	1,418	Tennessee	4,113
Arkansas	631	Minnesota	855	Texas	8,461
California	8,649	Mississippi	952	Utah	545
Colorado	3,610	Missouri	1,174	Vermont	225
Connecticut	1,119	Montana	243	Virginia	7,112
Delaware	267	Nebraska	257	Washington	2,155
District of Columbia	1,001	Nevada	714	West Virginia	310
Florida	203,428	New Hampshire	414	Wisconsin	792
Georgia	20,664	New Jersey	2,231	Wyoming	131
Hawaii	402	New Mexico	585		
Idaho	252	New York	5,267	Military APO/FPO	525
Illinois	2,899	North Carolina	8,950	Guam	11
Indiana	1,124	North Dakota	112	Puerto Rico	211
Iowa	363	Ohio	2,102	U.S. Virgin Islands	35
Kansas	539	Oklahoma	552	Foreign	1,699
Kentucky	1,141	Oregon	1,129	State/Country Unknown	26,281
Louisiana	1,504	Pennsylvania	2,548	Deceased	26,948
Maine	364	Rhode Island	283	Total - All Alumni	372,025

Source: Florida State University Alumni Association – April 2018

Residence of Alumni by Florida County



Source: Florida State University Alumni Association – April 2018

Panama City Campus Student Headcount Enrollment, Fall Semesters

The Panama City Campus of Florida State University began operations in 1967 when three universities started offering courses to area students. The University of West Florida was assigned to administer the campus in 1971, and that administrative responsibility was transferred to Florida State University in July, 1982. The Bay County Commission donated a 26 acre waterfront site for constructing new campus facilities to replace buildings loaned by the Bay County School Board and Gulf Coast Community College. Construction of the new campus facilities began in 1983, and the new buildings were ready for use during the 1987 spring semester. The Holley Academic Center opened in spring 2009 and includes 10 teaching laboratories.

The College of Applied Studies makes its home at the FSU-Panama City campus. The College was established to enable Florida State University Panama City to respond to the educational needs of the citizens of Northwest Florida and beyond.

Students enrolled at the Panama City campus are served by over 40 full-time faculty, plus additional faculty who travel from the Tallahassee campus (<u>http://pc.fsu.edu/Faculty-Staff/Resident-Faculty-Directory</u>).

Student Headcount Enrollment												
			2015				2016				L 2017	
<u>College / Department</u> Applied Studies	<u>L</u> 12	<u>U</u> 216	<u>G</u> 59	<u>Total</u> 287	<u>L</u> 7	<u>U</u> 219	<u>G</u> 78	<u>Total</u> 304	<u>L</u> 5	<u>U</u> 217	<u>G</u> 81	<u>Total</u> 303
Percent of Panama City Headcount	25.5%	<i>28.1%</i>	<i>51.8%</i>	<i>29.5%</i>	<i>16.7%</i>	<i>29.9%</i>	58.2%	31.9%	9.6%	<i>29.6%</i>	64.3%	32.2%
Nurse Anesthesia Professional Communication	0 4	0 91	48 11	48 106	0 4	0 81	66 12	66 97	03	0 86	66 15	66 104
Public Safety & Security	4	82	0	86	3	90	0	93	2	90	0	92
Recreation, Tourism & Events	4	43	0	47	0	48	0	48	0	41	0	41
Arts & Sciences	13	256	32	301	11	251	38	300	23	252	37	312
<i>Percent of Panama City Headcount</i> Biological Science	27.7% 0	33.3% 0	28.1% 0	31.0% 0	26.2% 0	34.2% 0	28.4% 0	31.4% 0	44.2% 1	34.4% 0	29.4% 0	33.2% 1
Computer Science	5	205	Ő	210	4	201	Ő	205	17	199	0	216
History	0	1	0	1	0	0	0	0	0	0	0	0
Psychology	8	50	32	90	7	50	38	95	5	53	37	95
Business	5	95	0	100	3	86	0	89	6	79	0	85
Percent of Panama City Headcount Accounting	<i>10.6%</i> 2	<i>12.4%</i> 31	0.0% 0	<i>10.3%</i> 33	7.1% 2	<i>11.7%</i> 34	0.0% 0	9.3% 36	<i>11.5%</i> 3	<i>10.8%</i> 34	0.0% 0	9.0% 37
Business Administration	3	64	0	67	1	52	0	53	1	44	0	45
Finance	0	0	0	0	0	0	0	0	1	1	0	2
Management	0	0	0	0	0	0	0	0	1	0	0	1
Education	0	60	1	61	1	45	0	46	1	33	0	34
Percent of Panama City Headcount School of Teacher Education	0.0% 0	7.8% 60	<i>0.9%</i> 1	6.3% 61	<i>2.4%</i> 1	<i>6.1%</i> 45	0.0% 0	4.8% 46	<i>1.9%</i> 1	<i>4.5%</i> 33	0.0% 0	<i>3.6%</i> 34
				97	9			89				
Engineering Percent of Panama City Headcount	10 <i>21.3%</i>	86 <i>11.2%</i>	1 <i>0.9%</i>	97 10.0%	9 21.4%	78 <i>10.6%</i>	2 1.5%	89 9.3%	8 <i>15.4%</i>	80 <i>10.9%</i>	3 2.4%	91 <i>9.7%</i>
Chemical & Biomedical Engineering	0	0	0	0	0	1	0	1	0	0	0	0
Civil & Environmental Engineering	2	35	0	37	4	37	0	41	2	38	0	40
Industrial & Manufacturing Eng. Electrical & Computer Engineering	1 7	0 51	0	1 59	0 5	0 40	0 2	0 47	05	0 42	03	0 50
Mechanical Engineering	0	0	0	0	0	40 0	0		1	42	0	1
Entrepreneurship, Moran School	0	0	0	0	0	0	0	0	0	4	0	4
Percent of Panama City Headcount	0.0%	0.0%	0.0%	0.0%	0.0%	0.0%	0.0%	0.0%	0.0%	0.5%	0.0%	0.4%
Hospitality, Dedman School	0	0	0	0	0	0	0	0	1	2	0	3
Percent of Panama City Headcount	0.0%	0.0%	0.0%	0.0%	0.0%	0.0%	0.0%	0.0%	1.9%	0.3%	0.0%	0.3%
Nursing	0	0	0	0	0	0	0	0	2	0	0	2
Percent of Panama City Headcount	0.0%	0.0%	0.0%	0.0%	0.0%	0.0%	0.0%	0.0%	3.8%	0.0%	0.0%	0.2%
Social Sciences & Public Policy	2	35	0	37	2	37	0	39	0	48	0	48
Percent of Panama City Headcount	4.3%	4.6%	0.0%	3.8%	4.8%	5.0%	0.0%	4.1%	0.0%	6.5%	0.0%	5.1%
Social Science	2	35	0	37	2	37	0	39	0	48	0	48
Social Work	1	20	21	42	0	16	16	32	0	17	5	22
Percent of Panama City Headcount	2.1%	2.6%	18.4%	4.3%	0.0%	2.2%	11.9%	3.4%	0.0%	2.3%	4.0%	2.3%
Undecided	4	0	0	4	9	1	0	10	6	1	0	7
Percent of Panama City Headcount	8.5%	0.0%	0.0%	0.4%	21.4%	0.1%	0.0%	1.0%	11.5%	0.1%	0.0%	0.7%
Total Degree Seeking Percent of Panama City Headcount	47 <i>100.0%</i>	768 <i>100.0%</i>	114 <i>100.0%</i>	929 <i>95.6%</i>	42 <i>100.0%</i>	733 100.0%	134 <i>100.0%</i>	909 <i>95.3%</i>	52 100.0%	733 100.0%	126 <i>100.0%</i>	911 <i>96.9%</i>
9200-Non-degree seeking Percent of Panama City Headcount	0 0.0%	0 0.0%	0 0.0%	43 4.4%	0 0.0%	0 0.0%	0 0.0%	45 4.7%	0 0.0%	0 0.0%	0 0.0%	29 3.1%
PANAMA CITY TOTALS	47	768	114	972	42	733	134	954	52	733	126	940
KEY: L-Undergraduate Lower; U-Undergrad	luate Upper; G	G-Graduat	e; NFA–N	ot Formally	Admitted.	Totals inc	lude non-d	legree seeki	ing.			

KEY: L-Undergraduate Lower; U-Undergraduate Upper; G-Graduate; NFA-Not Formally Admitted. Totals include non-degree seeking.

Panama City Campus Student Headcount Enrollment, Fall Semesters

	Origin of Students										
	Fall	Fall	Fall		Fall	Fall	Fall	Florida	Fall	Fall	Fall
Nation	2015	2016	2017	State	2015	2016	2017	County	2015	2016	2017
Armenia	0	1	1	Alabama	17	19	20	Alachua	7	6	4
Australia Brazil	0	1 1	0 2	Alaska Arkansas	0	0	1 0	Baker Bay	1 507	1 452	1 426
Canada	1	1	$ \begin{array}{c} 2\\ 0 \end{array} $	Arizona	3	3	5	Brevard	19	452 23	420
China	1	0	0	California	1	3	4	Broward	14	15	17
Columbia	0	1	1	Connecticut	2	0	0	Calhoun	11	12	7
Costa Rica	0	0	1	DC	1	1	1	Charlotte	2	0	0
Cuba	1	1	1	Florida	896	867	836	Citrus	2	1	2
Czech Republic	1	1	1	Georgia	8	15	19	Clay	0	1	1
Ecuador	0	0	1 0	Hawaii Idaha	1 0	0	0	Collier Miami Dada	1 13	0	1 15
Egypt Estonia	1	0	0	Idaho Illinois	2	1 2	2 2	Miami-Dade Dixie	15	13 1	15
Haiti	2	0	0	Indiana	1	1	1	Duval	8	16	19
India	1	1	2	Kansas	2	1	1	Escambia	8	11	7
Indonesia	1	0	0	Kentucky	1	1	1	Flagler	4	4	3
Japan	0	1	0	Louisiana	1	1	2	Franklin	3	6	8
Kazakhstan	1	1	2	Maryland	1	1	0	Gadsden	3	2	3
Korea, South	1	0	0	Michigan	3	3	2	Gilchrist	1	0	0
Lebanon	0	1 1	$\begin{array}{c} 0\\ 0\end{array}$	Minnesota	0 2	1 2	1 1	Gulf Hernando	16	14	11
Mexico Moldova	1	1	0	Mississippi Missouri	$\overset{2}{0}$	2 1	1	Highlands	2 1	4 0	3 1
New Zealand	1	1	0	Nebraska	1	0	0	Hillsborough	9	16	22
Philippines	1	1	1	New Jersey	0	1	1	Holmes	18	14	8
Puerto Rico	1	1	2	New Mexico	0	1	1	Indian River	0	1	1
Russia	2	1	1	New York	4	4	6	Jackson	17	14	8
Serbia	1	0	0	North Carolina	1	2	3	Jefferson	2	1	0
Sweden	1	0	0	Ohio	1	1	2	Lake	1	5	3
Trinidad/Tobago Turkey	0 1	1 0	$\begin{array}{c} 0\\ 0\end{array}$	Oklahoma Pennsylvania	1 2	1 0	0 1	Lee Leon	4 51	4 42	3 46
Ukraine	5	2	2	South Carolina	2	4	5	Liberty	1	42	40
USA	944	930	920	Tennessee	3	1	3	Manatee	4	3	4
US Virgin Islands	0	1	0	Texas	4	7	7	Marion	3	4	4
Vietnam	1	2	1	Utah	0	0	2	Martin	1	0	1
Total	972	954	940	Virginia	1	2	3	Monroe	2	1	1
				Washington	2	2	2	Nassau	0	1	2
				Wisconsin	$\begin{array}{c} 0\\ 0\end{array}$	0 1	1 1	Okaloosa	41 8	41 11	39 17
				Wyoming Non-USA	7	4	2	Orange Osceola	° 3	2	1
				Total	972	954	940	Palm Beach	14	9	9
								Pasco	4	6	6
								Pinellas	12	10	11
								Polk	6	9	8
								Putnam	1	0	1
								Santa Rosa	2	4	7
								Sarasota Seminole	3 6	1 7	2 5
								St. Johns	2	1	3
								St. Lucie	0	0	2
								Sumter	Õ	1	1
								Suwannee	1	1	1
								Taylor	3	1	0
								Volusia	2	5	5
								Wakulla Walton	1 29	2 38	3 30
								Walton Washington	29 21	38 27	30 34
								Non-Florida	69	83	102
								Non-USA	7	4	2
0	с :	Ŧ						Total	972	954	940

Source: Fall Preliminary Student Instruction Files (SIFP)

Panama City Campus Student Headcount Enrollment, Fall Semesters

By College	2	<u>013</u>	20)14*	20	015*	20	016*	20	017*
Applied Studies	288	29.7%	284	33.2%	287	29.5%	304	31.9%	303	32.2%
Arts & Sciences	163	16.8%	136	15.9%	301	31.0%	300	31.4%	312	33.2%
Business	134	13.8%	124	14.5%	100	10.3%	89	9.3%	85	9.0%
Communication & Info.	5	0.5%	0	0.0%	0	0.0%	0	0.0%	0	0.0%
Crim. & Criminal Justice	9	0.9%	3	0.4%	0	0.0%	0	0.0%	0	0.0%
Education	96	9.9%	68	8.0%	61	6.3%	46	4.8%	34	3.6%
Engineering	122	12.6%	112	13.1%	97	10.0%	89	9.3%	91	9.7%
Entrepreneurship	0	0.0%	0	0.0%	0	0.0%	0	0.0%	4	0.4%
Hospitality	0	0.0%	0	0.0%	0	0.0%	0	0.0%	3	0.3%
Human Sciences	2	0.2%	0	0.0%	0	0.0%	0	0.0%	0	0.0%
Nursing	0	0.0%	0	0.0%	0	0.0%	0	0.0%	2	0.2%
Social Sci. and Public Policy	55	5.7%	37	4.3%	37	3.8%	39	4.1%	48	5.1%
Social Work	48	5.0%	51	6.0%	42	4.3%	32	3.4%	22	2.3%
Special/Undecided	48	4.9%	40	4.7%	47	4.8%	55	5.8%	36	3.8%
Total	970	100.0%	855	100.0%	972	100.0%	954	100.0%	940	100.0%
By Gender	2	<u>013</u>	<u>20</u>)14*	2	<u>015*</u>	<u>2</u>	<u>)16*</u>	<u>2</u>	<u>017*</u>
Female	589	60.3%	581	59.9%	487	57.0%	502	51.6%	478	50.9%
Male	<u>387</u>	<u>39.7%</u>	<u>389</u>	40.1%	<u>368</u>	43.0%	<u>470</u>	48.4%	462	49.1%
Total	976	100.0%	970	100.0%	855	100.0%	972	100.0%	940	100.0%
By Level	2	013	20)14*	2	015*	20	016*	20	017*
Freshman	0	0.0%	80	8.2%	<u> </u>	6.3%	22	2.3%	28	3.0%
Sophomore	3	0.3%	34	3.5%	45	5.3%	25	2.6%	24	2.6%
Junior	308	31.6%	275	28.4%	202	23.6%	226	23.3%	258	27.4%
Senior	486	49.8%	454	46.8%	430	50.3%	542	55.8%	475	50.5%
Graduate	122	12.5%	83	8.6%	85	9.9%	114	11.7%	126	13.4%
Unclassified	57	5.8%	44	4.5%	39	4.6%	43	4.4%	29	3.1%
Total	976	100.0%	970	100.0%	855	100.0%	972	100.0%	940	100.0%
D. Educit	~	012	~	144	2	01 F¥		01 <i>C</i> ¥	-	0174
By Ethnicity		<u>013</u>		<u>)14*</u>		<u>015*</u>		<u>016*</u>		<u>017*</u>
Non-Resident Alien	0	0.0%	2	0.2%	1	0.1%	0	0.0%	1	0.1%
Hispanic	41	4.2%	64	6.6%	64	7.5%	90	9.3%	100	10.5%
American Indian	12	1.2%	10	1.0%	4	0.5%	4	0.4%	10	1.1%
Asian	18	1.8%	13	1.4%	11	1.3%	23	2.4%	23	2.4%
Black	67	6.9%	84	8.7%	65	7.6%	75	7.7%	64	6.8%
Native Hawaiian	2	0.2%	4	0.4%	0	0.0%	3	0.3%	4	0.4%
White	804	82.4%	754	77.7%	672	78.6%	732	75.3%	686	73.0%
Two or More Races	22	2.3%	28	2.9%	27	3.2%	29	3.0%	38	4.0%
Not Reported	_10	1.0%	11	1.1%	11	1.3%	16	1.6%	14	1.5%
Total	976	100.0%	970	100.0%	855	100.0%	972	100.0%	940	100.0%

*Administrative Campus Code of the student was used to identify Panama City Campus students. Previous reporting identified the campus based on the campus code of the class.

Enrollment by Age - Fall 2017

	Headcount Enrollment				Percentage				
	<u>Undergraduate</u>	Graduate	Other	<u>Total</u>	<u>Undergraduate</u>	<u>Graduate</u>	<u>Other</u>	Total	
20 and below	103	0	5	108	13.1%	0.0%	17.2%	11.5%	
21-22	149	9	2	160	19.0%	7.1%	6.9%	17.0%	
23-25	148	36	5	189	18.9%	28.6%	17.2%	20.1%	
26-30	149	37	4	190	19.0%	29.4%	13.8%	20.2%	
31-40	139	39	7	185	17.7%	31.0%	24.1%	19.7%	
41 and above	97	5	6	<u>108</u>	12.4%	4.0%	20.7%	11.5%	
Total	785	126	29	940	100.0%	100.0%	100.0%	100.0%	

Note: All Panama City Campus data on these pages are extracted from the total campus figures used throughout this Fact Book. Online resource: The FSU-Panama City campus website can be accessed online at: <u>http://www.pc.fsu.edu/</u>

Enrollment in Web	-based Distance Le	arning Course S	Sections by CIP	Classification
-------------------	--------------------	-----------------	-----------------	----------------

	Academic Year 2015-16				Academic Year 2016-17			
CIP Classification	<u>Undergraduate</u>	Graduate	<u>Total</u>	Percent	<u>Undergraduate</u>	Graduate	<u>Total</u>	Percent
03 - Natural Resources & Conservation	172	0	172	0.3%	373	0	373	0.6%
04 - Architecture and Related Services	321	41	362	0.7%	292	54	346	0.5%
09 - Mass Communication	2,826	136	2,962	5.9%	2,600	220	2,820	4.5%
10 - Communications Technologies	518	0	518	1.0%	665	0	665	1.1%
11 - Computer & Information Studies	2,588	0	2,588	5.2%	1,834	0	1,834	2.9%
13 - Education	1,276	1,730	3,006	6.0%	1,578	2,055	3,633	5.7%
14 - Engineering	6	158	164	0.3%	0	48	48	0.1%
16 - Foreign Languages	881	0	881	1.8%	898	0	898	1.4%
19 - Home Economics/Human Sciences	2,171	0	2,171	4.3%	3,037	0	3,037	4.8%
23 - Letters	52	0	52	0.1%	369	0	369	0.6%
24 - Liberal/General Studies	367	0	367	0.7%	935	0	935	1.5%
25 - Library & Information Studies	154	1,464	1,618	3.2%	293	1,502	1,795	2.8%
26 - Biological/Life Sciences	45	0	45	0.1%	0	0	0	0.0%
27 - Mathematics	1,113	0	1,113	2.2%	676	43	719	1.1%
30 - Multi/Interdisciplinary Science	0	0	0	0.0%	123	0	123	0.2%
31 - Parks, Recreation, Leisure & Fitness	651	70	721	1.4%	722	57	779	1.2%
38 - Philosophy and Religious Studies	549	0	549	1.1%	533	0	533	0.8%
40 - Physical Sciences	944	3	947	1.9%	1,491	9	1,500	2.4%
42 - Psychology	768	24	792	1.6%	919	58	977	1.5%
43 - Protective Services	1,862	720	2,582	5.2%	2,272	708	2,980	4.7%
44 - Public Affairs	1,692	1,594	3,286	6.6%	2,243	1,751	3,994	6.3%
45 - Social Sciences	7,298	22	7,320	14.6%	7,429	12	7,441	11.8%
50 - Visual & Performing Arts	1,333	0	1,333	2.7%	2,447	0	2,447	3.9%
51 - Health Professions & Related Sci.	380	1,077	1,457	2.9%	653	1,241	1,894	3.0%
52 - Business and Management	13,024	1,292	14,316	28.6%	20,680	1,622	22,302	35.3%
54 - History	742	2	744	<u>1.5%</u>	808	11	819	<u>1.3%</u>
Total	41,733	8,333	50,066	100.0%	53,870	9,391	63,261	100.0%

Note: Due to duplicated counts, class section enrollment will differ from headcount enrollment

Student Credit Hour Production in Web-based Distance Learning Course Sections

		Undergradua	te Level			Graduate Level				
Academic Year	Fundable	Non-Fund.	<u>Total</u>	Percent	Fundable	Non-Fund.	Total	Percent		
Summer 2013	14,982	2,274	17,256	18.4%	5,369	2,332	7,701	30.9%		
Fall 2013	34,732	4,562	39,294	41.9%	5,881	2,980	8,861	35.6%		
Spring 2014	<u>28,970</u>	8,341	<u>37,311</u>	39.7%	5,372	<u>2,984</u>	8,356	33.5%		
Total 2013-14	78,684	15,177	93,861	100.0%	16,622	8,296	24,918	100.0%		
Summer 2014	18,342	3,359	21,701	20.6%	4,509	2,468	6,977	29.2%		
Fall 2014	35,617	4,847	40,464	38.3%	5,969	2,735	8,704	36.4%		
Spring 2015	<u>37,173</u>	6,276	43,449	41.1%	5,552	2,677	8,229	34.4%		
Total 2014-15	91,132	14,482	105,614	100.0%	16,030	7,880	23,910	100.0%		
Summer 2015	20,624	3,686	24,310	19.7%	5,055	2,192	7,247	28.6%		
Fall 2015	40,144	7,242	47,386	38.4%	5,773	2,351	8,124	32.0%		
Spring 2016	43,372	8,265	51,637	41.9%	7,115	2,872	<u>9,987</u>	39.4%		
Total 2015-16	104,140	19,193	123,333	100.0%	17,943	7,415	25,358	100.0%		
Summer 2016	28,970	4,715	33,685	21.3%	6,126	2,472	8,598	29.7%		
Fall 2016	49,692	8,904	58,596	37.0%	7,015	2,912	9,927	34.3%		
Spring 2017	55,615	<u>10,477</u>	66,092	41.7%	7,804	2,640	<u>10,444</u>	36.1%		
Total 2016-17	134,277	24,096	158,873	100.0%	20,945	8,024	28,969	100.0%		

*Includes all distance learning courses based on course technology indicator (primarily online).

	Unc	Undergraduate Graduate			Unclassified				Total			
Campuses:	Summer	Fall	Spring	Summer	Fall	Spring	Summer	Fall	Spring	Summer	Fall	Spring
Main Campus - Tallahassee*						. 0						. 0
Leon County	16,201	31,739	30,301	5,019	7,649	7,332	660	713	669	21,880	40,101	38,292
Panama City, Florida Campus	556	791	788	96	120	110	41	34	47	693	945	945
Republic of Panama Campus	160	120	91	6	10	5	303	293	331	469	423	427
Sites in Florida:												
Gainesville, Florida	0	1	0	33	16	26	1	0	0	34	17	26
Jacksonville, Florida	0	0	4	47	21	25	0	0	0	47	21	29
Orlando, Florida	0	0	0	0	0	0	0	135	0	0	135	0
Sarasota, Florida	0	0	0	13	45	52	0	0	0	13	45	52
St. Petersburg, Florida	0	4	4	0	0	0	0	0	0	0	4	4
Sites Outside Florida:												
New York, New York	0	5	0	0	0	0	0	1	0	0	6	0
Taos, New Mexico	19	0	Ő	0	0	0	2	0	0	21	0	Ő
International Programs:												
Beijing, China	0	0	0	3	0	0	0	0	0	3	0	0
Belfast, Ireland	0	0	0	0	0	1	0	0	0	0	0	1
Bimini/Eleuth., Bahamas	0	0	1	0	0	0	0	0	0	0	0	1
Cetamura, Italy	9	0	0	1	0	0	1	0	0	11	0	0
Chiriqui, Rep. of Panama	10	Õ	Ő	0	Õ	0	0	Ő	Ő	10	Ő	Ő
Dublin, Ireland	1	Õ	Ő	Ő	1	Ő	Ő	Õ	Ő	1	1	Ő
Dubrovnik, Croatia	3	0	0	6	0	0	0	0	0	9	0	0
Florence, Italy	168	31	46	4	1	1	5	2	6	177	34	53
Leysin, Switzerland	35	0	0	0	0	0	0	0	0	35	0	0
London, England	242	65	56	.54	0	9	32	26	35	328	91	100
Moscow, Russia	10	0	0	0	0	0	1	20	0	11	0	0
New Delhi, India	3	0	0	0	0	0	0	0	0	3	0	0
Oxford, England (Law)	0	0	0	29	0	0	0	0	0	29	0	0
Paris, France	32	0	0	29	0	0	1	0	0	33	0	0
Prague, Czech. Republic	28	0	0	2	0	0	0	0	0	30 30	0	0
San Jose, Costa Rica	17	0	0		0	0	1	0	0	18	0	0
	7	0	0	0 5	0	0	1	0	0	18 12	0	0
Sydney, Australia			~			~	~					-
Tianjin, China	15	0	0	0	0	0	0	0	0	15	0	0
Valencia, Spain	297	55	122	0	0	0	21	21	33	318	76	155
Other International	70	1	0	5	0	1	3	0	0	78	1	1
Total International Programs	947	152	225	109	2	12	65	49	74	1,121	203	311
Total FSU Enrollment	17,883	32,812	31,413	5,323	7,863	7,552	1,072	1,225	1,121	24,278	41,900	40,086

Headcount of Students by Course Location - 2017-18

* The main campus headcount listed above are those students who take their entire courseload at FSU's main campus in Tallahassee. These include Leon County facilities offering courses to Engineering, Nursing, and Social Work students among others. Below are the students who took at least one course on FSU's main campus or other Tallahassee/Leon County locations.

	Und	<u>Undergraduate</u>		<u>Graduate</u>		<u>Unclassified</u>			<u>Total</u>			
	Summer	Fall	Spring	Summer	Fall	Spring	Summer	Fall	Spring	Summer	Fall	Spring
Main Campus - Tallahassee*												
Leon County	16,452	31,886	30,445	5,138	7,677	7,412	660	721	683	22,250	40,284	38,540

Source: Summer Final Student Instruction File (SIF), Spring and Fall Preliminary Student Instruction Files (SIFP) Online Resource: The International Programs' website can be accessed online at: <u>international.fsu.edu</u>

Faculty and Staff



Photo: FSU Photo Services

Gregory Erickson Biological Science 2018 University Distinguished Teacher

- Of 1,883.9 filled FTE faculty positions (including College of Medicine), 28.7% hold the rank of Professor, 17.3% are Associate Professors, 16.5% are Assistant Professors, and 37.5% are other faculty.
- The median age for tenured faculty is 57; the eldest of these is 81, the youngest is 35. The median age for tenure-earning faculty is 38; the eldest of these is 79, the youngest is 25. 93% of instructional faculty hold a doctoral, professional, or terminal degree.
- A total of 1,974 full-time (1,182 men and 792 women) and 422 part-time (206 men and 216 women) comprise Florida State University's staff whose primary responsibility is instruction, research and/or public service. Of the full-time staff, minorities make up 21.3% of these staff members. 69.3% are white and 9.4% are non-resident aliens.
- Ellen T. Zwilich (Music, 1983) and Robert Olen Butler (Fiction, 1993) are Pulitzer Prize winners on staff at Florida State University.

Members of the National Academy of Sciences to Serve on Staff at Florida State University

Michael Kasha, Chemistry

Harold W. Kroto, Chemistry

Melvin E. Stern, Oceanography

Robert Sanderson Mulliken, Chemical Physics

J. Robert Schrieffer, Physics (Emeritus)

J. Herbert Taylor, Biological Science

Lloyd M. Beidler, Biological Science Donald L. Caspar, Biological Science (Emeritus) Paul A. M. Dirac, Physics Zachary Fisk, Physics Lev P. Gor'kov, Physics Laura Greene, Physics (currently on staff) Louis N. Howard, Mathematics (Emeritus)

Members of the National Academy of Engineering to Serve on Staff at Florida State University David Larbalestier, Superconducting Materials (currently on staff) Simon Ostrach, Engineering Thomas Lipo, Engineering (currently on staff)

Members of the National Academy of Medicine to Serve on Staff at Florida State University Jill Quadagno, Gerontology (Emeritus) Norman Anderson (currently on staff)

Members of the American Academy of Arts and Sciences to Serve on Staff at Florida State University

Roy Baumeister, Psychology (currently on staff) Lloyd M. Beidler, Biological Science Donald L. Caspar, Biological Science (Emeritus) Zachary Fisk, Physics Louis N. Howard, Mathematics (Emeritus) Frances James, Biological Science (Emeritus) Michael Kasha, Chemistry Alan Marshall, Chemistry (currently on staff)

Simon Ostrach, Engineering J. Robert Schrieffer, Physics (Emeritus) Melvin E. Stern, Oceanography Joe Travis, Biological Science (currently on staff) Ellen T. Zwilich, Music (currently on staff) Lev Gor'kov - Foreign Honorary, Physics (currently on staff) Greg Boebinger, NHMFL (currently on staff)

Nobel Laureates to Serve on Staff at Florida State University

Konrad E. Bloch, Human Sciences James M. Buchanan, Economics Paul A. M. Dirac, Physics

Harold W. Kroto, Chemistry Robert Sanderson Mulliken, Chemical Physics J. Robert Schrieffer, Physics (Emeritus)

John Simon Guggenheim Memorial Foundation Fellowship Award Winners to Serve on Staff at Florida State University:

1950 - Michael Kasha 1980 - Ellen T. Zwilich 2003 - David Kirby 1955 - Raymond K. Sheline 1983 - Michael Ruse 2005 - Dale A. Olsen 1957 - Orville Goodwin Harrold, Jr. 1993 - Robert Olen Butler 2005 - Mark Wingate 1958 - Francois Bucher 1994 - Jill Quadagno 2009 - Jawole Willa Jo Zollar 1994 - Donald L. D. Caspar 1961 - Louis N. Howard 2010 - Barbara Hamby 2010 - Ladislav Kubik 1961 - Arthur Deshaies 1999 - Kathleen M. Erndl 2000 - Richard L. Greaves 2013 - Bryan Cuevas 1964 - Bruno Linder 1966 - J. Robert Schrieffer 2002 - John Kelsay 2016 - James Kimbrell 1970 - Melvin Ernest Stern 2002 - Gary Taylor 2017 - Antonio Mendez Esparza 1974 - Bertram H. Davis 2003 - Thomas Joiner

Recent Fulbright Scholars to Serve on Staff at Florida State University:

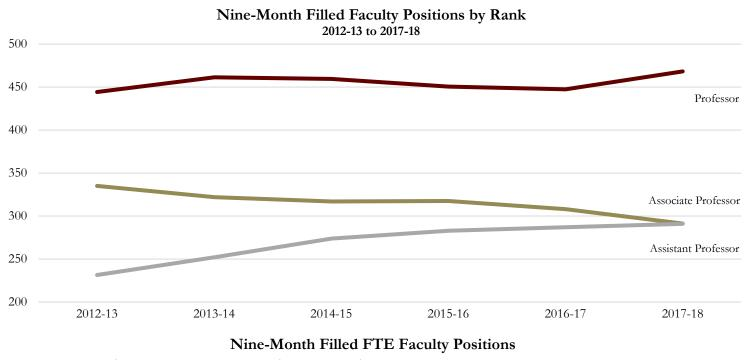
2017-18 - Valliere T. Richard Auzenne, College of Motion Picture Arts	2018-19 - Joseph B Schlenoff, Chemistry
2017-18 - Machelle Denine Madsen Thompson, College of Social Work	2018-19 - Iris Angelika Junglas, College of Business
2017-18 - Bruce R Locke, Chemical Engineering	2018-19 - Christopher J Coutts, Urb. and Reg. Planning
2017-18 - Bruce T Lamont, Business Administration	2018-19 - Katarzyna Bugaj, College of Music
2017-18 - Ming Cui, Family and Child Sciences	2018-19 - Anne E Barrett, Sociology
2018-19 - Micah Lee Vandegrift, University Libraries	2018-19 - Igor V Alabugin, Chemistry

Source: Office of Institutional Research; Office of Faculty Recognition

Faculty and Staff-69

Florida State University - Office of Institutional Research - ir.fsu.edu

Faculty Positions



Academic		Associate	Assistant			
Year	Professor	Professor	Professor	Instructor	Other	<u>All Ranks</u>
2010-11	456.4	351.4	238.7	2.00	133.3	1,181.7
2011-12	447.6	327.6	213.0	1.00	120.4	1,109.6
2012-13	444.3	335.1	231.5	1.00	129.5	1,141.5
2013-14	461.5	322.1	252.0	1.00	140.1	1,176.6
2014-15	459.5	317.0	273.8	0.00	137.4	1,187.6
2015-16	450.6	317.5	283.0	0.00	154.0	1,205.2
2016-17	447.5	308.0	287.0	0.00	147.1	1,189.6
2017-18	468.3	291.3	291.0	0.00	151.3	1,201.8

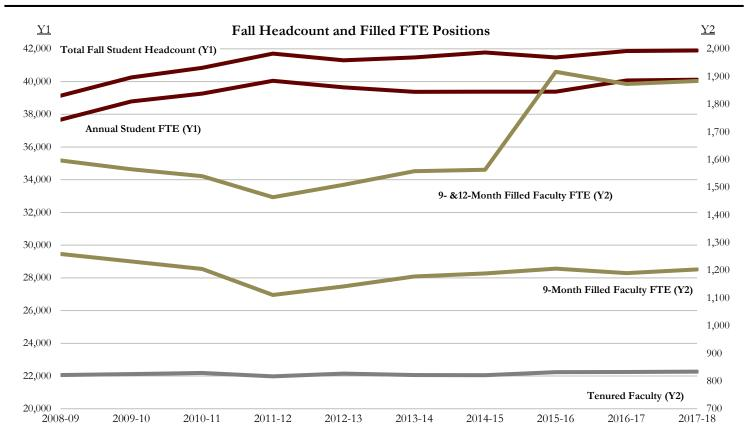
2017-18 Nine- & Twelve-Month Filled FTE Faculty Positions by College

		Associate	Assistant		All
College	Professor	Professor	Professor	Other	<u>Ranks</u>
Arts & Sciences	216.0	127.0	96.0	150.3	589.3
Business	32.0	19.0	20.0	27.0	98.0
Communication & Information	21.7	11.9	18.0	23.0	74.5
Criminology & Criminal Justice	10.0	3.0	5.0	1.5	19.5
Education	17.0	22.0	25.0	20.7	84.7
Engineering	25.0	18.0	18.0	12.5	73.5
Entrepreneurship	1.0	0.0	0.0	4.0	5.0
Fine Arts	28.0	24.0	25.0	15.0	92.0
Hospitality	3.5	0.9	3.0	3.0	10.4
Human Sciences	14.0	5.0	10.0	14.7	43.7
Law	16.0	9.0	5.0	15.0	45.0
Motion Picture Arts	1.0	1.5	0.0	20.8	23.3
Music	39.2	20.0	17.0	7.5	83.7
Nursing	4.0	4.0	7.0	12.0	27.0
Social Sciences & Public Policy	45.0	18.0	36.0	27.9	126.9
Social Work	6.0	6.0	4.0	13.9	29.9
Adm., LSI, PC, Others	18.6	7.0	2.0	293.5	321.2
Total	497.9	296.3	291.0	662.3	1,747.6

Note: Beginning in 2015-16, Filled Faculty FTE includes E&G funded, and non-E&G funded (C&G and Auxiliary) faculty. Faculty positions reported exclude FSU's College of Medicine. See page 74 of this book for College of Medicine faculty positions.

Source: Operating Budget File 2017-18



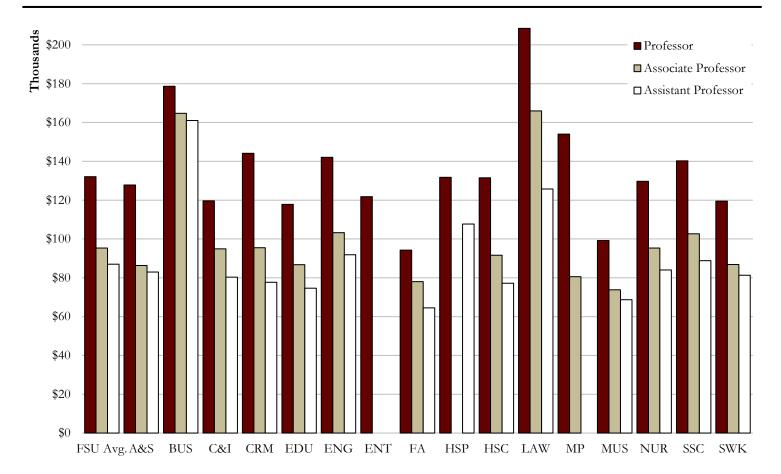


Fall Headcount & Standard Student FTE per Filled Faculty FTE Positions

	2008-09	<u>2009-10</u>	<u>2010-11</u>	<u>2011-12</u>	<u>2012-13</u>	<u>2013-14</u>	<u>2014-15</u>	2015-16	<u>2016-17</u>	2017-18
Total (Fall) Headcount	39,136	40,255	40,838	41,710	41,301	41,477	41,773	41,473	41,867	41,900
Graduate (Fall) Headcount	8,370	8,557	8,511	8,486	8,155	8,035	7,972	7,819	7,929	7,863
Total (Annual) Student FTE	37,670	38,787	39,263	40,048	39,645	39,371	39,379	39,385	40,065	40,113
Graduate (Annual) Student FTE	8,049	8,136	8,187	8,248	8,034	7,937	7,821	7,793	7,870	7,712
9-Month Filled FTE Positions	1,259	1,232	1,205	1,111	1,142	1,178	1,189	1,206	1,190	1,203
Headcount per 9-month filled	31.1	32.7	33.9	37.5	36.2	35.2	35.1	34.4	35.2	34.8
Graduate HC per 9-month filled	6.6	6.9	7.1	7.6	7.1	6.8	6.7	6.5	6.7	6.5
Student FTE per 9-month filled	21.4	22.5	23.2	25.5	24.4	23.4	23.2	22.8	33.7	33.4
Graduate FTE per 9-month filled	4.4	4.5	4.5	5.0	4.7	4.4	4.4	4.3	6.6	6.4
9- & 12-Mo. Filled FTE Positions	1,597	1,565	1,540	1,464	1,509	1,558	1,563	1,917	1,873	1,884
Headcount per 9- & 12-mo. filled Fac.	24.5	25.7	26.5	28.5	27.4	26.6	26.7	21.6	22.4	22.2
Grad. HC per 9- & 12-mo. filled Fac.	5.2	5.5	5.5	5.8	5.4	5.2	5.1	4.1	4.2	4.2
Student FTE per 9- & 12-mo. filled	16.9	17.7	18.2	19.3	18.5	17.7	17.6	14.3	21.4	21.3
Graduate FTE per 9- & 12-mo. filled	3.5	3.5	3.6	3.8	3.5	3.3	3.3	2.7	4.2	4.1
Tenured Faculty	822	825	829	817	827	822	821	832	833	834
Headcount per Tenured Faculty	47.6	48.8	49.3	51.1	49.9	50.5	50.9	49.8	50.3	50.2
Grad. HC per Tenured Faculty	10.2	10.4	10.3	10.4	9.9	9.8	9.7	9.4	9.5	9.4
Student FTE per Tenured Faculty	32.8	33.6	33.7	34.7	33.7	33.5	33.6	33.0	48.1	48.1
Graduate FTE per Tenured Faculty	6.7	6.7	6.6	6.7	6.4	6.3	6.3	6.2	9.4	9.2

*Beginning in 2015-16, Filled Faculty FTE includes E&G funded, and non-E&G funded (C&G and Auxiliary) faculty.

Notes: The College of Medicine faculty and fall headcount are included in this report. FTE is defined by the national standard, and does not include M.D. Instruction. Source: Operating Budget File, Tenure and Benefits Survey, Preliminary (fall headcount) and Final (student FTE) Student Instruction Files

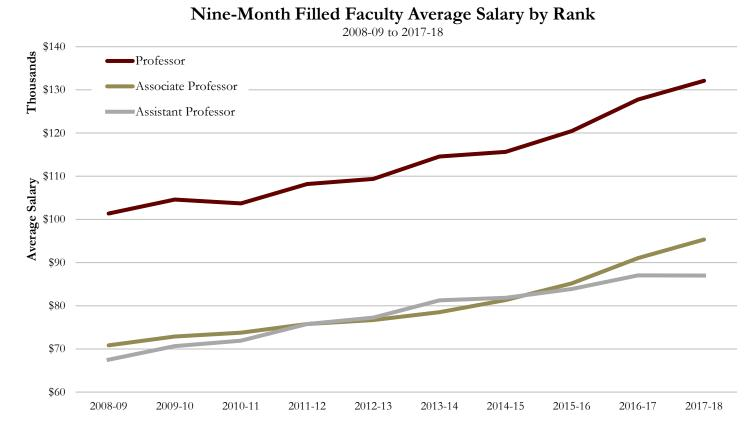


Mean	Salary	bv I	Rank for	Nine-Month	Filled	Faculty, 2017-18
mican	Jarary	∪y ⊥			I mcu.	Laculty, 2017-10

		Associate	<u>Assistant</u>	
<u>College</u>	Professor	Professor	Professor	<u>Other</u>
Arts & Sciences	\$127,833	\$86,304	\$82,982	\$47,866
Business	\$178,627	\$164,773	\$161,059	\$79,457
Communication & Information	\$119,634	\$94,934	\$80,350	\$74,077
Criminology & Criminal Justice	\$144,155	\$95,519	\$77,689	
Education	\$117,832	\$86,721	\$74,610	\$63,559
Engineering	\$142,043	\$103,243	\$91,865	
Entrepreneurship	\$121,804			\$82,128
Fine Arts	\$94,290	\$78,039	\$64,466	\$57,824
Hospitality	\$131,789		\$107,670	\$60,241
Human Sciences	\$131,529	\$91,645	\$77,198	\$68,100
Law	\$208,519	\$166,011	\$125,781	\$72,258
Motion Picture Arts	\$154,051	\$80,569		\$134,308
Music	\$99,212	\$73,840	\$68,720	\$71,164
Nursing	\$129,722	\$95,346	\$84,033	\$79,781
Social Sciences & Public Policy	\$140,279	\$102,667	\$88,781	\$81,939
Social Work	\$119,515	\$86,834	\$81,306	\$61,449
Nine-month Mean	\$132,108	\$90,763	\$77,973	\$84,585

Note: Average faculty salaries calculated on filled, full-time positions only. The overall nine-month mean includes faculty in non-academic areas. Faculty positions reported exclude College of Medicine. See page 74 of this book for College of Medicine mean salaries.

Source: Operating Budget File 2017-18



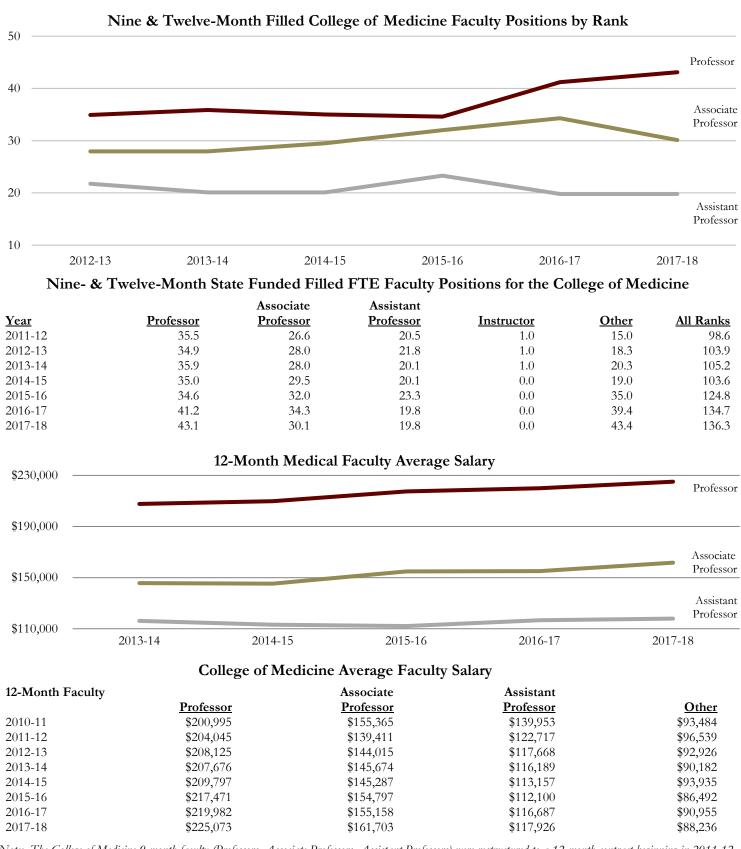
Nine-Month Filled Faculty Average Salary by Rank

Year	Professor	Percent <u>Increase</u>	Associate <u>Professor</u>	Percent <u>Increase</u>	Assistant <u>Professor</u>	Percent <u>Increase</u>
2002-03	\$85,173	4.8%	\$59,981	3.2%	\$54,627	3.4%
2003-04	\$88,150	3.5%	\$61,202	2.0%	\$55,925	2.4%
2004-05	\$89,092	1.1%	\$62,495	2.1%	\$58,105	3.9%
2005-06	\$92,222	3.5%	\$65,384	4.6%	\$60,094	3.4%
2006-07	\$98,609	6.9%	\$68,792	5.2%	\$65,4 10	8.9%
2007-08	\$100,431	1.9%	\$ 70 , 661	2.7%	\$66,393	1.5%
2008-09	\$101,364	0.9%	\$70,836	0.3%	\$67,504	1.7%
2009-10	\$104,603	3.2%	\$72,88 0	2.9%	\$70,639	4.6%
2010-11	\$103,696	-0.9%	\$73,755	1.2%	\$71,900	1.8%
2011-12	\$108,176	4.3%	\$75,779	2.7%	\$75,746	5.4%
2012-13	\$109,378	1.1%	\$76,674	1.2%	\$77,229	2.0%
2013-14	\$114,574	4.8%	\$78,495	2.4%	\$81,255	5.2%
2014-15	\$115,641	0.9%	\$81,337	3.6%	\$81,835	0.7%
2015-16	\$120,467	4.2%	\$85,163	4.7%	\$83,867	2.5%
2016-17	\$127,745	6.0%	\$91,048	6.9%	\$87,034	3.8%
2017-18	\$132,108	3.4%	\$95,341	4.7%	\$86,977	-0.1%

Note: Beginning in 2015-16, Filled Faculty FTE includes E&G funded, and non-E&G funded (C&G and Auxiliary) faculty. Average faculty salaries calculated on filled, full-time positions only; does not include the College of Medicine (see page 74 for College of Medicine mean salaries). Source: Operating Budget File

Florida State University – Office of Institutional Research – ir.fsu.edu

College of Medicine Faculty



Note: The College of Medicine 9-month faculty (Professors, Associate Professors, Assistant Professors) were restructured to a 12-month contract beginning in 2011-12. Beginning in 2015-16, Filled Faculty FTE and Filled Faculty Average Salary includes E&G funded, and non-E&G funded (C&G and Auxiliary) faculty.

Source: Operating Budget File

The universities listed below are those from which four or more instructional faculty earned their doctorate. Over 92% of full-time instructional faculty at FSU have an earned doctorate. This table was last updated in 2018.

<u>University</u>	<u>Number</u>	<u>University</u> <u>Nu</u>	umber
Arizona State University	15	University of California - Los Angeles	16
Brown University	11	University of California - San Diego	6
California Inst. of Technology	7	University of California - Santa Barbara	5
Carnegie Mellon University	5	University of Chicago	25
Columbia University	14	University of Cincinnati	4
Cornell University	11	University of Florida	34
Duke University	13	University of Georgia	20
Florida State University	235	University of Illinois	30
Harvard University	20	University of Iowa	7
Indiana University	28	University of Kansas	6
Iowa State University	7	University of Kentucky	6
Johns Hopkins University	6	University of Maryland	6
Massachusetts Institute of Technology	7	University of Massachusetts - Amherst	6
Michigan State University	16	University of Miami	8
New York University	15	University of Michigan	24
North Carolina State University	8	University of Minnesota	13
Northwestern University	12	University of Missouri	9
Nova Southeastern University	4	University of North Carolina - Chapel Hill	25
Ohio State University	20	University of Notre Dame	7
Pennsylvania State University	24	University of Pennsylvania	17
Princeton University	15	University of Pittsburgh	5
Purdue University	14	University of Rochester	10
Rice University	5	University of Southern California	10
Rutgers University	12	University of Tennessee	11
Stanford University	18	University of Texas - Austin	33
SUNY - Stony Brook	8	University of Toronto (Canada)	4
Syracuse University	5	University of Utah	5
Texas A & M University	10	University of Virginia	17
University of Alabama	6	University of Washington	9
University of Alabama-Birmingham	4	University of Western Ontario (Canada)	4
University of Arizona	10	University of Wisconsin - Madison	20
University of British Columbia (Canada)		Vanderbilt University	8
University of California - Berkeley	29	Virginia Polytechnic & State University	8
University of California - Davis	4	Washington University - St. Louis	5
University of California - Irvine	4	Yale University	12

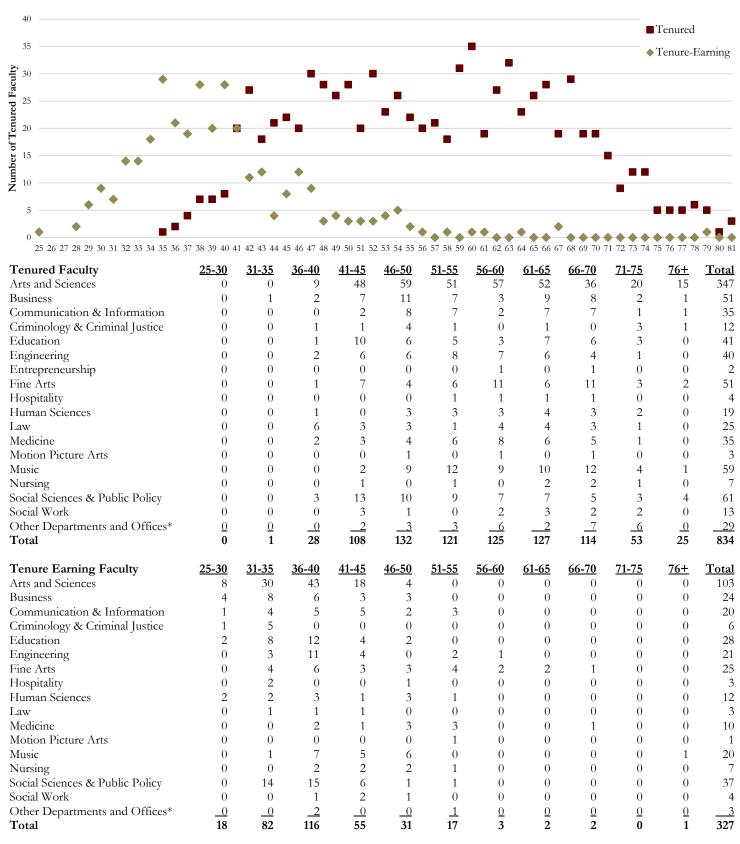
Florida State University defines "Instructional Faculty" in salary surveys and studies as 9- and 12-month faculty with limited or no administrative responsibilities who have one of the following characteristics:

Ranked faculty titles of Eminent Scholar, Professor, Associate Professor, Assistant Professor, Instructor, or Lecturer (including those with administrative titles of assistant dean, chair, associate/assistant chair, associate/assistant program director); or

Non-ranked faculty who teach more than one course including those with titles of Associate-In, Assistant-In, and Research Associate/Scholar Scientist, and College of Medicine Faculty Administrator.

Source: Office of Institutional Research; CDS Instructional Faculty

Tenured Faculty by Age, 2017-18



* Other departments and offices include: Office of Distance Learning, The Graduate School, ISPA, LSI, National High Magnetic Field Lab., Office of the President, Office of the Provost, Office of Research, PC Campus, Center for Civic Education & Service, and Undergraduate Studies.

Source: Office of Institutional Research (Employee File)

The nature of faculty involvement in the governance system of Florida State University is set forth in the Constitution of the University, which designates the Faculty Senate as the basic legislative body of the institution. This structure has been in place since May 1931, when an amendment to the institution's constitution establishing the Senate was adopted by the general faculty and approved by the Board of Control of the state. A number of major amendments have been made since that time relating to elections, committees, and other matters. Prior to 1974 the President of the University was the presiding officer of the Senate, but an amendment that year changed the procedure to stipulate that the Senate elect annually its own President from the elected Senators comprising the body.

The Faculty Senate is composed of at least one elected representative from each college and school and one representative each from the Librarians and the Developmental Research School. Except for the two latter representatives, only full-time instructors, assistant professors, associate professors, and professors are eligible for representation in and election to the Senate. Senators serve two-year terms which begin at the April meeting of the Senate, at which time the President of the Senate is elected. The Steering Committee is composed of seven members elected by the voting members of the Senate to staggered two-year terms; the President of the Senate serves as chair of the committee.

The Faculty Senate formulates measures for maintaining a comprehensive educational policy and for maximum use of the University's intellectual resources. It determines and defines University-wide policies on academic matters, including Liberal Studies policy, admission, grading standards, and requirements for the awarding of degrees. The Senate may also formulate opinions on any subject of interest to the University and adopt resolutions thereon.

Presidents of the Faculty Senate

Wayne C. Minnick	1973-74	Alan Mabe	1990-92
Fred L. Standley	1974-75	Fred Leysieffer	1992-94
Wayne C. Minnick	1975-76	Marilyn Young	1994-96
James E. Pitts	1976-77	Marie Cowart	1996-98
Gregory R. Choppin	1977-78	Robley Light	1998-00
James É. Pitts	1978-79	Karen Laughlin	2000-02
Clifford K. Madsen	1979-80	Valliere Richard Auzenne	2002-05
Fred L. Standley	1980-81	James Cobbe	2005-07
Katherine B. Hoffman	1981-82	Jayne Standley	2007-09
H. Frederick Kreimer	1982-83	Eric C. Walker	2009-11
Steve Edwards	1983-85	Sandra Lewis	2011-13
*H. Frederick Kriemer	1984-85	Gary Tyson	2013-15
Merrill B. Hintikka	1985-87	Susan Fiorito	2015-17
**James E. Pitts	1987-88	Todd Adams	2017-
Leo Sandon	1988-90		

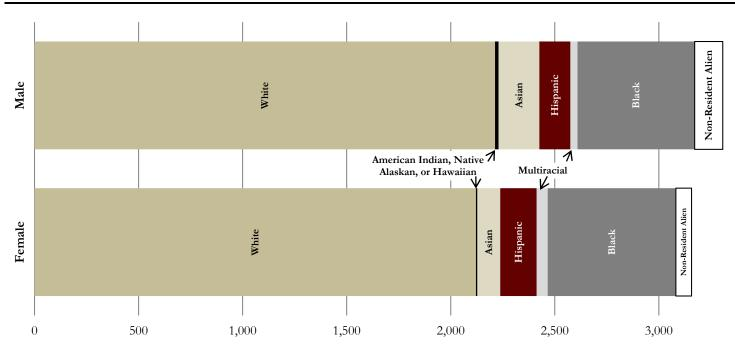
- * Elected Senate President for the remainder of Dr. Edwards' term when Edwards became the Dean of the Faculties.
- ** After the death of Dr. Hintikka on January 1, 1987, Dr. Pitts was authorized to fulfill functions of the President for the remainder of the term. Dr. Pitts was elected President for the 1987-88 term.

2018-2019 Steering Committee

- Todd Adams (President) Kristine Harper (Vice Chair) Bridgett Birmingham Eric Chicken Petra Doan Charles Hofacker Nancy Rogers Jayne Standley
- Arts and Sciences Arts and Sciences Strozier Library Arts and Sciences Social Sciences Business Music Music

Online Resource: The Faculty Senate's website can be accessed online at: <u>http://facsenate.fsu.edu/</u>

Full-Time Employees by Occupational Category, Ethnicity & Gender, Fall 2017



Occupational Category	Asian	Black	Hispanic	American Indian	Hawaiian/ Pacific	White	Non-Res. Alien	Multi- Racial	Total
Total Full-Time Employees	306	1,179	324	16	8	4,334	210	87	6,464
Female	110	616	175	5	2	2,121	75	53	3,157
Male	196	563	149	11	6	2,213	135	34	3,307
Faculty - Instructional, Research, Public Service	222	80	92	4	0	1,368	186	22	1,974
Female	71	47	43	1	0	549	65	16	792
Male	151	33	49	3	0	819	121	6	1,182
Librarians, Other Teaching, Instr. Support	16	84	54	2	1	437	4	9	607
Female	10	55	33	1	1	296	2	8	406
Male	6	29	21	1	0	141	2	1	201
Management	2	28	11	0	1	263	1	4	310
Female	0	16	2	0	0	130	1	3	152
Male	2	12	9	0	1	133	0	1	158
Business & Financial Operations	10	174	47	0	2	636	2	15	886
Female	8	120	39	0	1	451	2	10	631
Male	2	54	8	0	1	185	0	5	255
Computer, Engineering, & Science	29	47	26	2	3	502	12	11	632
Female	8	15	4	0	0	117	2	1	147
Male	21	32	22	2	3	385	10	10	485
Community Service, Legal Arts, & Media	10	70	40	2	0	357	4	11	494
Female	5	39	21	0	0	174	2	5	246
Male	5	31	19	2	0	183	2	6	248
Healthcare Practitioners & Technical	5	22	5	1	0	80	1	1	115
Female	3	18	4	0	0	55	1	0	81
Male	2	4	1	1	0	25	0	1	34
Service	2	426	14	2	1	176	0	3	624
Female	0	173	6	1	0	45	0	2	227
Male	2	253	8	1	1	131	0	1	397
Office and Administrative Support	8	180	30	3	0	363	0	11	595
Female	5	133	23	2	0	298	0	8	469
Male	3	47	7	1	0	65	0	3	126
Natural Resources, Construction, & Maint.	2	64	5	0	0	149	0	0	220
Female	0	0	0	0	0	6	0	0	6
Male	2	64	5	0	0	143	0	0	214
Production, Transportation & Moving	0	4	0	0	0	3	0	0	7
Female	0	0	0	0	0	0	0	0	0
Male	0	4	0	0	0	3	0	0	7

Source: IPEDS, 2017-18 Human Resources Survey

State Appropriated	Employee Raise	Information -	Percentages
11 1			

YEAR	FACULTY	<u>A & P</u>	CAREER SERVICE/USPS		
1991-92 e	0.00 *	0.00	0.00		
1992-93	0.00 *	0.00	0.00		
1992-94 b	3.00 t	3.00	3.00		
1994-95 c	4.00 t	4.00	4.00		
1995-96 a	3.00 t	3.00	3.00		
1996-97 a	3.00 t, p	3.00	3.00		
1990-97 a 1997-98 a	All 12-month Employees	All 9-month Employees	All 10-month Employees		
1997-90 a	\$1,200 (if salary is < \$20,000)	\$900 (if salary is $<$ \$15,000)	1,000 (if salary is < $16,666$)		
	$$1,200 ext{ (if salary is $ $20,000)}$ \$1,000 (if salary is \$20,001 to \$36,000)	\$750 (if salary is $$15,000$) (if salary is $$15,001$ to $$27,000$)	\$834 (if salary is \$16,667 to \$30,000)		
	2.78% (if salary is $>$ \$36,000)				
1000 00 1		2.78% (if salary is > \$27,000)	2.78% (if salary is > \$30,000)		
1998-99 b	$\frac{\text{Out of Unit Faculty}^{**}}{200.66}$	$\underbrace{\text{Out of Unit A&P}}_{\text{$1200}(5,-1)} \times \underbrace{\text{$20000}}_{\text{$20000}}$	$\underbrace{\text{Out of Unit USPS}}_{\text{@1 200},(5,-1)} \times \underbrace{\text{@20 000}}_{\text{@20 000}}$		
	\$1,200 (if salary is < \$20,000)	\$1,200 (if salary is < \$20,000)	\$1,200 (if salary is < \$20,000)		
	\$1,000 (if salary is \$20,001 to \$36,000)	\$1,000 (if salary is \$20,001 to \$36,000)	\$1,000 (if salary is \$20,001-\$36,000)		
1000 001	2.78% (if salary is > \$36,000)	2.78% (if salary is > \$36,000)	2.78% (if salary is > \$36,000)		
1999-00 b	2.80 j	2.80 (\$1,000 minimur			
2000-01 b	2.50	2.50	2.50		
2001-02 c	2.50 k	2.50 (\$600 minimum)			
2002-03 b	2.50 1	2.50 (\$600 minimum)			
2003-04 d	2.00 m	2.00 m	2.00 m		
2004-05	0.00 n	0.00 n	0.00 n		
2005-06 i	3.60	3.60	3.60		
2006-07 b	3.00	3.00	3.00		
2007-08	0.00 n	0.00 n	0.00 n		
2008-09	0.00	0.00	0.00		
2009-10	0.00	0.00	0.00		
2010-11	0.00	0.00	0.00		
2011-12	0.00	0.00	0.00		
2012-13	0.00	0.00	0.00		
2013-14 b	\$1,400 (if salary <= \$40,000)	\$1,400 (if salary <= \$40,000)	\$1,400 (if salary <= \$40,000)		
	\$1,000 (if salary >\$40,000)	\$1,000 (if salary > \$40,000)	1,000 (if salary > $40,000$)		
2014-15	0.00	0.00	0.00		
2015-16	0.00	0.00	0.00		
2016-17	0.00	0.00	0.00		
2017-18	0.00	0.00	0.00		
Notes:					
a Effective Ja	nuary 1				
b Effective O					
c Effective N					
d Effective D					
	or 1991-92 were to be effective January 1, 1992; fina ida Supreme Court ruled the legislature did not hav 1992				
	ugust 1 for 12-month employees; August 9 for 9-mo	onth faculty.			
	nanent rate adjustments were awarded to 130 faculty				
p 9% perman	9% permanent rate adjustment was awarded to 41 professors under the Professor Excellence Program.				
	motions paid from available funds.				
	faculty, there is a \$500 minimum for 9-month, \$667	tor 12-month; promotions; & the remaining am	ount of the 2.788% pool is for dept merit.		
	A&P, there is a merit pool of 2.788%. USPS: AFSCME employees get 3% across the board	with a \$1,000 minimum DBA stops are adjust	d by the top two tiers of the three tier plan; ENA		
	e going up by 3%.	i with a \$1,000 minimum; PDA steps are adjuste	a by the top two tiers of the three tier plan; FINA		
	faculty, there is a \$500 min. for 9-month, and \$667 i	nin. for 12-month.			
	rage. Includes merit, minimums, and most of the co		e \$600 for 9-month and \$800 for 12-month; out-		
of-unit :	of-unit faculty minimum was \$600 for 12-month				
l Faculty min	imums were \$450 for 9-mo., \$500 for 10-mo. & \$60	00 for 12-mo. Cost of promotions was paid from	n rate/salary provided for vacant salary positions.		

Faculty minimums were \$450 for 9-mo., \$500 for 10-mo. & \$600 for 12-mo. Cost of promotions was paid from rate/salary provided for vacant salary position Faculty minimum/maximum increases were \$375/\$1,050 for 9-month, \$417/\$1,167 for 10-month, and \$600/\$1,400 for 12-month. Cost of promotions was m paid from rate and salary provided for vacant salary positions. The minimum/maximum increases for A&P and Career Service/USPS employees were \$500/\$1,400.

\$1,000 one-time bonus n

Source: FSU Budget Office Online Resource: Position and rate information is available on the Budget Office website at <u>http://budget.fsu.edu/Positions-Rate</u>

Awards and Honors



Photo: FSU Photography Services

2018-19 Lawton Distinguished Professor Pamela L. Perrewé Management Eminent Scholar Chairs have been established to attract outstanding faculty to the Florida State University to provide excellence in teaching and research in a designated scholarly field. These Chairs are established through contributions from the private sector and matching funds from the State of Florida. As of July 2017, Florida State University had the following Eminent Scholar Chairs.

Department

Eminent Scholar Chair

Ada-Belle Winthrop-King in French Bank of America in Finance (formerly Barnett Bank) Ben Weider in Napoleonic and French Revolutionary Studies Burt Reynolds in Regional and Professional Theatre Charlotte Edwards Maguire, M.D. Endowed Chair in Geriatrics Curtis Mayes Orpheus Chair in Musicology DeVoe L. Moore & Family for the Study of Critical Issues in Economic Policy and Government Don Fuqua in Engineering and Science Edward Ball in International Law Embarq in Engineering Eminent Scholar Chair in Family & Child Sciences Fannie Wilson Smith in Banking Francis Eppes Eminent Scholar Frank & Yolonde Fowler in Biological Sciences FSCW / Conradi Memorial Eminent Scholar George R. Langford Family in Arts and Sciences Gus A. Stavros in Economic Education Harold & Barbara Chastain in Real Estate Haywood & Betty Taylor in Business Administration Jerry Collins in Public Administration Jim and Betty Ann Rodgers in Medicine John & Hallie Quinn for Renewal of American Heritage and American Free Enterprise John R. Kerr in Marketing LeRoy Collins in Civic Education and Political Science Lucille P. and Elbert B. Shelfer in Music Marcus Bailey and Betty Graves Shelfer in Music Theatre Maximillian E. and Marion O. Hoffman in Theatre Patty Hill Smith in Finance Payne H. and Charlotte Hodges Midyette in Insurance Pearl S. Tyner Distinguished Professor Reubin O'D. Askew in Florida Government and Politics Richard W. Ervin in Law Rod and Hope Brim in Economics Ronald and Carolyn Hobbs in Statistics Sir M. James Lighthill in Mathematics & Computational Science Syde P. Deeb in Political Science Thomas L. Williams, Jr. in Information & Management Sciences Tobias Simon Chair in Public Law University Eminent Scholar Chair in Engineering William H. & Lucyle T. Werkmeister in Philosophy William H. & Lucyle T. Werkmeister in Philosophy William R. & Lenore Mote in Fisheries Ecology & Enhancement William R. & Lenore Mote in Marine Biology Unnamed Chair Unnamed Chair Unnamed Chair Unnamed Chair Unnamed Chair Unnamed Chair Wiley and Lucilla Housewright in Music Bernard F. Sliger in Engineering

Joy S. Jinks in Community & Organizational Change Mildred and Claude Pepper in Social Gerontology Mina Jo Powell in Neuromuscular & Neurological Sciences SunTrust in Trust and Investment Management University Eminent Scholar Chair Vincent V. & Agatha Thursby Modern Languages Finance History Theatre Medicine Music Economics/Social Sciences Mechanical Engineering Law Electrical & Computer Engineering Family & Child Sciences/Human Sciences Finance Psychology **Biological Sciences** Psychology Classics Economics/Education Risk Mgmt/Insur., Real Estate & Bus. Law Management Public Administration & Policy Biomedical Sciences/Medicine

Social Sciences/Economics Marketing Political Science Music Music/Music Theatre Theatre Finance Risk Mgmt/Insur., Real Estate & Bus. Law Dance Public Administration & Policy Law Economics Statistics Mathematics Political Science Management Information Systems Law Engineering Philosophy Philosophy **Biological Science Biological Science** Communication Communication Communication Information/Library Science Information/Library Science Information/Library Science Music Engineering Urban and Regional Planning Sociology/Aging Medicine Finance NHMFL

Visual Arts & Dance

Person Filling Chair

Martin Munro James Ang Rafe Blaufarb Visiting - Heather Provost Ken Brummel-Smith Denise Von Glahn

Keith Ihlanfeldt Farrukh Alvi Frederick Abbott Jim Zheng Francis D. Fincham David Humphrey Roy Baumeister Peter Frasere Karl Anders Ericsson Visiting - Susan Rotroff James D. Gwartney Visiting – G. Stacy Sirmans Pamela L. Perrewe Richard Feiock Pradeep Bhide

R. Mark Isaac Joe Cronin Carol Weissert Multiple (17) Douglas Fisher Kevin Covert Yingmei Cheng Patricia Born Gerri Houlihan Frances Berr Amit Agarwal David A. Macpherson Deb Sinha Mohammed Hussaini William D. Berry Bruce Lamont Fernando Teson Lou Cattafesta Alfred Mele Michael Ruse Pete Peterson Visiting - Peter Edmunds John Mayo Marilyn Young Ed Worting Ronald Blazek Thomas Hart Jane Robbins Rotating

Vacant Vacant Vacant Vacant Vacant Vacant Vacant

Eppes Professors

The Eppes professorship is named after Francis Eppes, the grandson of President Thomas Jefferson, who played a vital role in convincing the Florida Legislature to locate The Seminary West of the Suwannee, FSU's institutional predecessor, in Tallahassee. Over and above professors holding the university's Eminent Scholar chairs, the Francis Eppes Professorship is the ultimate honor, given to a few professors who are ranked at the very top of their field, who portray genuine leadership qualities and who are committed role models for their students. The Eppes professors are often deemed "Super Professors" because of the high quality of their character, vision and intellect.

Eppes Professor	<u>Department</u>	Date of Designation
Charles R. McClure	Information Studies	August 9, 1999
Ellen T. Zwilich	Music	August 9, 1999
Gerald R. Ferris	Management	August 8, 2000
Leonard L. LaPointe	Communication Disorders	August 8, 2000
Robert O. Butler	English/Creative Writing	August 8, 2000
Suzanne Farrell	Dance	August 8, 2000
John T. Scholz	Political Science	August 8, 2001
Max D. Gunzburger	Scientific Computing	August 8, 2002
Roy F. Baumeister	Psychology	December 23, 2002
Philip Froelich	Oceanography	August 8, 2003
Harold M. Kroto	Chemistry & Biochemistry	October 1, 2004
David C. Larbalestier	Mechanical Engineering/NHMFL	July 1, 2006
Barbara R. Foorman	School of Teacher Education	August 9, 2006

Daisy Parker Flory Alumni Professors

The award was established in 1985 to honor Dr. Daisy Parker Flory, Professor of Political Science, who was Dean of the Faculties from 1973 until her retirement in 1984. The award is given to recognize and honor faculty who have contributed to the University through their exemplary and sustained service to students, faculty, discipline/profession, and community.

Daisy Parker Flory Alumni Professors	<u>Department</u>	Date of Designation
Clifford K. Madsen	Music	1985-86
Fred Standley	English	1985-86
Patricia Y. Martin	Sociology	1989-90

McKenzie Professors

These awards, funded by Sarah P. and W. Guy McKenzie, Sr. (formally funded by the FSU Foundation), honor full-time, tenured professors who exemplify high standards of performance in teaching, research and service.

McKenzie Professors	<u>Department</u>	Date of Designation
Janet G. Burroway	English	1987
Thomas R. Dye	Government; Policy Sciences	1987
Jaako Hintikka	Philosophy	1987
Louis N. Howard	Mathematics	1987
William O. Winstead	Music	1987
Karen J. Berkley	Psychology	1989
David K. Kirby	English	1989
Christopher Hunter	Mathematics	1991

Named Professorships are a means of recognizing and honoring outstanding faculty in the colleges of Florida State University.

Named in 1999-2000 William J. Cloonan Nancy T. de Grummond Zachary Fisk Stanley E. Gontarski Vasken Hagopian Frances C. James Neil T. Jumonville David E. Loper Alan G. Marshall Joseph R. McElrath Richard L. Pfeffer Melvin E. Stern Walter R. Tschinkel Richard K. Wagner Jack T. Fiorito Carol A. Darling Richard R. Portman Andre Thomas William D. Berry David A. MacPherson Willa Jo (Jawole) Zollar

Named in 2000-2001

Wendy Bishop John L. Bryant John A. Corrigan John G. Dorsey Marc E. Freeman William F. Herrnkind Robert A. Holton Thomas E. Joiner John E. Kelsay Kirby W. Kemper William T. Lhamon Nancy H. Marcus Ian W. McKeague Sheila Ortiz-Taylor Joseph F. Owens Mark F. Pietralunga Mark A. Riley Friedrich K. Stephan W. Jeffrey Tatum Joseph K. Torgesen K. Michele Kacmar Amy M. Wetherby Marilyn J. Young Joseph C. Beckham Namas Chandra Michael H. Peters Hsu-Pin (Ben) Wang Emily M. Haymes Robert J. Moffatt Douglas W. Kiefer Frank Kowalsky Jayne M. Standley Melissa A. Hardy David W. Rasmussen C. Aaron McNeece Cynthia J. Hahn

Title of Named Professorship Richard L. Chapple Prof. of Modern Languages & Linguistics M. Lynette Thompson Professor of Classics Paul A. M. Dirac Professor of Physics Sarah Herndon Professor of English Joseph E. Lannutti Professor of Physics Pasquale Graziadei Professor of Biological Science William Warren Rogers Professor of History George W. Devore Professor of Geological Sciences Kasha Professor of Chemistry William Hudson Rogers Professor of English Carl-Gustaf Rossby Professor of Meteorology V. W. Ekman Professor of Oceanography Margaret Y. Menzel Professor of Biological Science Alfred Binet Professor of Psychology J. Frank Dame Professor of Management Margaret Rector Sandels Professor of Human Sciences Gordon Sawyer Professor of Recording Arts Owen F. Sellers Professor of Music Marian D. Irish Professor of Political Science Abba Lerner Professor of Economics Nancy Smith Fichter Professor of Dance

<u>1 Title of Named Professorship</u>

Kellogg W. Hunt Professor of English Orville G. Harrold Professor of Mathematics Edwin S. Gaustad Professor of Religion Katherine Blood Hoffman Professor of Chemistry Lloyd M. Beidler Professor of Biological Science Robert K. Godfrey Professor of Biological Science Matthew Suffness Professor of Chemistry Bright-Burton Professor of Psychology Richard L. Rubenstein Professor of Religion John David Fox Professor of Physics George M. Harper Professor of English Mary Sears Professor of Oceanography Ralph A. Bradley Professor of Statistics Francis G. Townsend Professor of English Guenter Schwarz Professor of Physics Victor Oelschläger Professor of Modern Languages Raymond K. Sheline Professor of Physics Curt P. Richter Professor of Psychology & Neuroscience Olivia Nelson Dorman Professor of Classics Robert M. Gagne Professor of Psychology & Education Charles A. Rovetta Professor of Management L. L. Schendel Professor of Communication Disorders Wayne C. Minnick Professor of Communication Allan Tucker Prof. of Educational Policy Studies & Leadership Krishnamurty Karamcheti Professor of Engineering Elvin J. Dantin Professor of Engineering Simon Ostrach Professor of Engineering C. Etta Walters Professor of Exercise Science Georgia Alice Stamford Professor of Exercise Science Donald Brittain Professor of Cinematography Joseph A. White Professor of Music Ella Scoble Opperman Professor of Music Raymond F. Bellamy Professor of Sociology James H. Gapinski Professor of Economics Walter W. Hudson Professor of Social Work Gulnar K. Bosch Professor of Art History

College Arts & Sciences Business Human Sciences MP Arts Music Social Sciences Social Sciences Visual Arts & Dance

College

Arts & Sciences **Business** Communication Communication Education Engineering Engineering Engineering Human Sciences Human Sciences MP Arts Music Music Social Sciences Social Sciences Social Work Visual Arts & Dance **Department** Modern Languages & Ling. Classics Physics English Physics **Biological Science** History **Geological Sciences** Chemistry & Biochemistry English Meteorology Oceanography Biological Science Psychology Management Family & Child Sciences Motion Picture Arts Music Political Science Economics Dance

Department

English Mathematics Religion Chemistry & Biochemistry **Biological Science Biological Science** Chemistry & Biochemistry Psychology Religion Physics English Oceanography Statistics English Physics Modern Languages & Ling. Physics Psychology Classics Psychology Management **Communication Disorders** Communication Ed. Leadership & Policy Studies Mechanical Engineering Chemical Engineering Industrial & Manufacturing Eng. Nutrition, Food & Exercise Sci. Nutrition, Food & Exercise Sci. Motion Picture Arts Music Music Sociology Economics Social Work Art History

Named in 2001-2002

Bruce T. Boehrer Allan J. Clarke Elbio R. Dagotto Naresh S. Dalal William K. Dewar William Ross Ellington Roberto G. Fernandez Alan R. Lang Sharon E. Nicholson Doron Nof William H. Outlaw, Jr. Stephan von Molnar Mark D. Winegardner Sherwood W. Wise, Jr. Ronald E. Goldsmith Gary R. Heald Thomas G. Blomberg Shridhar K. Sathe John B. Ruhl Roy E. Delp John M. Geringer Isaac W. Eberstein

Named in 2002-2003

Howard A. Baer R. Bruce Bickley Philip L. Bowers James S. Brooks William C. Burnett Jeffrey P. Chanton Robert J. Contreras Timothy A. Cross John J. Fenstermaker Marie E. Krafft John R. Quine Thomas M. Roberts Pamela K. Coats Marcy P. Driscoll Adam J. Hirsch Carolyn A. Bridger S. Douglass Seaton Charles E. Connerly

Named in 2003-2004

Bettye Ann Case Jack E. Crow Dean Falk Robert J. Gellately Hunt Hawkins Ruby E. Krishnamurti Efstratios Manousakis Mary E. Pohl Amanda Porterfield Per Arne Rikvold Joseph B. Schlenoff Samuel L. Tabor David B. Whalley Xiaolei Zou Howard Goldstein Robert A. Reiser

Title of Named Professorship

Bertram H. Davis Professor of English Adrian E. Gill Professor of Oceanography Edward A. Desloge Professor of Physics Dirac Professor of Chemistry Pierre Welander Professor of Oceanography Michael J. Greenberg Professor of Biological Science Dorothy Lois Breen Hoffman Prof. of Modern Lang. & Ling. R. Robert Browning Professor of Psychology Heinz and Katharina Lettau Professor of Climatology Fridtjof Nansen Professor of Oceanography Peter H. Homann Professor of Biological Science Robert A. Kromhout Professor of Physics Janet G. Burroway Professor of English Lyman D. Toulmin Professor of Geological Sciences Richard M. Baker Professor of Marketing Theodore Clevenger, Jr., Professor of Communication Sheldon L. Messinger Professor of Criminology D. K. Salunkhe Professor of Food Science Joseph Story Professor of Law Walter S. James Professor of Voice Lewis V. Pankaskie Professor of Music Charles Meade Grigg Professor of Sociology

Title of Named Professorship

J. Daniel Kimel Professor of Physics Griffith T. Pugh Professor of English Dwight B. Goodner Professor of Mathematics Grace C. and William G. Moulton Professor of Physics Carl Henry Oppenheimer Professor of Oceanography John Widmer Winchester Professor of Oceanography James C. Smith Professor of Psychology Earl Frieden Professor of Chemistry and Biochemistry Fred L. Standley Professor of English Martin A. Schwartz Professor of Chemistry Charles W. McArthur Professor of Mathematics Robert B. Short Professor of Biological Science Robert C. Earnest Professor of Finance Leslie J. Briggs Professor of Educational Research David M. Hoffman Professor of Law John Boda Professor of Music Warren D. Allen Professor of Music William G. & Budd Bell Prof. of Urban & Regional Planning

Title of Named Professorship

Olga Larson Professor of Mathematics John and Geraldine P. Schuler Professor of Physics Hale G. Smith Professor of Anthropology Earl Beck Professor of History James M. McCrimmon Professor of English J. Stewart Turner Professor of Oceanography Donald Robson Professor of Physics Laura Jepsen Professor of Anthropology Robert A. Spivey Professor of Religion James Gust Skofronick Professor of Physics Leo Mandelkern Professor of Polymer Science Norman P. Heydenburg Professor of Physics E.P. Miles Professor of Computer Science Jule Charney Professor of Meteorology Donald M. Baer Professor of Comm. Sciences & Disorders Robert M. Morgan Professor of Instructional Systems

College Department English Arts & Sciences Oceanography Arts & Sciences Arts & Sciences Physics Arts & Sciences Chemistry & Biochemistry Oceanography Arts & Sciences Arts & Sciences Biological Science Modern Languages & Linguistics Arts & Sciences Arts & Sciences Psychology Arts & Sciences Meteorology Arts & Sciences Oceanography Arts & Sciences **Biological Science** Arts & Sciences Physics English Arts & Sciences Arts & Sciences Geological Sciences Business Marketing Communication Communication Criminology Criminology & Criminal Justice Human Sciences Nutrition, Food & Exercise Sciences Law Law

Music

Music

Sociology

College

College

Social Sciences

Music

Music

Department Arts & Sciences Physics Arts & Sciences English Arts & Sciences Mathematics Arts & Sciences Physics Arts & Sciences Oceanography Arts & Sciences Oceanography Arts & Sciences Psychology Arts & Sciences Chemistry & Biochemistry Arts & Sciences English Arts & Sciences Chemistry & Biochemistry Mathematics Arts & Sciences **Biological Science** Arts & Sciences Business Finance Education Ed. Psychology & Learning Systems Law Law Music Music Music Music Social Sciences Urban & Regional Planning

Department

Mathematics Arts & Sciences Physics Arts & Sciences Arts & Sciences Anthropology Arts & Sciences History Arts & Sciences English Arts & Sciences Oceanography Arts & Sciences Physics Arts & Sciences Anthropology Arts & Sciences Religion Physics Arts & Sciences Chemistry & Biochemistry Arts & Sciences Arts & Sciences Physics Arts & Sciences **Computer Science** Arts & Sciences Meteorology Communication Communication Disorders Ed. Psychology & Learning Systems Education

2003-2004 (cont.)

Emmanuel G. Collins Alice-Ann Darrow Eliza T. Dresang Eric P. Ohlsson Colleen L. Muscha Thomas L. Anderson Lynda J. Davis

Named in 2004-2005

Paul Cottle Henry Fuelberg Kenneth Roux Gershon Tenenbaum Justin Schwartz Bryan Goff Patrick Meighan Frances Berry Richard Feiock Robert Jay Turner

Named in 2005-2006

Bernd A. Berg Neil H. Charness Raymond R. Fleming Harrison B. Prosper Kenneth A. Taylor Lori J. Walters Kathleen Yancey Rolf A. Zwaan Theodore G. Chiricos Pamela S. Carroll Steven W. Van Sciver Nicholas F. Mazza

Named in 2008-09

Eric Baumer Tim Sass

Title of Named Professorship

John H. Seely Professor of Mechanical Engineering Irvin Cooper Professor of Music Eliza Atkins Gleason Professor of Information Studies Charles O. DeLaney Professor of Music Don Stowell, Jr. Professor of Theatre Jessie Lovano-Kerr Professor of Art Education Nellie-Bond Dickinson Professor of Dance

Title of Named Professorship

Steve Edwards Professor of Physics David W. Stuart Professor of Meteorology Kurt G. Hofer Professor of Biological Science Benjamin S. Bloom Professor of Education Jack E. Crow Professor of Engineering Robert T. Braunagel Professor of Music Alfred N. Tipton Professor of Music Frank Sherwood Professor of Public Administration Augustus B. Turnbull Professor of Public Administration Marie E. Cowart Professor of Epidemiology and Sociology

Title of Named Professorship

Paul A. Dirac Professor of Physics William G. Chase Professor of Psychology John Francis Dugan Prof. of Modern Languages & Ling. Kirby Kemper Professor of Physics Donald L. D. Caspar Professor of Biological Sciences Harry F. Williams Professor of French Kellogg W. Hunt Professor of English F. C. Donders Professor of Psychology William J. Wilson Prof. of Criminology & Criminal Justice Dwight L. Burton Professor of English Education John H. Gorrie Professor of Mechanical Engineering Patricia V. Vance Professor of Social Work

Title of Named Professorship

Allen E. Liska Professor of Criminology Charles & Joan Haworth Professor of Economics

College

Department Engineering Mechanical Engineering Music Music Therapy Information Studies Information Studies Music Music Theatre Theatre Visual Arts & Dance Art Education Visual Arts & Dance Dance

College

Arts & Sciences Arts & Sciences Arts & Sciences Education Engineering Music Music Social Sciences Social Sciences Social Sciences

College

Arts & Sciences Criminology Education Engineering Social Work

College

Criminology Social Sciences

Department

Physics Meteorology **Biological Science** Ed. Psychology & Learning Systems Mechanical Engineering/NHMFL Music Music Public Administration and Policy Public Administration and Policy Sociology

Department

Physics Psychology Modern Languages & Linguistics Physics **Biological Science** Modern Languages & Linguistics English Psychology Criminology & Criminal Justice Middle & Secondary Education Mechanical Engineering Social Work

Department

Criminology & Criminal Justice Economics

Source: Office of Faculty Development and Advancement

The Robert O. Lawton Distinguished Professor award is the highest honor faculty can bestow on a colleague. This award was first presented in 1957-58 and was known as the Distinguished Professor award until 1981 when it was renamed in honor of the late Vice President for Academic Affairs Robert O. Lawton. At that time past recipients also were designated Lawton Distinguished Professors.

Year	Recipient	Department	<u>Year</u>	Recipient	Department
1957-58	William Hudson Rogers	English	1996-97	Joseph Travis	Biological Science
1958-59	Marian Doris Irish	Government	1997-98	De Witt Sumners	Mathematics
1959-60	Anna Forbes Liddell	Philosophy	1998-99	Myles Hollander	Statistics
1960-61	Ernest Max Grunwald	Chemistry	1999-00	James J. O'Brien	Meteorology &
1961-62	Wiley Lee Housewright	Music			Oceanography
1962-63	Michael Kasha	Chemistry	2000-01	Christopher Tam	Mathematics
1963-64	Dorothy Hoffman	Modern Languages	2001-02	Nancy H. Marcus	Oceanography
1964-65	Carlisle Floyd, Jr.	Music	2002-03	Kirby W. Kemper	Physics
1965-66	Betty Monaghan Watts	Food and Nutrition	2003-04	David Kirby	English
1966-67	Raymond K. Sheline	Chemistry	2004-05	Not Awarded	C
1967-68	Gregory R. Choppin	Chemistry	2005-06	Jayne M. Standley	Music Therapy
1968-69	Eugene D. Nichols	Mathematics Ed.	2006-07	Alan G. Marshall	Chemistry &
1969-70	Earl Frieden	Chemistry			Biochemistry
1970-71	Ralph Allan Bradley	Statistics	2007-08	Walter Tschinkel	Biological Science
1971-72	Lloyd Mumbauer Beidler	Biological Science	2008-09	Stanley Gontarski	English
1972-73	Kellogg Wesley Hunt	English	2009-10	Richard K. Wagner	Psychology
1973-74	I. Richard Savage	Statistics	2010-11	Thomas E. Joiner	Psychology
1974-75	Daniel Ralph Kenshalo	Psychology	2011-12	Jawole Willa Jo Zollar	Dance
1975-76	Richard Gordon Fallon	Theatre	2012-13	Naresh S. Dalal	Chemistry &
1976-77	Elena Nikolaidi	Music			Biochemistry
1977-78	Richard L. Rubenstein	Religion	2013-14	Shridhar K. Sathe	Nutrition, Food &
1978-79	Seymour L. Hess	Meteorology			Exercise Science
1979-80	George M. Harper	English	2014-15	Mark A. Riley	Physics
	Harry M. Walborsky	Chemistry	2015-16	Max D. Gunzburger	Scientific Computing
1981-82	Robert Gilmer	Mathematics	2016-17	Joseph B. Schlenoff	Chemistry &
1982-83	Robert M. Gagne	Ed Research, Dev,			Biochemistry
		& Foundations	2017-18	Jeffrey Chanton	Earth, Ocean and
	J. Herbert Taylor	Biological Science			Atmospheric Sci.
1984-85	Leo Mandelkern	Chemistry	2018-19	Pamela L. Perrewé	Management
	Frank Proschan	Statistics			
	T.N. Krishnamurti	Meteorology			
	Daniel Simberloff	Biological Science			
	Werner Herz	Chemistry			
	Clifford K. Madsen	Music			
	Richard L. Greaves	History			
	Donald Robson	Physics			
1991-92	Nancy Smith Fichter	Dance			
	E. Imre Friedmann	Biological Science			
	James C. Smith	Psychology			
	Jayaram Sethuraman	Statistics			
	Kurt G. Hofer	Biological Science			
1995-96	Janet G. Burroway	English			

Source: Office of the President

The Distinguished Teacher award is the university's top award for teaching.

Year	<u>Recipient</u>	<u>Department</u>
1990	Ronald J. Clark	Chemistry
	Kurt G. Hofer	Biological Science
	Donald D. Horward	History
	Clifford K. Madsen	Music
	Edward K. Mellon	Chemistry
1991	James P. Jones	History
	William T. Lhamon	English
	Michael Rashotte	Psychology
	William Rogers	History
	Leo Sandon	Religion
1992	Janet G. Burroway	English
1993	David B. Levenson	Religion
1994	James C. Smith	Psychology
1995	Stephen P. Leach	Computer Science
1996	Eric C. Walker	English
1997	Carol A. Darling	Family & Child Sciences
1998	Kenneth A. Goldsby	Chemistry
1999	Dennis Moore	English
2000	Robert Reiser	Educational Research
2001	John Fenstermaker	English / American & Florida Studies
2002	Not Awarded	
2003	Shridhar K. Sathe	Nutrition, Food, & Exercise Science
2004	Karen B. Everage	Mathematics
2005	Charles Ouimet	Medicine
2006	Pamela Carroll	Middle & Secondary Education
2007	David Kirby	English
2008	William Christiansen	Finance
2009	Mark Ziegler	Communication
2010	Pamela K. Coats	Finance
2011	Jill Quadagno	Sociology
2012	Lenore McWey	Family & Child Sciences
2013	Matthew Shaftel	Music
2014	Annette Schwabe	Sociology
2015	Patricia Spears Terebelski	Biological Science
2016	Lisa Scott	Communication Science & Disorders
2017	Arthur A. Raney	Communication
2018	Gregory Erickson	Biological Science

Source: Office of the President

University Teaching Awards

Excellence in Undergraduate Teaching Awards were first awarded in 1962-63 and were then designated as the Coyle E. Moore, Jr. Awards. They were continued (and overlapped) as the George Miller Teaching Awards in 1966-67 and 1967-68, the Amoco/Standard Oil Foundation Awards from 1967 through 1977, the President's Teaching Awards from 1977-78 through 1984-85, and beginning in 1985-86, they were designated as the University Teaching Awards.

The Coyle E. Moore, Jr. Award

		<u></u>	<u></u>		
1962-63 James P. Jones	History	<u>1963-64</u> William W. Rogers	History	<u>1964-65</u> Katherine Hoffman	Chemistry
<u>1965-66</u> Steve Edwa r ds	Physics	1966-67 Michael J. Shaara	English	<u>1967-68</u> Ingrid Tiesler	Modern Languages
		<u>The George Mi</u>	ller Teaching Award		
<u>1966-67</u> Eva May Atwood	Modern Languages	<u>1967-68</u> Robley Light	Chemistry		
	<u> </u>	Amoco/Standard	Oil Foundation Awards	<u>i</u>	
1967 Homer A. Black Donald D. Horward Dorothy M. Schlitt 1970	Business (Accounting) History Science Education	1968 Richard Baker, Jr. Joann James Robert J. Kansky 1971	Marketing Modern Languages Mathematics Education	1969 Harrison Chase William H. Heflin William H. Long 1972	Geography Foreign Language Ed. Meteorology
Azzurra B. Givens Edward K. Mellon Charles T. Wellborn	Modern Languages Chemistry Religion	Ronald J. Clark Carolyn J. Schluck Jerome H. Stern	Chemistry Elementary Education English		Government Classics Habilitative Science
<u>1973</u> John J. Carey Marilyn P. Gombosi Kay Judkins	Religion Music Clothing & Textiles	<u>1974</u> David L. Ammerman Janet G. Burroway James C. Smith	History English Psychology	<u>1975</u> William T. Lhamon Hans S. Plendl Robert Rubanowice	English Physics History
<u>1976</u> Eugene J. Crook Robert Carter Morris Marjorie Sparkman	English Physics Nursing	<u>1977</u> Richard L. Chapple Leo Sandon, Jr. George Weaver	Modern Languages Religion Psychology		
		President's	Teaching Awards		
<u>1977-78</u> James P. Jones, Jr. Clifford K. Madsen H. Peter Stowell	History Music English	<u>1978-79</u> Sydney R. Grant Colleen J. Kirk James C. Moore	Educational Research Music Audiology & Speech Pathology	<u>1979-80</u> John R. Albright Patricia A. Dore Kurt G. Hofer	Physics Law Biological Sciences
<u>1980-81</u> Joyce L. Carbonell Mildred W. Ravenell Patricia Rose	Psychology Law Art	<u>1981-82</u> Robert C. Clark E. Joe Nosari Michael E. Rashotte	Childhood, Reading, & Special Education Finance Psychology	<u>1982-83</u> Janice L. Flake Sandra W. Rackley Calvin E. Zongker	Curriculum & Instruction Communication Home & Family Life
1983-84 Fanchon F. Funk John A. Payne William W. Rogers	Educational Leadership Audiology & Speech Pathology History	1984-85 Edward A. Desloge John J. Fenstermaker Warren B. Nation	Physics English Marketing		

University Teaching Awards

Sociology

Accounting

Psychology

Biological Science

Anthropology

Political Science

Biological Science

Nutr., Food, & Movement Sc.

Accounting

Sociology

History

Nursing

Finance

1985-86

- Hans P. Braendlin William J. Cloonan John A. Degen Nancy de Grummond Emily T. Haymes Ianet E. Kodras Duane A. Meeter Robert A. Reiser Michael M. Richev Timothy C. Verdon Barbara W. White
- Modern Languages Modern Languages Theatre Classics Movement Sc. & Physical Ed. Geography Statistics Educational Research Theatre Art History Social Work

1986-87

Phillip L. Bowers Victor Carrabino Doris H. Clark Eugene J. Crook Thomas Dye Iames H. Gapinski Glorida A. Grizzle Louis Howard Patricia Johnson David Levenson Robert Neuman Fred Standley Jayne M. Standley Sheila O. Taylor

Mathematics Modern Languages Library & Information Studies English Political Science Economics Public Administration Mathematics Human Services & Studies Religion Art History English Music English

1987-88

David L. Balkwill James K. Brewer Amy Brown Donna Crowley Carol Darling John Elam Nan Goggin Leon Golden Richard Greaves Sally Hansen-Gandy Wolfgang Heil Jeanne D. Heitmeyer Donald Horward Maxine Jones Patricia Martin William Oldson Paul Piccard David Quadagno Thomas Schaefer Eric Walker James Wyatt

1990-91

Thomas G. Blomberg Stephen E. Celec Richard L. Hagen James J. Hoffman Sam W. Huckaba Kathleen A. Kemp Dianne F. Montgomery Donna M. Nudd Manuel L. Ponce Terrence W. Tilley Denise A. Tucker Kathryn Weathersby

<u>1993-94</u>

Brenda L. Cappuccio Karen Cunningham Robert E. Devle Roberto G. Fernandez Susan S. Fiorito Kate W. Gelabert Frances C. James Neil T. Jumonville K. Michele Kacmar John E. Kelsay William E. Leparulo Rochelle A. Marrinan Charles C. Ouimet William H. Outlaw, Jr. Barbara C. Palmer David F. Powell Thomas M. Roberts Bawa S. Singh Dale L. Smith Antoine E. Spacagna Grayson H. Wheatley

Biological Science Educational Research Music Communications Home & Family Life **Biological Science** Studio Art Classics & Humanities History Family & Child Sciences Mathematics Clothing, Textiles, & Merch. History History Sociology History Political Science Movement Sc. & Physical Ed. Accounting English Modern Languages

Criminology Finance Psychology Management Mathematics Political Science Social Work Communication Interior Design Religion Nursing History

Modern Languages English Urban & Regional Planning Modern Languages Clothing, Textiles & Merch. Theatre **Biological Science** History Management Religion Modern Languages Anthropology Psychology **Biological Science** Ed. Theory & Practice Law **Biological Science** History Political Science Modern Languages Curriculum & Instruction

Psychology Chemistry Law Kenneth A. Goldsby Chemistry Christopher Hunter Mathematics Theatre Computer Science William F. Marzluff English Criminology

<u>1991-92</u>

1988-89

Howard D. Baker

Franklin B. Brown

Charles W. Ehrhart

William R. Jones

Stephen P. Leach

Jerome H. Stern

James D. White

George E. Judy

Jon S. Bailey Bruce T. Boehrer John L. Bryant Karen M. Burgess Anne M. Bush Thomas D. Clark Larry C. Dennis Phillip E. Downs Stephen C. Foster Lorie A. Fridell S. E. Gontarski Nancy R. Green Hunt Hawkins Jack E. Hokanson David W. Kirby Frank Kowalsky Judith L. Irvin Larry W. Isaac Edward A. Love Betty Jo McCarty Urban B. Ozanne Pamela L. Perrewe Jill B. Quadagno Joseph A. Travis Barton J. Wechsler Paul L. Wilkens

Religion & Black Studies Chem. & Molecular Biophy.

Psychology English Mathematics Mathematics Art Information Mgmt. Sciences Physics Marketing Chemistry Criminology & Crim. Justice English Nutr., Food, & Movement Sc. English Psychology English Music Educational Leadership Sociology Art Childhood Education Marketing Management Sociology **Biological Science** Public Administration Management

1989-90 Michael Armer

Stephen P. Baginski Karen Berkeley Wm. A. Christiansen Paul R. Elliot Bruce T. Grindal Anita S. Hollander James Orcutt Glenn Parker Bruce Rengers Joe M. Richardson Mary Shannahan Theodore P. Williams

<u>1992-93</u>

Gary A. Benesh Wendy Bishop Daniel R. Boroto Bonnie L. Braendlin E. Wayne Hill Bruce Holzman Susan I. Hruska Elizabeth Jakubowski John R. Kerr Emma H. Kittles John P. Lunstrum Dennis D. Moore Philip D. Morgan Jerome S. Osteryoung Norma C. Presmeg Anne E. Rowe Diana Scott Emmanuel I. Shargel Lee P. Stepina Jeffrey Tatum Andre Thomas Walter R. Tschinkel Bruce W. Tuckman Lori J. Walters Charles H. Wolfgang

Finance English Psychology English Family, Child & Consumer Sc. Music Computer Science Curriculum & Instruction Marketing Clothing, Textiles & Merch. Childhood Education English History Finance Curriculum & Instruction English Childhood Education Educational Foundations Management Classics Music **Biological Science** Educational Research Modern Languages Childhood Education

University Teaching Awards (continued)

1994-95

Paolo B. Aluffi - Mathematics William J. Cloonan - Modern Languages Valerie J. Conner - History Lynda J. Davis - Dance John A. Degen - Theatre Steven Gey - Law Virginia P. Green - Ed. Theory & Practice William R. Jones - Black Studies Wallace A. Kennedy - Psychology Stephen Leach - Computer Science Darrell E. Levi - History Jean M. Lickson - Theatre James B. Meyer - Psychology Maxine Montgomery - English Mary Ann Moore - Textiles & Consumer Sci. K. Myers-Pietralunga - Interior Design Donald A. Nast - Finance John D. Neill, III - Accounting William O. Oldson - History John A. Payne - Communications David M. Quadagno - Biological Science Paul W. Strait - History David Van Winkle - Physics Eric C. Walker - English C. Walters-Chapman - Family & Child Sci. Edward Wynot, Jr. - History 1998-99

Winnifred Adolph - Modern Languages Jon Ahlquist - Meteorology Michael Blaber - Chemistry James Brey - Communication Karen Clarke - Music Betty Dessants - History Kevin Eastman - Risk Mgmt. & Insurance Nina Efimov - Modern Languages John Fenstermaker - English Raymond Fleming - Modern Languages Jonathan Grant - History Chanta Haywood - English Gary Heald - Communication Larry Isaac - Sociology Brenda Jarmon - Social Work Frank Johnson - Psychology Joseph McElrath - English Timothy Moerland - Biological Science Hans-Friedrich Mueller - Classics William Outlaw, Jr. - Biological Science Suzanne Parker - Political Science Richard Portman - M.P., TV & Rec. Arts Mark Riley - Physics Douglas Zahn - Statistics

2002-03

Barbara Allison - Family & Child Sciences Albert Barcilon - Meteorology George Bates - Biological Sciences Allen Bathke - Accounting Robert Clark - Elementary Education Patrick Dunnigan - Music Lloyd Epstein - Biological Sciences Laurel Fulkerson - Classics Elizabeth Jakubowski - Middle & Sec. Ed. Maxine Jones - History Danuta Leszczynska - Civil Engineering Jean Lickson - Theatre Timothy Logan - Chemistry Bryan Loney - Psychology Michael Meredith - Biological Sciences Maxine Montgomery - English Joseph Owens - Physics Pushkala Raman - Marketing Cristina Rios - Elementary Education Jayne Standley - Music Oliver Steinbock - Chem. & Biochemistry Frank Vickory - Risk Mgmt/Ins & R.E. Denise Von Glahn - Music Peng Xiong - Physics

1995-96 H. Glenn Boggs, II - Risk Management Judy K. Bowers - Music Robert N. Braswell - Industrial Engineering Pamela S. Carroll - Curriculum & Instruction Carol A. Darling - Family & Child Sciences Walter Dick - Educational Research Dean H. Gatzlaff - Risk Management Joey F. George - Information & Mgmt Sci. Larry Gerber - Music Elizabeth Goldsmith - Textiles & Consumer Sci. Richard L. Hagen - Psychology Jean Graham-Jones - Modern Languages Cathy W. Levenson - Nutrition, Food &

Movement Science Christopher Lonigan - Psychology Joe L. Mott - Mathematics Sheila Ortiz-Taylor - English Valentina Pichugin - Modern Languages Joe M. Richardson - History Alvin Stauber - Risk Management De Witt L. Sumners - Mathematics Robert G. Turner - Finance Frank A. Vickory - Risk Management George E. Weaver - Psychology Thomas M. Welsh - Dance

1999-00

Margaret Baldwin - Law Carol Batker - English Wendy Bishop - English George Blakely - Studio Art Shannon Burkes - Religion William Christiansen - Finance Allan Clarke - Oceanography Billy Close - Criminology Barry Diskin - Risk Mgmt. & Insurance John Drew - Music Donald Hodges - Philosophy John McMichael - Mathematics David Macpherson - Economics Robert Marshall - Risk Mgmt. & Insurance Ann Mullis - Family & Child Sciences Jay Rayburn - Communication Sue Reid - Public Admin. & Policy Samuel Rickless - Philosophy Adam Sarty - Physics Martin Schwartz - Chemistry James Sickinger - Classics Kaisheng Song - Statistics James Wooland - Mathematics

2003-04

Reb Braddock - M.P., TV & Rec. Arts Leigh Edwards - English David Gaitros - Computer Science Nancy Greenbaum - Chemistry Larry Isaac - Sociology Victoria-Maria MacDonald -Ed. Leadership & Policy Studies Richard Morton - Accounting Michael Peters - Chemical Engineering Gary Smith - Finance Mark Winegardner - English

19<u>96-97</u>

Allen W. Bathke, Jr. - Accounting Annette Blackwelder - Mathematics Karen M. Burgess - Mathematics John L. Bryant - Mathematics James E. Croft - Music Nancy de Grummond - Classics Isaac W. Eberstein - Sociology Kathleen M. Erndl - Religion Stanley E. Gontarski - English Jeanne Heitmeyer - Textiles & Consumer Sci. James J. Hoffman - Management Allen W. Imershein - Sociology David Kirby - English Richard N. Mariscal - Biological Science Bruce Menchetti - Special Education Gregory A. Riccardi - Computer Science Shridhar Sathe - Nutr., Food & Movement Sci. S. Douglass Seaton - Music William Snyder - Educational Leadership Barry Solomon - Communication Richard K. Wagner - Psychology Virginia G. Walker - Comm. Disorders David S. Warmath - Neuroscience

2000-01

Ljubisa Adamovich - Economics Paolo Aluffi - Mathematics Thomas L. Anderson - Art Education R. Bruce Bickley, Jr. - English William Cloonan - Modern Languages Pamela K. Coats - Finance Paul D. Cottle - Physics Donna J. Crowley - Comm. Disorders Jean Dangler - Modern Languages John A. Degen - Theatre Jorge Delva - Social Work Martin K. Foys - English Elizabeth Goldsmith - Text. & Consumer Sci. Ronald E. Goldsmith - Marketing Ladislav Kubik - Music Patricia Y. Martin - Sociology Thomas S. McCaleb - Economics James McLaughlin - Textiles & Consumer Sci. David Whalley - Computer Science Patrick Meighan - Music Richard J. Morris - Communication Disorders Jorge Piekarewicz - Physics John R. Reynolds - Sociology Don E. Schlagenhauf - Economics Edward D. Wynot, Jr. - History Mark T. Ziegler - Communication 2004-05

Jon Ahlquist - Meteorology Michael Buchler - Music Pamela Carroll - Middle & Secondary Ed. Peter Dalton - Philosophy Kimberly Harris - Hospitality Frank Johnson - Psychology David Kangas - Religion Martin Kavka - Religion Jeffrey Keesecker - Music Daniel Klooster - Geography Frank Kowalsky - Music Vickie Lake - El. & Early Childhood Ed. Cathy Levenson - Nutr., Food & Exer. Sci. Steven Mills - Family & Child Sciences Dennis Moore - English Linda M. Rogers - Mathematics Michael Rychlik - Middle & Secondary Ed. Zeina Schlenoff - Modern Languages Matthew Shaftel - Music James Simpson - Industrial Engineering Michelle Stebleton - Music Kimberly VanWeelden - Music Paul Marty - Information Robert Reeves - Biological Sciences

19<u>97-98</u>

Doris Abood - Nutr., Food & Movement Sci. Jon S. Bailey - Psychology Michael B. Bakan - Music Marilyn Barger - Civil Engineering Tessa Bartholomeusz - Religion Thomas Blomberg - Criminology Simon C. Capstick - Physics Roy E. Delp - Music Kenneth A. Dodaro - Mathematics Piotr G. Fajer - Biological Science Lorie A. Fridell - Criminology Thomas J. Harrison - Electrical Engineering Janet E. Kodras - Geography Victoria MacDonald - Education Foundations & Policy Studies Ian W. McKeague - Statistics Sally E. McRorie - Art Education Stefan C. Norrbin - Economics Jerome Osteryoung - Finance Daniel J. Pullen - Classics

Robert H. Reeves - Biological Science Jane L. Reimers - Accounting V. Sambamurthy - Information & Mgmt. Sci. W. Jeffrey Tatum - Classics

2001-02

H. Glenn Boggs - Risk Mgmt/Insurance Robert N. Braswell - Industrial Engineering Carolyn Bridger - Music Joyce Carbonell - Women's Studies/Psych. Scottye Cash - Social Work Thomas Cornille - Family & Child Sciences Jodee Dorsey - Nutrition, Food & Exer. Sci. Donna Fletcher - Rec. & Leisure Services Sam Huckaba - Mathematics David F. Johnson - English James P. Jones - History Aaron Feng Lan - Modern Languages Barry Faulk - English Mark Messersmith - Art James Orcutt - Sociology Kislava Prasad - Economics Pamela Ryan - Music James L. Wyatt - Modern Languages

2005-06

Leslie Aspinwall - Middle & Secondary Ed. Jose Blanco - Textiles & Consumer Sci. Michael Brady - Marketing William Christiansen - Finance Lance deHaven-Smith - Public Admin. Lise Diez-Arguelles - Management Kathleen Erndl - Religion Deborah Floyd - Childhood Ed., Reading & Disability Services Kenneth Goldsby - Chemistry Deborah Hasson - Middle & Secondary Ed. Sally Karioth - Nursing Jon Maner - Psychology Alfred Mele - Philosophy Anthony Morgan - Dance Ricardo Navarro - Interior Design John Parks - Music David Quadagno - Biological Sciences Arthur Raney - Communication S. Slaveva-Griffin - Classics Nora Underwood - Biological Sciences Lisa Wakamiya - Modern Languages James Whyte - Nursing Thomas Wright - Music

University Teaching Awards (continued)

2008-09

2006-07

Doris Abood - Nutrition, Food & Exer. Sci. Igor Alabugin - Chemistry & Biochem. Jon Bailey - Psychology Billy Barbour - Panama City Campus Frederick Davis – History James Doran - Finance Henry Fuelberg - Meteorology Michele Garber - Nutr., Food & Exer. Sci. Elizabeth Goldsmith - Textiles/Cons. Sci. Bruce Grindal - Anthropology Evan Jones - Music Edward Klatt - Medicine Lenore McWey - Family & Child Sciences Donna Nudd - Communication Jorge Piekarewicz - Physics Susan Porterfield - Nursing Mark Riley - Physics Pamela Robbins - History Deana Rohlinger - Sociology Lisa Scott - Communication Disorders Jon Stallins - Geography Julie Stierwalt - Communication Disorders Thomas Welsh - Dance Susan Wood - Middle & Secondary Ed. Mark Zeigler - Communication

2010-11

Jon Ahlquist - Earth, Ocean & Atmos. Sci. Margaret Ashmore - Social Work Deborah Bish - Music Elizabeth Chamblee Burch - Law Robin Craig - Law Ming Cui - Family & Child Sciences Kristie Fleckenstein - English Lora Holcombe - Economics David F. Johnson - English Mark Kearley - Chemistry & Biochemistry Steven Kelly - Music Toni Kirkwood-Tucker - Teacher Ed. Murray Krantz - Family & Child Sciences Mark Licht - Psychology Daniel Maier-Katkin - Criminology Rick McCullough - Dance Brian G. Miller - Chemistry & Biochemistry Jill Pable - Interior Design Zeina Schlenoff - Modern Languages Michael Shatruk - Chemistry & Biochem. Helge Swanson - Teacher Education Stephen Tripodi - Social Work James Tull - Earth, Ocean & Atmos. Sci. Shelbie Witte - Teacher Education

2014-15

Shawn Bavern - Law Billy Close - Criminology & Crim. Justice Jonathan Dennis - Biological Science Emily DuVal - Biological Science Leigh Edwards - English Xujun Feng - Modern Languages Kenan Fishburne - Interior Design Henry Fuelberg - Earth, Ocean & Atmos. Sci Munir Humayun - EOAS Jonathan Grant - History Lydia Hanks - Hospitality Administration Robinson Herrera - History Orenda Johnson - Psychology Aline Kalbian - Religion Raphael Kampmann - Civil Engineering Kaitlin Lansford - Comm. Sci. & Disorders Wayne Logan - Law Thomas Miller - Biological Science Irene Padavic - Sociology Jeff Paterson - Accounting Steven Ramsier - Statistics Deana Rohlinger - Sociology Nat Stern - Law Miles Taylor - Sociology Kathryn Tilman - Sociology Kaifeng Yang - Public Admin. & Policy

2007-08 Paolo Aluffi - Mathematics Cheryl Beeler - SM, RM & Physical Ed. Radha Bose - Statistics Joseph Calhoun - Economics Billy Close - Criminology & Criminal Justice Jerome Cronin - Marketing Nanna Cuchens - Nursing Norma "Jeanne" Dexter - Mgmt, Pan. City Andrew Epstein - English Donna Fletcher - SM, RM & Physical Ed. Larry Gerber - Music Steven Gey - Law Frank Gunderson - Music Sandra Halvorson - Commun., Pan. City Monica Hurdal - Mathematics Alexander Jimenez - Music Darrin McMahon - History Jeff Patterson - Accounting Carolyn Piazza - Childhood Ed., Reading & Disability Services Steven Ramsier - Statistics Nat Stern - Law Denise Tucker - Nursing William Woodyard - RM, RE & Bus. Law

2011-12

Alexander Aviña - History Jason Barabas - Political Science R. Blackwell-Flanagan - Ed Leadership Reb Braddock - Motion Picture Arts Joab Corey - Economics Barbara Cottrell - College of Nursing John Dorsey - Chemistry & Biochemistry Patrick Dunnigan - College of Music Gregory Erickson - Biological Science Kevin Fenton - College of Music Timothy Glenn - School of Dance Kristine Harper - History Gerrie Houlihan - School of Dance Neil Jumonville - History David Kirby - English Okenwa Okoli - Industrial Engineering Timothy Parrish - English Pamela Robbins - History Robert Romanchuk - Modern Languages Lisa Scott - Comm. Science & Disorders Holly Sudano - Accounting Lisa Waxman - Interior Design Lisa Weinberg - Sociology Eric Wiedegreen - Interior Design

2015-16

Bruce Billings - Accounting Nicholas Bonesteel - Physics Joseph Calhoun - Economics Anne Coldiron - English George "Bob" Garner - ESIS Ilana Goldman - School of Dance Susan Hellstrom - Arts and Sciences James Justus - Philosophy Laura Keller - Biological Science Christine Koontz - School of Information Nathaniel Line - Hospitality Admin. Mallory Lucier-Greer - Family & Child Sci. Martin Mende - Marketing John Myers - School of Teacher Education M. Nair-Collins - Behavioral Sci. & Social Med. Takemichi Okui - Physics Jennifer Proffitt - School of Communication Marlo Ransdell - Interior Arch. & Design John Reynolds - Sociology Timothy Stover - Classics Brian Stults - Criminology and Crim. Justice John Taylor - Industrial Engineering Geoffrey Thomas - Anthropology Mary Ziegler - College of Law

Natalya Baldyga - Theatre Allen Bathke - Accounting Randy Blass - Management Terence Coonan - Center-Human Rights Angela Davis - Teacher Education Jonathan Grant - History . James Jones - History Kelley Kline - Psychology, PC Campus Amy Koehlinger - Religion Marie Krafft - Chemistry & Biochemistry Victoria Meyer - MP, TV & Recording Arts Tom Miller - Biological Sciences Lynn Panton - Nutrition, Food & Exer. Sci. Mark Pietralunga - Modern Languages John Reynolds - Sociology Cristina Rios - Teacher Ed., PC Campus David Rowell - Theatre Eugene Ryerson - Medicine Shridhar Sathe – Nutr., Food & Exer. Sci. Annette Schwabe - Sociology Patricia Spears - Biological Science Kathryn Tillman - Sociology Molly Wasko - Mgmt. Information Systems Kaifeng Yang - Public Administration

2012-13

Jennifer Atkins - School of Dance Michael Buchler - College of Music Eric Coleman - Political Science Nancy de Grummond - Classics James Dever - Management Roberto Fernandez - Modern Languages Laurel Fulkerson - Classics Adam Gaiser - Religion Michele Garber - Nutr., Food & Exer. Sci. Young-Suk Kim - Teacher Education Eric Klassen - Mathematics Feng Lan - Modern Languages David Landau - College of Law Alfred Mele - Philosophy Dennis Moore - English Richard Morris - Comm. Sci. & Disorders William Parker - Earth, Ocean & Atmos. Sci. Amy Polick - Psychology, PC Campus Nancy Rogers - College of Music Jonathan Sheppard - History Katie Showman - Economics Phyllis Underwood - Teacher Education Jeanne Wanzek - Teacher Education Thomas Welsh - School of Dance James Wooland - Mathematics

2016-17

Whitney Bendeck - International Affairs Anthony Ciarlariello - Motion Picture Arts Ronald Doel - History Gregory Erickson - Biological Science Debra Fadool - Biological Science Alisha Gaines - English Melissa Hanson - Law Lucas Hopkins - Marketing Mark Kearly - Chemistry & Biochemistry David Kirby - English Leonard LaPointe - Comm. Sci. & Disorders David Markell - Law Jason Maurer - Motion Picture Arts Rick McCullough - Dance Lenore McWey - Family & Child Sciences Katherine Mooney - History Stephen Paris - Mathematics Spencer Pierce - Accounting Ebrahim Randeree - Information Linda Schrader - Educational Leadership Mark Spottswood - Law Kunihiko Taira - Mechanical Engineering Melina Vastola - Computer Science Kathleen Yancey - English

2009-10

Michael Bakan - Music Bruce Billings - Accounting G. Curtis Bridgeman - Law Joyce Carbonell - Psychology Amy Chan Hilton - Civil Engineering Katharine Davis - Teacher Education, PC Gregory Dudley - Chemistry & Biochem. Leigh Edwards - English Susan Fiorito - Textiles & Consumer Sci. Kathy Froelich - Teacher Education George Huston - Accounting Carrie Lane - Psychology Timothy Logan - Chemistry & Biochem. Janice McCabe - Sociology David McNaughton - Philosophy Vincent Mikkelsen - History Steve Paris - Mathematics Ebrahim Randeree - Library & Info. Stds. Allen Romano - Classics Chris Schatschneider - Psychology Timothy Stover - Classics Robert Wagoner - Dance Kathleen Yancey - English

<u>2013-14</u>

Joseph Neil Abell - Social Work Allen Blay - Accounting Judy Bowers - College of Music William Christiansen - Finance Angela Davis - Teacher Education William Dewar - Earth, Ocean & Atmos. Sci Andrew Epstein - English Read Gainsford - College of Music Ishkhan Grigorian - Mathematics Monica Hurdal - Mathematics Lynn Jones - Art History Kelley Kline - Psychology (Panama City) Sandra Lewis - Teacher Education Andrei Malaev - Theatre Donna Nudd - Communication Michael Ormsbee - Nutr, Food & Exer Sci. Jorge Piekarewicz - Physics Mark Pietralunga - Modern Languages Arthur Raney - Communication Patricia Spears Terebelski - Biology Julie Stierwalt - Comm. Science & Disorders Jennifer Wells - English

2017-18

Samer Al-Saber - School of Theatre Paolo Annino - College of Law Randy Blass - Management Christy Chatmon - College of Comm. & Info. Russell Clayton - School of Communication Vanessa Dennen - Ed. Psych. & Learning Sys. Bridget DePrince - Chemistry & Biochemistry John Dorsey - Chemistry & Biochemistry Nina Efimov - Modern Languages Mary Frances Hanline - School of Teacher Ed. Kenneth Hanson - Chemistry & Biochemistry Alexander Jiménez - College of Music Dale Jordan - School of Theatre Justin Kennemur - Chemistry & Biochemistry Maxine Montgomery - English Antje Muntendam - Modern Languages Jeremiah Murphy - Physics Justin Sevier - College of Law Holly Sudano - Accounting Phyllis Underwood - School of Teacher Ed. Lisa Waxman - Interior Design Gwen Welliver - School of Dance

Developing Scholar Awards

<u> 1977-78</u>

Robert L. Conn James Gapinski Daniel S. Simberloff Gunther Stamm

Finance Economics **Biological Science** Art

1980-81

Scott C. Flanagan Marc E. Freeman Dale A. Olsen Marie W. Osmond Joseph Torgesen

Government **Biological Science** Music Sociology Psychology

<u>1983-84</u>

Meinrat O. Andreae Russell J. Dalton Larry W. Isaac Gerald P. Schatten Harold E. Van Wart Chemistry

Oceanography Political Science Sociology **Biological Science**

1986-87

Pamela K. Coats Dennis W. Duke Melissa A. Hardy Christopher Lingle Charles M. Tolbert

Finance Physics Sociology **Biological Science** Sociology

Geology

Finance

Physics

Religion

Classics

Physics

Chemistry

Social Work

Mathematics

Political Science

Biological Science

Computer Science

Modern Languages

Psychology

English

Physics

Music

Art

Classics

Biological Science

Chemical Engineering

Management

Urban & Regional Planning

Geography

Biological Science

1989-90

Anthony J. Arnold Pamela P. Peterson Ianet E. Kodras Michael Meredith

1<u>992-93</u>

Paul D. Cottle John E. Kelsay Pamela E. Perrewe Bruce Stiftel W. Jeffrey Tatum

<u>1995-96</u>

Elbio Dagotto Stuart E. Dryer Bruce R. Locke Joseph B. Schlenoff Linda Vinton

1998-99

Paolo Aluffii Richard Lee Hyson David Johnson Jeffrey Mondak Peter Wainwright

2001-02

Susan Blessing Michael Bakan James Sickinger Michael Mascagni Jean Graham-Jones Donald Odita

92-Awards and Honors

1978-79

Jayne M. Alley Burton M. Atkins Virgil L. Goedken James D. Orcutt Friedrich K. Stephan Susan B. Thomas

1981-82

Robert W. Fichter William F. Marzluff Glenn R. Parker H. Peter Stowell Robert A. Reiser

<u>1984-85</u>

Allan J. Clarke Mark J. Martinko Samuel L. Tabor Joseph Travis

<u>1987-88</u>

David Balkwill Lawrence Dennis Marta Harley Sharon Nicholson Isaac Eberstein

Timothy A. Cross Sharon J. Derry Efstratios Manousakis Physics Phillip D. Morgan Amy Wetherby

Bruce T. Boehrer N. Chandrasekaran Angelo M. Collins Neil S. Lundberg Lori J. Walters

Pedro Arce Michael Overton Harrison Prosper Justin Schwartz

Kathleen Erndl Elna Green Thomas Joiner Evan Ringquist Rolf Zwaan

2002-03

Darryl Dickson-Carr David J. Ketchen Will Moore Paul Trombley

Music Government Chemistry Sociology Psychology Child Development

William E. Pelham, Jr. Psychology

Ronald C. Braswell

<u>1990-91</u>

1993-94

1996-97

Timothy Moerland

1999-00

Nicholas Bonesteel

Art Chemistry Government English Ed. Research, Development & Foundations

Finance Oceanography Management Physics **Biological Science**

Biological Science Physics English Meteorology Center for the Study of Population

Chemistry Psychology History **Communication Disorders**

English Mechanical Engineering Curriculum & Instruction Geology Modern Languages

Chemical Engineering Biological Science Human Science Physics Mechanical Engineering

Religion History Psychology Political Science Psychology

Physics English Management Political Science **Biological Science**

1979-80

Karyl J. Louwenaar Music Chemistry Randolph R. Rill Leo Sandon Religion William R. Thompson Government

1982-83

Nancy de Grummond Classics Nancy R. Green Penelope E. Mason Thomas S. McCaleb Gerald W. McDonald Sociology Joseph F. Owens, III Physics

<u>1985-86</u>

Gregory G. Dess W. Ross Ellington Kathleen A. Kemp S. Douglass Seaton Timothy C. Verdon

1988-89

George W. Bates Glen H. Doran Marcy Driscoll David R. Peterson Bernd A. Berg

<u>1991-92</u>

William Dewar Marie E. Kraft David Levinthal Jean Mitchell Charles Ouimet

1994-95

Howard A. Baer Wendy Bishop Jeffrey Chanton Jerzy Cioslowski Sam Huckaba Robert T. Walker

Emmanuel Collins, Jr. Mechanical Engineering Piotr G. Fajer K. Michele Kacmar Adriana Moreo Christopher J. Patrick Psychology

Michael Chapman Cathy Levenson Don Levitan Christopher Lonigan Nathan Stoltzfus

<u>2003-04</u>

Vladimir Dobrosavljevic Zuoxin Wang

Florida State University - Office of Institutional Research - ir.fsu.edu

Nutrition & Food Science Art History Economics

Management Biological Science Political Science Music Art History

<u>1997-98</u>

2000-01

Chemistry Nut, Food & Exer. Sci. **Biological Sciences** Psychology History

Farrukh Alvi

Biological Science Anthropology Educational Research Finance Physics & Supercomputer

Oceanography

Chemistry

Economics

Psychology

Physics

Physics

English

Chemistry

Mathematics

Biological Science

Mechanical Engineering

Management

Physics

Physics

Psychology

Geography

Oceanography

2004-05

Jerold Pope Jorge Piekarewicz John Bertot Amy Sang David Houle

2007-08 Debra Fadool Hong Li Peng Xiong Kun Yang

2010-11

Matthew J. Goff Mohamed Kabbaj Michael P. Kaschak Piyush Kumar Kathryn H. Tillman

<u>2013-14</u>

Joseph Hellweg Brian Miller Michael Shatruk Young-Suk Kim Ming Ye

2016-17

Jonathan Dennis Fengfeng Ke Alan Lemmon Emily Lemmon Takemichi Okui

<u>1991</u>

William Harper James O'Brien Christopher Tam

1994

Kirby W. Kemper Charles B. Nam Ralph V. Turner

1997 Richard Pfeffer Joseph Torgesen Steven Van Sciver

2000

Stanley Gontarski Robert Holton

<u>2003</u>

Nar S. Dalal Doron Nof Walter Tschinkel

2006

Jeffrey Chanton John Kelsay Stephan von Molnar Richard Wagner

Music Physics Information Studies Chemistry & Biochemistry **Biological Science**

Gregory M. Erickson Biological Science **Biological Science** Chemistry & Biochemistry Physics Physics

Religion **Biomedical Sciences** Psychology Computer Science Sociology

> Religion Chemistry & Biochemistry Chemistry & Biochemistry Teacher Education Scientific Computing

Biological Science

Ed. Psych. & Learning Sys. Scientific Computing **Biological Science** Physics

Studio Art Meteorology/Oceanography David E. Loper Mathematics

Physics Sociology History

Meteorology Psychology Mechanical Engineering

English Chemistry

Chemistry & Biochemistry Oceanography Biological Sciences

Oceanography Religion Physics Psychology

Developing Scholar Awards (continued)

2005-06

Thomas Houpt

Anuj Srivastava

Frederick Davis

Robin Goodman

Louis St. Laurent

Alexander Volya

Carlos Bolanos

Mark Horner

Jon Maner

Jill Pable

2011-12

Daniel Vitkus

2008-09

Joel Kostka

Carol Anne Clayson Meteorology **Biological Sciences** Oceanography Statistics English

> History English Geography Psychology Interior Design Oceanography

Physics Psychology Kathleen McCullough Risk Mgmt/Ins, Real Estate & Legal Stds. **Biological Sciences** Chad Van Iddekinge Management Svetla Slaveva-Griffin Classics

Center for Reading Rsrch.

Chemistry & Biochemistry

Chemistry & Biochemistry

School of Information

Mechanical Engineering

Earth, Ocean & Atmos. Sci.

Biological Science

2014-15

Hengli Tang

Jeanne Wanzek Ken Knappenberger Michael Roper Marcia Mardis Yiyuan She

2017-18

Sara Hart Kunihiko Taira M. Elizabeth Stroupe Robert Spencer

Distinguished Research Professor Awards

Statistics

Psychology

1992 Daniel B. Eisenberg

1995

1998

2001

2004

2007

Glenn R. Parker

John L. Bryant

Marc E. Freeman

Sharon Nicholson

Vasken Hagopian

John Myles

Timothy Cross

Karen Berkley

Jayne Standley

Thomas Joiner

Shridhar K. Sathe

Mark Winegardner

Mark A. Riley

Pamela Perrewé

Allan Clarke

Dale Olsen

Joseph F. Owens, III

Mathematics Policy Sciences

> Mathematics **Biological Science** Physics

Modern Languages

Meteorology Physics Sociology

Chemistry Oceanography Music

Psychology Business Music

Psychology Physics English

2006-07

Richard Bertram Darrin McMahon Laura Reina Oliver Steinbock Gary Tyson

2009-10

Stephanie Al Otaiba Julianna Baggott Carol Connor Min Deng Gregory Dudley Ingo Wiedenhoever

2012-13

Meegan Hanson Susan Latturner William Oates Wei Yang

<u>2015-16</u>

Walter Boot Eric Coleman James Justus Scott Stagg Changchun Zeng Mathematics History Physics Chemistry & Biochemistry Computer Science

Teacher Education English Psychology **Biological Science** Chemistry & Biochemistry Physics

English Chemistry & Biochemistry Mechanical Engineering Chemistry & Biochemistry

Psychology Political Science Philosophy Chemistry & Biochemistry Industrial Engineering

1993 Bruce L. Benson

De Witt L. Sumners 1996 Myles Hollander Frances James

Melvin Štern 1999 David Balkwell Barry Hirsch

Alan Marshall 2002

John Fenstermaker Samuel Tabor Kenneth Taylor

2005 James Brooks Namas Chandra Ken Roux

2008

Nancy de Grummond Classics Efstratios Manousakis Physics Nutr., Food & Exercise Sci. Joseph Schlenoff

Economics Pasquale P. Graziadei Biological Science Mathematics

> Statistics **Biological Science** Oceanography

> **Biological Science** Economics Chemistry

English Physics **Biological Sciences**

Physics Mechanical Engineering **Biological Sciences**

Chemistry & Biochemistry

Distinguished Research, Graduate Faculty, Undergraduate Research

Distinguished Research Professor Awards (continued)

<u>2009</u>

Suzanne Johnson Harrison Prosper R. Jay Turner

2012

Bernd Berg Zuoxin Wang Eric Chassignet Gary Taylor

<u>2015</u>

David Gilbert Alan Spector

2018

Pamela Keel Hedi Mattoussi

2004-05

Jonathan Grant Donald Horward James P. Jones Clifford Madsen James O'Brien

2007-08

Henry Fuelberg Don Levitan Maricarmen Martinez Pamela Perrewe Anuj Srivastava

2010-11

Joseph Beckham Nina Efimov Richard Feiock Amy Sang Phillip Steinberg

2013-14

Kevin Beaver Ming Cui Arthur Raney Alysia Roehrig Kathleen Yancey

2016-17

Richard Bertram Eric Chicken Kathy Guthrie Jill Pable Jorge Piekarewicz

Medical Hum./Social Sci. Physics Sociology

Physics Psychology Earth, Ocean & Atmos. Sci. David Whalley English

Chemistry and Biochemistry

Biological Science Psychology

Psychology

History

History

History

Meteorology

Meteorology

Humanities

Geography

Criminology

English

Mathematics

Communication

Statistics

Management

Biological Science

Ed. Leadership/Policy St.

Chemistry & Biochemistry

Family & Child Sciences

Educational Psychology

Modern Languages

Public Administration

Music

2010

William Burnett Bruce Locke Per Arne Rikvold Amy Wetherby 2013

Rufina Alama Brad Schmidt

<u>2016</u> Betsy Jane Becker Jorge Piekarewicz

2005-06

2008-09

2011-12

2014-15

Thomas Joiner

Lisa Waxman

Gerald Ferris

David Whalley

Frank Kowalsky

Richard Liang

Daniel McGee

Reb Braddock

Michael Brady

Richard Hyson

Valerie Scoon

Anne Barrett

John Geringer

Valerie Shute

Michael Shatruk

Anuj Srivastava

Stanley Gontarski

Mark Winegardner

Oceanography Chemical Engineering Physics Clinical Sciences

Chemical Engineering Psychology Computer Science

Education Psychology Physics

2011

Christopher Lonigan Hsu-Pin "Ben" Wang Kathleen B. Yancev Huan-Xiang Zhou

2014

Dean Falk Darrin McMahon Anuj Srivastava

<u>2017</u>

John Corrigan Laura Reina Bruce Thyer

Psychology Industrial Engineering English Physics

Anthropology History Statistics

Religion Physics Social Work

2006-07 Thomas C.S. Keller, III Tiruvalam Krishnamurti Alan R. Lang Irene Padavic Jayne Standley

2009-10

Stephanie Al Otaiba Carol Anne Clayson Yun-Hwa Hsieh Norman Schmidt

2012-13

Vanessa Dennen Debra Fadool Robert Hart Geoffrey Strouse Zuoxin Wang

<u>2015-16</u>

Nicholas Cogan David Gilbert Michael Leeser Lenore McWey Daniel Mears

Meteorology Psychology Sociology Music

Biological Science

Teacher Education Meteorology Nut, Food & Exer. Sci. Psychology

Ed. Psychology & LS **Biological Science** Earth, Ocean, Atmos. Chemistry & Biochem. Psychology

Mathematics **Biological Science** Modern Languages Family & Child Sciences Criminology

Statistics Leadership & Social Change Interior Design Physics

2017-18 Geoffrey Strouse Gretchen Sunderman

Mark Winegardner Jesse Cougle Michael Ormsbee

Nut, Food & Exer. Sci.

Undergraduate Research Mentor Award

2012-13

Igor Alabugin Ashby Plant

2015-16

Stephen McDowell Communication & Info.

Elizabeth Stroupe Chemistry & Biochemistry Psychology

2016-17 Laura Weingarden

2013-14

Art History

<u>2017-18</u> Meredith McQuerry

Retail, Merch, and Prod. Dev.

94-Awards and Honors

Interior Design Management Computer Science Nancy de Grummond Classics William Hillison

Graduate Faculty Mentor Award

Psychology

English

Accounting Music Industrial Engineering Statistics

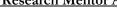
> Motion Picture Arts Marketing English Psychology Motion Picture Arts

Sociology Music Education Chemistry & Biochemistry Ed. Psych. & Learning Sys. Statistics

Chemistry Modern Languages English Psychology

<u>2014-15</u> Charles Upchurch

History



Biological Science

University Advising Awards

Social Work

Criminology

Social Sciences

Political Science

Psychology

Meteorology

Psychology

Medical Sciences

Arts & Sciences

Interior Design

Business Administration

Mechanical Engineering

Industrial Engineering

Undergraduate Studies

Medicine (Psychology)

Hospitality Administration

Computer Science

English

History

<u>1989-90</u>

Bettye Case James Cobbe Gary Fournier Henry Fuelberg Phillip Leamon Lloyd Price George Weaver

1992-93

Linda Forsythe Diane Morris Judy Waters

Meteorology Curriculum & Instruction Psychology

Psychology Criminology

1995-96

1998-99

Carol Bullock

Jane Clendinning

Michelle Bushong Computer Science Sandra Lewis Marina Sarg-Mendez

Special Education Psychology

> Economics Music

Biological Science

College of Education

College of Business

Computer Science

Computer Science

Human Sciences

Arts and Sciences

Undergraduate Studies

Student-Athlete Academic

Student-Athlete Academic

Meteorology

Sociology

Business

2001-02

Bonnie Greenwood Human Sciences Brett Kemker Communication Disorders M. Kim Maddox Social Work Thomas McCaleb Economics .Judy Nunez Theatre

2004-05

T. Berne-Anderson Medicine Carol Bullock Economics Scott Thorp Information

2007-08

D. Craig Filar Henry Fuelberg Susan Glaser Robbin Hand Janice Lindsley Betty Stanton

2010-11

Tanya Hayes Perry Jessica Rollins

<u>2013-14</u>

Cathy Badger Esther Diaguila Kacy King Korey Lowry

2016-17 Shellie Camp Jessica Ridgway Clayton

Mathematics Economics Economics Communication Disorders

Undergraduate Studies

<u>1990-91</u>

Christy Baker Ann Durham Lorie Fridell Geraldine Frost Stephen Leach Deborah Perry Paul Piccard Ruth Williams

<u>1993-94</u>

Jon Ahlquist Jon Bailey Donna Bostwick George Buzyna Dante Laudadio Kathleen Smith Lisa Velez Davis 1996-97

Robert Braswell David Butler Virginia Walker 1999-00 Alice Earp

Susan Garis Deborah Perry 2002-03

Elizabeth Foster Pamela Graham

2005-06

Nancy Benavides Ann DelRossi Kimberly Hicks

Deborah Perry 2008-09

Kimberly Amos-Tata Jeff Badger Robert Lovins

2011-12

Eric Crosier Brandy Haddock Sean Hawkeswood

2014-15 Samantha Spiers

2017-18 Lauren Dimmer

Elizabeth Kistner Retail, Merch. & Prod. Dev. Schanell Hylton Mathis Adrienne Stephenson

Psychology Economics

College of Business The Graduate School

<u>1991-92</u>

Kenneth Goldsby Sally Hansen-Gandy Barbara Jones Emilie Morlock Judith Parsons Phyllis Straus Shirley Wilder

1994-95

Melanie Booker Sue Capitani Linda Mahler

1997-98

Christine Boyd Rickey Spain Communication Disorders Phyllis Straus

> 2000-01 Patricia Stith

2003-04

Doug Mikutel Nikki Raimondi Robert Reeves Shridhar Sathe Chiang Shih Phyllis Straus

2006-07 David Butler Stephanie Cameron Norma Dexter William Hudson

2009-10

Igor Alabugin Shellie Camp Mary LePoer Mark Roof

2012-13 Will Leparulo

Fabian Tata

2015-16 Emily Saras

Chemistry Home Economics Ed. Undergraduate Studies Honors/Scholars Program Arts & Sciences Art Education

Biological Science Study Abroad Programs Undergraduate Studies

Academic Advising Center Computer Science Art

Retention Center

Advising First (UG Studies) Advising First (UG Studies) **Biological Sciences** Nutr., Food & Exercise Sci Mechanical Engineering Art

Interior Design English Panama City Campus Multicultural Stud. Affairs

Chemistry and Biochemistry Chemistry and Biochemistry Modern Languages Business

College of Engineering CARE

Office of National Fellowships

The Florida State University - Office of Institutional Research - ir.fsu.edu

Social Work

Business

History

Law Social Sciences Business History

Nursing **Biological Science** Military Science

Exploratory Studies English

Social Work

Advising First-English

President's Technology Awards

The President's Technology Awards were awarded annually from 1998-99 through 2001-02. Please refer to earlier editions of the Florida State University Fact Book for a complete list of winners.

Robert A. Holton Award for Research Excellence

The Robert A. Holton Award for Research Excellence was awarded to Robert Holton in 2000.

President's Continuing Education Awards

The President's Continuing Education Awards were awarded annually from 1990-91 through 2003-04. Please refer to earlier editions of the Florida State University Fact Book for a complete list of winners.

Distinguished University Scholars

The Distinguished University Scholars President's Continuing Education Awards were awarded annually from 2007-08 through 2014-15. Please refer to earlier editions of the Florida State University Fact Book for a complete list of winners.

Honors Thesis Mentor Award

Geology

English

History

Psychology

Psychology

Communication

Biological Sciences

Biological Science

Nutrition, Food & Exer. Sci.

Criminology & Crim. Justice

& Legal Stds

Marie Osmond Sociology 1997-98 Tessa Bartholomeusz Religion

2000-01

Mark G. Cooper English

<u>2003-04</u> Kenneth Goldsby

1994-95

2006-07 Joseph Hellweg Anthropology Lisa Scott Communication Disorders

2009-10 David Kirby

Irene Padavic

2012-13 Wu-Min Deng Jon Maner

2015-16

Sara Hart

Biological Science Psychology

English

Sociology

Chem. & Biochemistry

Psychology

Anthony Arnold 1998-99 Colleen Kelley 2001-02 Mark Zeigler 2004-05 William Belford Suzanne M. Sinke

1995-96

2007-08 Susanne Cappendijk Cathy Levenson

2010-11 Jesse Cougle Daniel Maier-Katkin 2013-14

Jonathan Dennis Pamela Keel 2016-17

Psychology Karl Anders Ericsson Psychology Lorilee Medders Risk Mgmt/Ins, Real Estate

1996-97 David B. Levenson 19<u>99-00</u>

Doron Nof

2002-03 Edward Nahmias

2005-06

Steven McClung

2008-09 Philip Steinberg Carla Wood Jackson

2011-12 Walter Boot Ingo Wiedenhöver

2014-15 Richard Hyson Brian Chadwick

2017-18 Nick Cogan Megan MacPherson Psychology Physics

Commun. Disorders

Religion

Oceanography

Communication

Philosophy

Geography

Psychology **Biological Science**

Mathematics Comm. Sci. & Disorders

Ralph Stair Prize for Innovation in Education (biennial award)

<u>2013</u> Todd Michae	Bacile Business el Neal English	<u>2015</u> Machelle Madsen Thompson	Social Wo		
		Dr. Martin Luther King	<u>, Jr. Distin</u>	guished Service Award	
1986	William R. Jones	Black Studies	2003	Earle Lee	Boys' Choir
1987	Na'im Akbar	Psychology	2004	Roberta Christie	International Center
1988	David L. Ammerman	History	2005	Angela Richardson	C.A.R.E.
1989	Douglas G. St. Angelo	Political Science	2006	Retha Bowman	Building Services
	Maxine D. Jones	History	2007	Davis Houck	Communication
1990	Melvin T. Stith	Marketing	2008	Jose Rodriguez	Medicine
1991	Joe M. Richardson	History	2009	Tamara Bertrand Jones	Student Affairs
1992	Sandra Rackley	Undergraduate Studies	2010	Maxine Montgomery	English
1993	Freddie Groomes	Human Resources	2011	Vanessa Solomon	Leadership & Civic Ed.
1994	R. Bruce Bickley, Jr.	English	2012	Jimmy Pastrano	Leadership & Civic Ed.
1995	Fred Seamon	Public Administration	2013	Kendall Campbell	College of Medicine
1996	Andre J. Thomas	Music	2014	Penny Ralston	Human Sciences
1997	Sheila Ortiz-Taylor	English	2015	Rhea Lathan	English
1998	Joy M. Bowen	Student Affairs	2016	Bruce Lamont	ESIS
1999	Jawole Willa Jo Zollar	Dance	2017	Darryl Marshall	Financial Aid
2000	Edward Love	Sculptor		Okenwa Okoli	Engineering
2001	Billy R. Close	Criminology	2018	Fabian Tata	C.A.R.E.
2002	Jenice Rankins	Nutr., Food & Exercise Sci.		Joedreka Brown Speights	Medicine

Source: Office of the President; Office of the Provost

The Ross Oglesby Award is presented each year on Homecoming weekend by the Garnet and Gold Key to a faculty or staff member who has given distinguished service to students and to the university.

5	0 0	J
1973	Stephen S. Winters	Dean, Basic Studies and Professor of Geology
1974	Robert O. Lawton	Special Asst. to the President & Professor of English
1975	Thomas G. Wright	Professor, Music
1976	Sara K. Srygley	Professor, Library Science
1977	Bernard F. Sliger	President
1978	Katherine B. Hoffman	Professor, Chemistry
1979	Sherrill W. Ragans	Director, Housing
1980	John J. Carey	Professor, Religion
1981	Daisy P. Flory	Dean of the Faculties
1982	Richard G. Fallon	Dean and Professor, Theatre
1983	Bobby E. Leach	Vice President, Student Affairs
1984	Merrill B. Hintikka	Associate Professor, Philosophy
1985	Sandra W. Rackley	Associate Professor, Communication
1986	James A. Hayes	Dean of Students
1987	Gilbert Lazier	Dean, School of Theatre
1988	William P. Barco	Associate Director, Alumni Affairs
1989	Sally J. Karioth	Associate Professor, Nursing
1990	Ray Solomon	Dean, College of Business
1991	Kurt G. Hofer	Professor, Biological Science
1992	Stephen MacNamara	Director, Collins Center
1993	Nancy A. Turner	Director, Oglesby Union
1994	Maxine Jones	Associate Professor, History
1995	Robert Braswell	Professor, Engineering
1996	Robert Reeves	Associate Professor, Biological Science
1997	Clifford K. Madsen	Professor, Music
1998	Kenneth A. Goldsby	Associate Professor, Chemistry
1999	Joseph Beckham	Chairman, Dept. of Educational Leadership
2000	Mark G. Striffler	Associate Director, Oglesby Union
2001	Betty Lou Joanos	Associate Director, FSU Alumni Association
2002	Max Carraway	University Registrar
2003	Reubin Askew	Alumnus and Former Governor of Florida
2004	Mark Bertolami	Director of Facilities Planning
2005	Alicia Crew	Director of Campus Recreation
2006	William Woodyard	Associate Professor, Business Law & Real Estate
2007	Mark Edenfield	FSU Police Department
2008	Timothy Matherly	Associate Professor, Management
2009	Thomas Kent "TK" Wetherell	President
2010	Lawrence G. "Larry" Abele	Provost
2011	Susan Blessing	Professor, Physics
2012	Linda Mahler	Associate Dean, Undergraduate Studies
2013	Mary Coburn	Vice President for Student Affairs
2014	Laura Osteen	Center for Leadership and Social Change
2015	Joseph B. Schlenoff	Chemistry and Biochemistry
2016	Craig Filar	National Fellowships
2017	Eva Killings	University Dining
	0	, 0

Online Resource: The Garnet and Gold Key's website can be accessed online at: <u>http://sga.fsu.edu/ggkey.shtml</u>

<u>Year</u>	Name	Field of Distinction	Doctoral Title
1912	Rowena Longmire	Education	Master of Arts
1935	Ruth Bryan Owen Rhode	Public Service	Laws
1950	Henri Bonnet	International Affairs	Humane Letters
	Mark Frederick Boyd	Medicine	Science
1952	Wouter Bleeker	Science	Science
1955	William Morrison Robinson, Jr.	History	Humanities
1956	Millard Fillmore Caldwell	Public Service	Laws
	LeRoy Collins	Public Service	Laws
	William George Dodd	Education	Literature
	Spessard Lindsey Holland	Public Service	Laws
	Philip Wylie	Literature	Literature
1957	Doak Sheridan Campbell	Education	Laws
	Ernst von Dohnanyi	Music	Music
	George A. Smathers	Public Service	Laws
1959	J. Velma Keen	Business	Laws
1960	Cyril O. Houle	Education	Laws
1961	Glen T. Seaborg	Science	Science
	Vivian Ahlsweh Williams	Literature	Literature
1962	Leonard J. Brass	Science	Science
	Thomas B. Swann	Business/Public Service	Laws
1963	Pablo Casals	Music	Music
	Luther H. Hodges	Public Service/Business	Laws
	Karl Zerbe	Art	Fine Arts
1964	Cecil Farris Bryant	Public	Laws
	Edwin A. Menninger	Science	Science
	Dorothy Barclay Thompson	Journalism	Humane Letters
1965	Arthur Statan Adams	Science/Public Service/Education	Laws
	J. J. Daniel	Law/Business	Laws
	Robert J. Van de Graaff	Science	Science
1968	Michael E. DeBakey	Medicine	Science
	Lamar Dodd	Art & Education	Fine Arts
	Robert L. Shaw	Music	Music
1969	Lucius D. Battle	Public Service	Humane Letters
	Andres Segovia	Music	Music
1970	Alan S. Boyd	Public Service	Laws
	Audrey Wood Liebling	Literature	Humane Letters
	Gregor Piatigorsky	Music	Music
	Nelson Poynter	Public Service	Humane Letters
	Paul M. Rudolph	Architecture	Fine Arts
1971	Ed V. Komarek	Science	Science
1972	Wilbur J. Cohen	Education	Humanities
	John Mackay Shaw	Poetry	Humanities
1973	Karl Dietrich Bracher	History	Humane Letters
	William D. McElroy	Science	Science
	Allen Morris	Public Service	Humane Letters
	Julia V. Morton	Science	Science
1975	Philip Handler	Science	Humanities
	Helen Hayes MacArthur	Theatre	Humane Letters
	King Hussein I (Hashemite-Jordan)	Public Service	Humane Letters

Year	Name	Field of Distinction	Doctoral Title
1976	Chester H. Ferguson	Education/Public Service	Humane Letters
	Stephen C. O'Connell	Education/Law	Humane Letters
1977	Mae Knight Clark	Education	Humane Letters
	Lee Strasberg	Theatre	Fine Arts
	Herbert Spencer Zim	Science/Education	Science
1978	Lillian Gordy Carter	Public Service	Humane Letters
	Michael Butler Yeats	International Affairs	Laws
	William H. Werkmeister	Philosophy	Humane Letters
1979	Rev. Charles K. Steele, Sr.	Public Service	Humane Letters
	William Styron	Literature	Literature
1980	B. K. Roberts	Public Service/Law	Humane Letters
1981	Burt Reynolds	Theatre	Humane Letters
1982	Roger L. Stevens	Theatre	Humane Letters
1983	Ricardo De La Espriella	Public Service	Laws
	Beth Walton Moor	Public Service	Humane Letters
	William C. Norris	Business/Public Service	Humane Letters
1984	Rafael Caldera	Public Service/Education	Humane Letters
	John P. McGovern	Medicine	Science
1985	Claude Pepper	Public Service	Humane Letters
1986	Don Fuqua	Public Service/Science	Science
	Daisy Parker Flory	Public Service	Humane Letters
	Joseph Papp	Theatre	Humane Letters
1988	Reubin Askew	Public Service	Humane Letters
	Toshiaki Ogasawara	Public Service	Humane Letters
1989	George Langford	Business/Public Service	Humane Letters
	G. William Miller	Finance/Public Service	Humane Letters
1990	D. Burke Kibler	Business/Public Service	Humane Letters
1991	Gunther Schuller	Music	Music
	Gus A. Stavros	Business/Public Service	Humane Letters
	Robert Edward Turner, III	Business/Public Service	Humane Letters
	Marguerite Neel Williams	Public Service	Humane Letters
	Ada Belle Winthrop-King	Modern Languages	Humane Letters
1992	Louise Ireland Humphrey	Public Service	Humane Letters
	Oscar Arias Sanchez	Public Service	Humane Letters
1993	Walter Lanier "Red" Barber	Public Broadcasting	Humane Letters
	D. Allan Bromley	Public Service	Science
1994	Betty Mae Jumper	Public Service	Humane Letters
	Simon Ostrach	Space Science/Engineering	Engineering Science
	Rosa L. Parks	Civil Rights	Humane Letters
1995	C. DuBose Ausley	Public Service	Humane Letters
1996	William R. Mote	Marine Science	Science
	Sir James Lighthill	Mathematics	Science
1997	Russell V. Ewald	Public Service	Humane Letters
	Louis J. Hector	Public Service	Humane Letters
	Ben Weider	Public Service	Humane Letters
	James M. Moran	Business	Humane Letters
	Richard W. Ervin	Public Service	Laws
	Charles B. Reed	Education	Humane Letters
1998	Rod M. Brim, Sr.	Business	Humane Letters
	John Paul Stevens	U. S. Supreme Court	Laws
	Godfrey Smith	Business	Humane Letters

<u>Year</u>	Name	Field of Distinction	Doctoral Title
1999	Mart Pierson Hill	Public Service	Humane Letters
	Carl A. DeSantis	Business	Humane Letters
	Thomas F. Petway, III	Business	Humane Letters
2000	James C. Smith	Public Service	Humane Letters
2001	Ann Reinking	Dance/Theatre/Film	Fine Arts
	Reid B. Hughes	Business/Public Service	Humane Letters
2002	Charlotte Edwards Maguire	Medicine/Public Service	Humane Letters
2003	Herbert F. Morgan	Public Service	Humane Letters
2005	DeVoe L. Moore	Business/Public Service	Humane Letters
	Carlisle Floyd	Music/Opera	Humane Letters
	Jim Shore	Business/Public Service	Laws
2006	Tom Brokaw	Broadcasting & Journalism	Humane Letters
2007	Mary Lou Norwood	Public Service	Humane Letters
	Albert J. Dunlap	Business	Humane Letters
	Mark S. Wrighton	Chemistry	Humane Letters
	Kitty B. Hoffman	Chemistry	Science
	Edward W. Rabin	Business	MBA
2008	Ernest Cook	Medicine	Humane Letters
	Charles A. Smith	Business	MBA
2009	Paul Kagame	Public Service	Laws
2012	Lee Corso	Media and Communication	Humane Letters
	Edward O. Wilson	Evolutionary Biology	Humane Letters
	Judith A. Dunlap	Philanthropy	Humane Letters
	Tommie Wright	Music	Music
2013	Margaret "Maggie" Allesee	Choreography	Humane Letters
2014	Robert "Bobby" Bowden	Athletics/Public Service	Humane Letters
	Louise Jones Gopher	Public Service	Humane Letters
2015	Lucy Ho	Public Service	Humane Letters
2016	Christopher Still	Art	Humane Letters
	Grace Dansby	Philanthropy/Public Service	Humane Letters

Source: Office of the President

The James D. Westcott Distinguished Service Medal

The President of the University, having received the advice and consent of the Faculty Senate Steering Committee, may award to appropriate persons The James D. Westcott Distinguished Service Medal. A recipient of the Westcott Medal will be a person whose distinguished service merits exceptional recognition and whose life and work exemplifies the Vires, Artes, and Mores, which the University seeks to nurture in its students.

Year	Westcott	Medal	Recipient

- 1989 Governor T. LeRoy Collins
 1991 Representative Herbert F. Morgan Dr. Augustus B. Turnbull III
 1995 Senator Robert M. Johnson Dr. Norman E. Thaggard
 2003 Dr. Steve Edwards
- 2007 Louise Jones Gopher
- 2009 David Coburn

Support Services



Photo: Oglesby Union

Oglesby Union

Construction on the Oglesby Union began in 2018. An anticipated opening will occur in Fall 2020.

Institutes and Research Centers are entities proposed by universities, the Legislature, or the Florida Board of Education (FBOE); approved by the Board of Governors (BOG) and/or the Chancellor or a university president (depending on the type of institute/center); and established by the universities for the purpose of coordinating intra- and/or inter-institutional research, service, and training activities that supplement and extend existing departmental instruction, research, and service programs. In some instances, institutes/centers are established by law, in which case they operate in accordance not only with State University System policies, rules, and procedures, but also with state statutes. The institutes and centers, along with their directors, are listed below. This list is accurate as of August 2018.

INSTITUTE OR CENTER

DIRECTOR(S)

INSTITUTE OK CENTEK	DIRECTOR(5)	
Center for Academic and Professional Development	Mr. William H. Lindner	
The Frederick L. Jenks Center for Intensive English Studies	Dr. Patrick Kennell	
Learning Systems Institute	Dr. Jeffrey Milligan	
Institute of Science and Public Affairs		
John Scott Dailey Florida Institute of Government Institute of Science and Public Affairs Florida Resources and Environmental Analysis Center Center for Biomedical and Toxicological Research and Hazardous Waste Management Center for Economic Forecasting and Analysis Florida State Climate Center Florida Conflict Resolution Consortium and FCRC Consensus Center Center for Prevention and Early Intervention Policy Center for the Advancement of Human Rights The Florida Center for Prevention Research Institute for Cooperative Environmental Research <i>(inactive)</i> Center for Information Management and Educational Services Center for Higher Education Research, Teaching and Innovation Center on Better Health and Life for Underserved Populations (Joint Center with the College of Human Sciences) Institute for Academic Leadership	 Dr. Jeff Hendry Dr. Stephen Hodge Dr. Stephen Hodge Dr. Christopher Teaf Dr. Julie Harrington Mr. David Zierden and Mr. Daniel Brouillette Dr. Robert M. Jones Dr. Mimi Graham Dr. Terence Coonan Drs. Thomas Bowermeister and Steven Brooks Dr. Roy Herndon Dr. Rebecca Augustyniak Dr. Thomas K. Wetherell Dr. Penny Ralston Dr. Lawrence G. Abele 	
College of Applied Studies (Panama City Campus, FL) Science, Technology, Engineering and Mathematics (STEM) Institute	Dr. John Smith	
College of Arts and Sciences		
 Institute of Molecular Biophysics Statistical Consulting Center Geophysical Fluid Dynamics Institute Antarctic Marine Geology Research Facility Institute for Cognitive Sciences Institute on Napoleon and the French Revolution Center for Ocean-Atmospheric Prediction Studies Institute for Fishery Resource Ecology (<i>inactive</i>) Institute on World War II and the Human Experience Center for Humanities and Society Winthrop-King Institute for Contemporary French and Francophone Studies Middle East Studies Center Karst Environmental Center Center for Genomics and Personalized Medicine (Joint Center with College of Medicine) 	Dr. Piotr Fajer Dr. Steve Ramsier Dr. Kevin Speer Dr. Vincent Salters Dr. Michael Kaschak Dr. Rafe Blaufarb Dr. Eric Chassignet Dr. Felicia C. Coleman Dr. G. Kurt Piehler Dr. John Kelsay Dr. Martin Munro Dr. Zeina Schlenoff Dr. Bill Hu Dr. Michael Burmester Dr. Daniel Vera	
College of Business		
Real Estate Research Center Center for Risk Management Education and Research Human Resource Management Center Institute for Applied Business Research Jim Moran Institute for Global Entrepreneurship	Dr. Dean Gatzlaff Dr. Lynne McChristian Dr. Darren Brooks Mr. Jeffery Horton Dr. F. Randy Blass	

Florida State University - Office of Institutional Research - ir.fsu.edu

INSTITUTE OR CENTER

DIRECTOR(S)

College of Business (continued)	
Carl DeSantis Center for Executive Management Education	Dr. Frederick Bonney
The Florida Catastrophic Storm Risk Management Center	Dr. Jack Nicholson
College of Communication and Information	
Communication Research Center	Dr. Jay Rayburn
L.L. Schendel Speech and Hearing Clinic	Dr. Lisa Scott
Center for Hispanic Marketing Communication	Dr. Sindy Chapa
FSU Project Management Center	Dr. John DuBard
Institute for Intercultural Communication and Research (Joint Institute	Drs. Stephen McDowell and
with Student Affairs)	Cynthia Green
Communication and Early Childhood Research and Practice Center	Dr. Juliann Woods
Information Use Management and Policy Institute	Dr. Charles McClure
Institute for Digital Information and Scientific Communication	Dr. Gregory Riccardi
	0,
College of Criminology and Criminal Justice Center for Criminology and Public Policy Research	Dr. Thomas Blomberg
Center for Chininology and I ublic I only Research	Di. momas biomberg
College of Education	
Center for the Study of Technology in Counseling and Career Development	Drs. Casey Dozier and Debra Osborn
Hardee Center on Leadership and Values	Dr. Kathy Guthrie
Center for Sport, Health and Equitable Development	Dr. Joshua I. Newman
Center for Education Research in Mathematics, Engineering and Science	Dr. Sherry Southerland
Center for Postsecondary Success	Dr. Shouping Hu
FAMU–FSU College of Engineering	
Center for Intelligent Systems, Control and Robotics	Dr. Emmanuel Collins
High Performance Materials Institute	Dr. Richard Liang
Energy and Sustainability Center	Dr. Juan Ordonez
Florida Center for Advanced Aero-Propulsion	Dr. Lou Cattafesta
Aeropropulsion, Mechatronics and Energy Center	Dr. Chiang Shih
Center for Accessibility and Safety for an Aging Population	Dr. John Sobanjo
Center for Transportation and Public Safety	Dr. Lisa Spainhour
College of Fine Arts	
Maggie Allesee National Center for Choreography	Ms. Carla Peterson
College of Human Sciences	
Center for Couple and Family Therapy	Dr. Kristen Greene
Florida State University Family Institute	Dr. Frank Fincham
Center for Advancing Exercise and Nutrition Research on Aging	Dr. Bahram Arjmandi
Institute of Sports Sciences and Medicine (Joint Institute with the College of Med	
Center on Better Health and Life for Underserved Populations (Joint Center	Dr. Penny Ralston
with Institute of Science and Public Affairs)	
College of Law	
Center for Innovative Collaboration in Medicine and Law (Joint Center with	Dr. Marshall Kapp
the College of Medicine)	
College of Medicine	
Center for Underrepresented Minorities in Academic Medicine	Dr. Leslie Beitsch, Interim
Center of Excellence for Patient Safety	Dr. Leslie Beitsch
Florida Blue Center for Rural Health Research and Policy	Dr. Gail Bellamy
Center on Medicine and Public Health	Dr. George Rust
Center for Behavioral Health Integration	Dr. Heather Flynn
Autism Institute	Dr. Amy Wetherby
Center on Global Health	Dr. Daniel Van Durme
Center for Innovative Collaboration in Medicine and Law	Dr. Marshall Kapp
Senter for finlovative consolution in frequence and Law	(Joint Center with the College of Law)
Institute of Sports Sciences and Medicine (Joint Center with the College of	Dr. Chester Ray
Human Sciences)	

INSTITUTE OR CENTER

DIRECTOR(S)

	<u>BIREOTOR(C)</u>
College of Medicine (continued)	
Center for Genomics and Personalized Medicine (Joint Center with	Dr. Daniel Vera
the College of Arts and Sciences)	
Center for Brain Repair	Dr. Pradeep Bhide
Center for Child Stress and Health	Dr. Elena Reyes
Center for Translational Behavioral Research	Dr. Silvie Naar
College of Music	
Center for Music Research	Dr. John Geringer
Center for Music of the Americas	Dr. Denise Von Glahn
Institute for Infant and Child Medical Music Therapy	Dr. Jayne Standley
College of Nursing	
Tallahassee Memorial HealthCare Center for Research and Evidence Based Practice	Dr. Eileen Cormier
Center for Indigenous Nursing Research for Health Equity	Dr. John Lowe
College of Social Sciences and Public Policy	
Pepper Institute on Aging and Public Policy	Dr. Anne Barrett
Center for Demography and Population Health	Dr. Karin Brewster
DeVoe L. Moore Center for the Study of Critical Issues	
in Economic Policy and Government	Dr. Samuel Staley
Center for the Study of Democratic Performance	Dr. William Berry
Claude Pepper Center	Dr. Larry Polivka
Florida Center for Public Management	Dr. Ben Green
Florida Public Affairs Center/Center for Disaster Risk Policy	Dr. David Merrick
Gus A. Stavros Center for the Advancement of	
Free Enterprise and Economic Education	Drs. James Gwartney and Joseph Calhoun
LeRoy Collins Institute	Dr. Carol Weissert
Center for Civic and Nonprofit Leadership	Dr. Ralph Brower
L. Charles Hilton Center for the Study of Economic Prosperity and	
Individual Opportunity	Dr. Shawn Kantor
College of Social Work	
Institute for Social Work Research	Dr. James Clark
Institute for Family Violence Studies	Dr. Karen Oehme
Trinity Institute for the Addictions (inactive)	Dr. James Clark
Florida Institute for Child Welfare	Dr. Jessica Pryce
Center for the Study and Promotion of Communities, Families and Children	Dr. Ellen Piekalkiewicz
Dedman School of Hospitality International Center for Hospitality Research and Development	Dr. Woo G. Kim
	Di. woo G. Kim
International Programs	
Florida-Costa Rica Linkage Institute (FLORICA)	Ms. Gisela Fisher
Jim Moran School of Entrepreneurship	
Center for Retail, Merchandising and Product Development	Ms. Ann Langston
Themed Experience Institute	Dr. Peter Weishar
-	
Provost, Office of the	Dr. Nil Chaman
Institute for Successful Longevity	Dr. Neil Charness
Research, Office of the Vice President for	
Center for Advanced Power Systems	Dr. Roger McGinnis, Sr.
Future Fuels Institute	Dr. Ryan Rodgers
Florida Climate Institute (Joint Center with the University of Florida)	Dr. Eric Chassignet
Health Equity Research Institute	Dr. Penny Ralston
Student Affairs, Office of the Vice President for	
Florida Center for Interactive Media	Mr. Mike Ferguson
Institute for Intercultural Communication and Research (Joint Center	Drs. Stephen McDowell and
with the College of Communication and Information)	Cynthia Green
Source: Office of the Provost and Executive Vice President for Academic Affairs	

Florida State University - Office of Institutional Research - ir.fsu.edu

University Libraries provide collections, resources and services to enhance the learning, teaching, research, and service activities of the Florida State University. The Libraries' collections include nearly 3.75 million titles and the web site offers access to more than 400 databases and 200,000 electronic journals. Materials not available online or at the libraries may be requested through interlibrary loan or through the statewide UBorrow system, offering FSU faculty and students access to millions of books from 40 other state university and college libraries. The Library Express Delivery Service delivers books and articles to faculty, post-docs, graduate, teaching and research assistants on a daily basis.

University Libraries had approximately 1.5 million* visitors in 2016-17. In the month of October 2016 alone, Strozier and Dirac had over 200,000 visitors. Strozier Library, FSU's largest library, is open 134 hours each week to provide around-the-clock research assistance and other services like free academic tutoring and a robust range of academic support throughout the day and late into the night. Students and faculty have a choice of learning spaces, from the Scholars Commons' quiet Reading Room to the 24-hour coffee shop to the buzz of the Undergraduate Commons. Library faculty offer classes and consultations to teach critical research and thinking skills reaching over 22,000 participants. Seven other campus libraries offer many of the same services and resources that are customized to complement the disciplines they serve. For distant learners and other off-campus library users, online research services are available, and the library staff offers outreach to residence halls and buildings across campus.

The FSU Libraries include 7 libraries on campus: the Robert Manning Strozier Library, Paul A. M. Dirac Science Library, Mildred and Claude Pepper Library, Warren Allen Music Library, College of Law Legal Research Center, College of Medicine Medical Library, and the College of Engineering Library. Library materials and services are also available at the FSU Panama City Campus and the Ringling campus in Sarasota, as well as International Programs study centers in London, Florence, Valencia, and Panama.

*includes Strozier, Dirac, Claude Pepper, Engineering, Law, Medicine, FSUPC, Ringling, Music, Republic of Panama Libraries, and the Heritage Museum for FY 2016-17.

	<u>2012-2013</u>	2013-2014	<u>2014-2015</u>	<u>2015-2016</u>	<u>2016-2017</u>
Library Collections					
Print Volumes in Libraries	2,327,396	2,442,180	2,818,724	2,330,541	1,753,658
E-books	376,227	393,863	1,244,589	1,609,376	1,929,123
Databases	887	1,047	1,064	1,144	434*
Electronic Journals	86,570	95,299	119,385	125,007	224,836
* previous database numbers counted multiple	access points.				
Public Services					
Reference Transactions	136,219	79,187	89,755	59,012	46,662
Classes Taught	1,096	1,050	944	1,030	1,134
Library-Managed Tutoring Sessions	4,118	3,017	7,964	2,592	4,917
Financial Information					
Staff Salaries					
(including Student Assistants)	\$7,882,702	\$7,855,731	\$8,755,996	\$8,934,572	\$8,747,997
Expenditures for Books					
and Related Materials	\$8,909,355	\$9,440,934	\$9,445,719	\$10,410,115	\$10,246,013
Total Library Expenditures	\$17,507,305	\$17,931,468	\$18,919,092	\$20,599,073	\$19,975,277
Library Expenditure per Student	\$423.90	\$432.33	\$452.90	\$496.69	\$477.11
Library Expenditures as a Percentage					
of University Totals (% of E&G)	4.21%	3.46%	3.36%	3.44%	3.49%
Note: Includes figures for all university libraries. Source: Strozier Library					

Online Resource: The University Libraries' website can be accessed at: <u>www.lib.fsu.edu</u>

The Florida State University - Office of Institutional Research - ir.fsu.edu

BUILDINGS OF FLORIDA STATE UNIVERSITY SOME HISTORY, SOME FACTS, SOME DESCRIPTIONS

Many buildings on campus remain today from the pre-Florida State University era; however, none are still standing from the nineteenth century. The current university is built from a core of buildings that remain from the years of the Florida State College for Women. The oldest building on campus, Bryan Hall, was built during the days of the Florida Female College, immediately prior to the FSCW designation.

BRYAN HALL

Bryan Hall, the oldest existing structure on the Florida State University campus, was originally built in 1908 and named in honor of United States Senator William James Bryan. The building served as a residence hall until 1969 when a fire in the Westcott Building forced administrators to seek office space in Bryan Hall. Although some offices later returned to Westcott, others remained until the construction of the University Center made the hall available for restoration as a residence hall. The two-year renovation project was completed in January 1997 and the building was opened again as a residence hall in August 1997.

WESTCOTT BUILDING

The Westcott Building and Westcott Auditorium were constructed in 1909 and occupied in 1911. Westcott was known as the Administration Building until 1936 when it was officially named the James D. Westcott, Jr. Memorial Building by the Board of Control, the governing body of higher education in Florida at the time. James D. Westcott, Jr. was born in Tallahassee in 1893 and served the State of Florida as Attorney General and as a Supreme Court Justice. The Westcott Building burned in 1969, and when it was renovated, the fourth floor, previously an attic, was added as regular office space. In 1971, the Westcott Auditorium was named the Ruby Diamond Auditorium after Miss Ruby Diamond who attended Florida State College for Women and later became a benefactor of the University. In 2008, the auditorium was closed for renovation. It reopened in October of 2010 as the Ruby Diamond Concert Hall.

REYNOLDS HALL

Reynolds Hall was constructed in 1913 and named for Melissa E. Cochrane Reynolds, the first Lady Principal of The Florida State College for Women. Reynolds Hall was one of five historic residence halls to be renovated in a multi-million dollar project. During the renovation, the historical and aesthetic value of the building was preserved, in addition to providing up-to-date comfort and safety for students. Reynolds reopened in 1996 as a residence hall.

WILLIAM JOHNSTON BUILDING

Constructed in 1913, for over 60 years this building was known as the Dining Hall. When first constructed, it housed all the food operations including a bakery, creamery, and cannery. The eastern portion of the building, called the Suwannee Arcade, was the informal dining facility, while the western portion of the building contained two grand formal dining rooms with the President's private dining area above and between. At one time, all the dormitories and the infirmary were connected to the dining hall by a series of arcades, making it possible for students to reach the dining facilities and avoid any inclement weather. The Suwannee Arcade was restored and reopened in Spring 2006 as a student dining facility. The west wing of the Johnston Building was renovated and reopened in fall 2011. The building was named in the early 1980s for William H. Johnston.

BROWARD HALL

Broward Hall was constructed in 1917 and is one of the oldest residence halls on campus. It was named for Napoleon Bonaparte Broward, the 19th governor of Florida from 1905 to 1909, during whose term the Buckman Act reorganized higher education in the state and designated the Tallahassee school as the Florida State College for Women. Broward Hall was reopened in August 1998 as a coeducational hall after being closed for two years of renovation.

FRANCIS EPPES HALL

This building was constructed in 1918 and is one of the last remaining classroom buildings on campus from the pre-FSU era. After serving as the home to Education programs for its early years, it was known simply as the Psychology Building until the university's sesquicentennial celebration in 2001, when it was named in honor of Francis Eppes. Eppes, a seven-term Tallahassee mayor and grandson of U.S. President Thomas Jefferson, led the effort to locate the Seminary West of the Suwannee River, the forerunner of FSU, in Tallahassee. Once the school opened, Eppes served 11 years on the school's board of directors, including eight years as president of the board. In 2008, the Psychology Department moved to its new building on the west side of campus. Eppes Hall was fully renovated in 2012 and became the home to the College of Criminology and Criminal Justice in 2013.

REGIONAL REHABILITATION CENTER

This building was originally constructed in 1919 as the College Infirmary. As the College and Tallahassee grew, its role changed from student hospital to campus clinic, and is remembered as the Clinic Building. In 1966, a new student health center was built and the Clinic was given to various departments for use as office space. In the mid-1970s, the building was renovated, and the back half of the building, with its connecting arcade, was demolished. In June of 2012, the Regional Rehabilitation Center was demolished and was replaced in the fall of 2013 by the Honors, Scholars, and Fellows House.

JENNIE MURPHREE HALL

This building was constructed in 1921 and was a women's dormitory until 2015. The hall was named for Mrs. Jennie Murphree, a native of Tallahassee and the wife of Albert A. Murphree, the first president of Florida Female College. Today, the beauty of the Jacobean Revival architecture remains intact while the interior boasts state-of-the-art systems. The building was renovated in 1993, and became coeducational in 2015.

DODD HALL

Dodd Hall was constructed in 1923. It was the library for FSCW and then FSU until 1956 when a new modern library was constructed. It is named for William George Dodd who joined the faculty of Florida State College for Women in 1910, became the head of the Department of English and went on to serve as the Dean of the College of Arts and Sciences for Florida State University. In 1982 the main library portion of the building was renovated and named the Pepper Library in honor of Claude and Mildred Pepper. The library has since been relocated to the Claude Pepper Center, and replaced by the Werkmeister Reading Room. In 1993, the Dodd Hall Auditorium was added to the building. Inscribed over the entrance to Dodd Hall in gold letters is "The Half of Knowledge, is to Know Where to Find Knowledge."

GILCHRIST HALL

Gilchrist Hall was constructed in 1925 and named after Albert Waller Gilchrist, the 20th governor of Florida, who gave unwavering support to the Florida State College for Women as a state agency. Its gabled terra cotta roof, Gothic stonework and gently curved entrance clearly recall medieval monastic architecture. This collection is reflected in the hall's main lounge, which features an intricately carved fireplace, dark multi-toned tile flooring, and grapevine motif doorway moldings. In August, 1998, Gilchrist reopened as a coeducational hall, after being closed for two years of renovation.

WILLIAMS BUILDING

This building was constructed in 1926. It was known as the History Building until 1963 when it was named in honor of Arthur Williams. Dr. Williams, historian and Bible scholar, was the only vice president that Florida State College for Women ever had. Conradi Auditorium, located in a wing of this building, is named for Augusta Conradi, wife of Dr. Edward Conradi who served as President of Florida State College for Women for 32 years. In 2001, extensive renovation of the Williams Building was completed. While the renovation resolved many of the building's notable design quirks, its historical appearance was maintained.

MONTGOMERY GYM

This building, constructed in 1938 as the physical education facility of Florida State College for Women, contains a heated indoor swimming pool, basketball court, and at the time of its completion, a bowling alley. The facility has been the home of the synchronized swimming team, The Tarpons, since its beginning. The bowling alley no longer exists but the pool, renovated in the mid-1980s, still is in operation. The building was named for Dr. Katherine Williams Montgomery, Miss Katie, as she was known to all, a 1918 graduate of FSCW. In 1920 she became an instructor of Physical Education at the College and in 1923 was named director of Physical Education. Dr. Montgomery died on October 1, 1958-the day she was to have retired officially from her duties at the Florida State University. In early 2004, major renovations to Montgomery Gym were completed.

LONGMIRE BUILDING

This building was constructed in 1938 and was known for many years as the Alumni Building. It was originally constructed as a dormitory/hotel for visitors and returning alumni. The building had a working kitchen in the basement, with a large dining room and small parlor. The large dining room and parlor were used as reception rooms by the Alumni Association. The building was named for Miss Rowena Longmire. Miss Longmire was an English professor and also served as faculty advisor to the Alumni Association of FSCW, and in 1917 was president of the Alumni Association.

LANDIS HALL

Landis Hall was completed in 1939 and was originally designated as a Seniors Hall. The building later became a coed facility. Landis Hall was named for Cary D. Landis, who was an Attorney General during the 1930s. The dormitory was renovated and reopened in fall 2006. Landis Hall sits at the south end of the courtyard known as Landis Green, with Strozier Library situated at the other end. Landis Hall is home to the FSU Honors Community. To celebrate Heritage Day in 2005, the Landis Green Legacy Fountain was unveiled. The fountain commemorates the history of the university with three sculptures representing the era between 1915-1947 and three depicting present day life on campus.

Source: Special reports; University Housing Office; Physical Plant Office Online Resources: The University Housing Office's website can be accessed online at: <u>www.housing.fsu.edu</u> FSU Facilities Design and Construction can be accessed online at: <u>www.facilities.fsu.edu/depts/designConstr/</u> This listing of buildings contains all buildings owned or leased by Florida State University as of April 2018.

				~ 			_	I			
	Building Name	Sq. Ft.			Building Name	Sq. Ft.			Building Name	Sq. Ft. Rm	
0001	• Main Campus Westcott Building	12,149,246 3 155,325	652	0122 0132	Track Press Box - Bleachers Tully Gym	257 91,893	3 179	0486 0488	M.L.Track Restrooms West Dining Facility	1,852 19,055	5 34
0001	Diffenbaugh Building	95,911	341	0132	Strozier Library	229,453	435	0490	Warehouse 3 - Labor & Const.		15
0002	Williams Building	65,519	281	0135	Sandels Building	71,505	259	0491	Warehouse 4 - Parking Services		24
0004	Dodd Hall	54,366	242	0141	Starbucks	1,839	8	0495	Ragans Hall 1 (A)	52,515 29	
0005	Eppes Hall	28,831	151	0146	Kasha Laboratory	50,802	182	0496	Ragans Hall 2 (B)	50,362 24	
0006	Kellogg Building	45,939	226	0193	Oglesby Union - Crenshaw Bldg.	14,742	18	0497	Ragans Hall 3 (C)	51,462 29	
0007	Fine Arts Building	109,393	272	0194	Oglesby Union - Activities	47,300	166	0498	Ragans Hall 4 (D)	52,512 29	
0008	Bellamy Building	158,157	694	0195	Oglesby Union - Moore Aud.	12,536	27	0499	Heritage Tower	4	1
0009	Biomedical Research Facility	57,985	208	0196	Oglesby Union - Davis Building	60,936	112	0819	Basketball Training Facility	55,739 13	31
0010	Turnbull Conference Center	73,127	147	0199	Oglesby Union – Post Office	26,690	71	0945	Stadium Place - Training Center	11,000	37
0011	Shaw Building (Main Campus)	24,645	119	0202	Law -Hobby-Harrison/Cawthon	2,330	12	0950	Human Rights Center		2
0012	Murphree Hall	74,958	284	0203	Law - Caldwell (V. Gr.)	5,185	24	2021	Jim Moran Building (Ballard Bldg)	23,852 8	88
0013	Reynolds Hall	71,647	252	0204	Law - Damon (V. Gr.)	3,678	25	4000	Cage Wash Facility	· ·	33
0014	Bryan Hall	36,795	141	0205	Law - Ausley (V. Gr.)	3,665	21	4001	COM - Thrasher Bldg (Med Sch)	156,631 6	
0015	Broward Hall	37,149	151	0220	Bus Stop - Northside Acad.Way	84	1	4002	COM - Research Building	147,789 44	
0016	Gilchrist Hall	65,762	245	0223	University Center - Bldg. A	252,050	1,022	4003	COM - Auditorium	· ·	10
0017	Johnston Building	180,124	419	0224	University Center - Bldg. B	238,350	405	4004	Psychology Dept. Building	179,191 71	
0019	Shores Building	53,849	173	0225	University Center - Bldg. C	261,576	842	4005	Psychology Dept. Auditorium	· ·	13
0020	Dirac Science Library	110,780	348	0226	University Center - Bldg. D	205,023	568	4006	Parking Garage #3 - Spirit Way	,	48
0023	Rovetta - Building A	67,516	218	0237	Central Util. Plant Storage	290	1	4007	King Life Science Building	183,281 49	
0025	Montgomery	94,628 140,990	237 173	0238	C.U.P. Fuel Pump Building	100	1	4008	Chemical Science Laboratories	175,881 61	
0026 0028	Leach Center Theorem Building	44,811	251	0240 0249	Marching Chiefs Tower & Field Zone 3 Maintenance	250	1 14	4009	Classroom Building (HCB)	109,841 13 48,662 20	
0028	Thagard Building Central Utilities Plant	23,880	45	0249	Sports Clubs Fields Facility	1,666 2,763	9	4011 4012	Dunlap Success Center President's House	,	80
0032	Law - Roberts Hall	72,869	161	0254	Westcott Welcome Center	154	3	4012	Satellite Utilities Plant No.2	7,921	2
0032	Satellite Utilities Plant No.1	5,940	2	0255	Gate Control Booth - Univ. Ctr	51	1	4013	Parking Garage #4 - Call St		33
0035	Hoffman Teaching Lab	72,598	130	0260	Askew Building (Student Life)	60,944	241	4016	President's Event Storage	1,159	3
0036	Rogers Building	60,328	262	0264	Middle East Center (Mod. Lang)	1,682	18	4020	Wildwood Hall South	80,257 32	
0037	Fisher Lecture Hall	9,844	41	0292	Flammable Storage	255	1	4021	Wildwood Hall North	80,105 31	
0038	Dittmer Chemistry Lab	147,223	604	0293	Hazardous Waste Facility	1,327	5	4022	Traditions Hall	243,708 3	71
0039	Biology Unit I	80,661	304	0294	Hecht House	16,970	88	4023	DeGraff Hall East	85,751 33	32
0040	Duxbury Hall	66,543	205	0375	Bus Stop - Academic Way	271	1	4024	DeGraff Hall West	84,102 32	26
0041	Keen Building	78,685	265	0378	Parking Garage #2 - Traditions	236,577	23	4025	Parking Garage #5 - St. Augustine	279,863	34
0042	Collins Research Building	55,312	137	0379	Student Services Building	51,478	191	4027	Alpha Delta Pi Pavilion	4,900	1
0044	Rogers Hall	66,127	177	0385	Stiles/Smith Team Bldg.	18,184	74	4028	Parking Garage #6 - W Pensacola	,	73
0045	Richards Building	26,060	49	0386	W.S./S. Concessions	794	3	4029	Honors, Scholars & Fellows	40,007 13	
0046	Salley Hall	125,176	612	0387	W.S./S. Restrooms	1,012	2	4030	Health & Wellness Center	177,114 6	
0047	Law Library	57,099	100	0388	W.S./S. Ticket/Security Bldg	348	2	4031	Global & Multicultural Center	42,979 15	
0048	Law Rotunda	20,273	58	0389	Women's Softball Batting Cage	14,469	8	4033	Child Development Center	,	73
0049	Dodd Lecture Hall	12,380	29	0390	Women's Soccer Pressbox/Seat	777	6	4034	Bill's Bookstore	,	1
0050 0051	Stone Building Oglesby Union - Turner Bldg.	126,189 80,260	460 185	0391	Women's Softball/Pressbox Women's Softball Home Dugout	777 448	6 2	4040	Law School Advocacy Center	58,618 22 36,969 22	
0051	Rovetta Building B	74,705	225	0392 0393	Women's Softball Visit. Dugout	448	2	4041 4060	Warren Building Dorman Hall	107,128 95	
0052	Housewright Music Building	108,464	286	0393	Stavros Center	5,526	39	4060	Deviney Hall	107,120 93	
0055	Carothers Hall	68,565	298	0431	Mendenhall Maintenance Annex	1,178	9	4062	Azalea Hall	130,733 102	
0057	Pepper Building	43,863	120	0433	Black Student Union	4,260	18	4063	Magnolia Hall	113,238 102	
0070	Parking Garage #1 Woodward		141	0435	Bus Stop - Chieftan Way	271	1	4076	Tanner Equipment Shed	1,474	1
0072	Longmire Building	39,463	169	0436	Theatre (Fine Arts) Annex	15,843	79	4077	Maintenance Gas Pumps	900	1
0074	Landis Hall	106,822	382	0437	E.A.P. Facility	3,382	36	4078	Maintenance Shed 1	780	1
0075	McCollum Hall	86,441	578	0438	Art Teaching Labs	6,617	24	4079	Maintenance Shed 2	832	1
0076	Tanner Hall	26,138	102	0443	Marriage And Family Clinic	2,362	17	4080	Maintenance Shed 3	1,023	1
0077	Mendenhall Building A	84,663	207	0445	Seminole Dining Services	3,383	35	4088	Civic Ctr. Bat House	15	1
0078	Mendenhall Building B	17,523	44	0454	Library Technical Services	14,575	21	4090	Indoor Practice Facility	96,131 2	27
0079	Speicher Tennis Center	20,836	24	0456	Howser Ticket & Concession	3,177	17	4091	Practice Fields Tower	36	1
0085	Cawthon Hall	93,987	319	0457	Howser Batting Tunnel	9,399	1	4104	Psy-Com Utility Bldg.	794	1
0086	Pearl Tyner Welcome Center	4,739	32	0458	Howser Grounds Maintenance	1,492	3	4114	Kemper Lab (OGZEB)	2,576	14
0089	Kuersteiner Music Building	92,158	405	0459	Howser North Gate	265	1	4130	Wellness Parking Booth	26	1
0091	Mcintosh Track & Field Bldg.	21,488	106	0465	Alumni Center Facility	20,940	74	4190	Vending Hut - Union	320	2
0100	Campbell Stadium	667,555	329	0467	FDLE Mail Facility	9,892	12	4191	Vending Hut - Chieftan Way	173	2
0113	Carraway Building	40,417	118	0469	Postal and Receiving	14,532	24	4192	Vending Hut - Salley	734	3
0114	Engineering Lab Building	0	36	0470	The Lab - Building A	5,873	20	4193	Kiosk - Murphree & Call	131	1
0115	Howser Stadium	75,788	145	0471	The Lab - Building B	2,914	7	4223	Garnet-N-Go	1,806	9
0116	Love Building	100,189	389 15	0476	State Storage Warehouse	16,872	21	4225	Bus Stop - University Center	942 1 347	1
0117	Haskin Circus Complex	6,072 1,153	15 8	0478	Master Craftsman Studio	5,393	22	4240	Whitcomb Facility (Band)	1,347	3
0120 0121	Track Storage & Rest Rooms Harpe/Johnson Building	19,722	60	0480 0485	Motor Pool Gas Pumps Cover Bus Stop - Stadium Dr	1,036 962	1 1	4241 4242	Campus Garden Shed Campus Garden Pavilion	65 551	1 1
0121	rape/joinson building	1,7,722	00	10-05	Dus stop - stautuili Di	702	1	7444	Campus Garden Favillon	551	T

Florida State University - Office of Institutional Research - ir.fsu.edu

FSU Buildings - Gross Square Feet and Number of Rooms

Code 4249	Building Name Zone 3 Maintenance Storage	Sq. Ft. 230	Rms 1		Building Name – Southwest Campus	Sq. Ft. 287,786	Rms 622	CodeBuilding NameSq. Ft.Site 10 – PC Branch Campus212,082	R ms 588
4385	Soccer Storage Facility	120	1	0018	Public Broadcast Center	53,013	169	1004 P.C Tractor Storage 240	1
4446	Westside Courts Pavilion	1,574	4	0056	Opera Scene Shop	7,355	6	1005 P.C Barron Bldg. 27,600	110
4490	Labor & Construction Storage	676	1	0058	Golf Course - Driving Range	195	1	1006 P.C Office Bldg. (B North) 9,681	52
4501	Recycling Ctr Bldg. 1	19,555	29	0059	Golf Course - Restroom	149	2	1007 P.C Tech. Bldg (B South) 27,741	65
4502	Recycling Ctr Bldg. 2	4,682	27	0061	Storage Bldg Mag Lab	4,941	2	1008 P.C Bay Building (Bldg. C) 13,340	25
4503	Recycling Ctr Bldg. 3	2,551	8	0062	Middleton Golf Center	29,725	96	1009 P.C Auditorium 4,716	17
4504	Recycling Ctr Bldg. 4	4,150	11	0063	Golf Course - Maintenance	5,539	9	1010 P.C WFSG-TV Trans. Bldg 1,600	4
4546	Tucker (Civic) Center	490,182	709	0064	Farm - Theater Scene Storage	6,150 5,270	6	1012 P.C Bland Conference Ctr. 3,550	10
4985	Osceola Duplex - Dunwoody	1,938	1	0065	Farm - Radiation Storage	5,370	1 10	1014 P.C Admin. Services Ctr. 18,250	57
Site 2	- FSU Ball Marine Laboratory	26,973	150	0066 0068	Farm - Lab Animal Resources	5,545 2,634	18 1	1015 P.C Holley Academic Ctr. 105,364	247
0262	Marine Lab-Grads/Gift Shop	1,338	12	0088	Farm - Animal Pen Nursery - Grounds Greenhouse	2,034 3,145	1	Site 12 – Bellevue 106,594	302
0405	Marine Lab-Guest House	1,670	17	0157	Alumni VL1 - Office	12,114	49	4500 Carnaghi Arts Building 105,560	298
0406	Marine Lab-ADP/Boating	2,396	10	0169	Alumni VI Child Devlop. Ctr.	7,157	26	4500 Carnaghi Arts Building A 421	2
0407	Marine Lab-Classroom/Lab	2,416	9	0170	Alumni Vl Maint. Shed	1,907	2	4500 Carnaghi Arts Building B 421	1
0408	Marine Lab-Main Lab Building	6,032	29	0295	Warehouse - Property Records 1	7,051	12	4500 Carnaghi Arts Building C 192	1
0409	Marine Lab-North Dorm	750	8	0297	Warehouse - Property Records 2	6,910	2	Site 13 – Ridgeway 67,723	284
0410	Marine Lab-South Dorm	750	8	0298	Warehouse - Housing Storage 1	7,030	8	8050 FHP Academy 43,564	117
0411	Marine Lab-Well (Pump) House	78	1	0300	Warehouse - Housing Storage 2	7,079	1	8051 FHP Dorm 24,159	167
0412	Marine Lab-Electrical Vault	216	1	0329	Alumni VI Infant Day Care	1,535	6	Site 17 – FAMU/FSU Engineering 225,008	585
0441 0442	Marine Lab-Greenhouse North	1,248 1,248	1	0330	Alumni Vl Toddler Day Care	2,413	17	0527 FAMU/FSU Engin. Bldg. B 98,520	275
0442	Marine Lab-Greenhouse South Marine Lab-Admin Building	5,681	1 33	0361	Farm – Roofing Material Storage		4	0577 FAMU/FSU Engin. Bldg. A 126,488	310
2200	Marine Lab-Fuel Pump Canopy	276	1	0364	Nursery - Screened Greenhouse	1,701	1	~ ~ ~	2 260
2200	Marine Lab-Fuel Fuel Fuel Canopy Marine Lab-Sat Storage	61	1	0365	Nursery - Plant Storage	2,640	1	Site 18 – Innovation Park 858,727 0022 Mag Lab - General Science 201,654	2,360 603
2202	Marine Lab-Carpenter Shop	413	1	0368	Nursery - Wireshed Storage	169	1	0022Mag Lab - General Science201,6540069DC Magnet Building98,962	90
2203	Marine Lab-Flammable Storage	112	1	0370	Warehouse - Weatherly Facility	4,080 370	3 1	0269 Mag Lab - NMR Building 30,050	77
2204	Marine Lab-Hughes Storage	138	1	0371 0373	Nursery - Carport Golf Course - Practice Lab	1,884	6	0380 NW Regional Data Center 23,952	47
2205	Marine Lab-Thistle Storage	138	1	0373	Nursery - Bldg 1 - Office	400	3	0804 I.P Sliger (Bernard F.) #1 40,521	143
2206	Marine Lab-Security	98	1	0383	Nursery - Bldg 2 - Purple	116	1	0813 I.P Johnson (Robert M.) 41,807	132
2207	Marine Lab-Storage Stats Prog	61	1	0384	Nursery - Bldg 3 - Tools	66	1	0814 I.P Shaw (Frank) Building 42,111	130
2208	Marine Lab-Dock Storage South	61	1	0395	Nursery - Bldg 4 - Fertilizer	100	1	0824 Research Foundation Bldg. A 84,834	293
2209	Marine Lab-Storage Stallings	61	1	0434	Nursery - Office - Trailer	708	5	0825 Research Foundation Bldg. B 87,477	403
2210	Marine Lab-Storage Maintenance	112	1	0492	Warehouse - Business Services	8,055	11	0826 CAPS Dielectrics Lab 1,215	1
2211	Marine Lab-Storage Callinectes	61	1	0493	Warehouse – Surplus	6,356	1	0827 CAPS Medium Voltage Lab 3,721	1
2212	Marine Lab-Storage Grubbs	61 112	1	8001	IM Fields Control Bldg.	6,321	22	0849 CAPS High-Bay Lab 5,215	2
2213 2214	Marine Lab-Storage Seawater	112 900	1	8002	IM Fields Maintenance Bldg.	6,950	15	0854 Materials Research Building 50,238	121
2214	Marine Lab-Herrnkind House Marine Lab- Faculty Storage	485	1 5	8003	IM Fields Softball Control	4,313	21	0855 AME Bldg 61,726	131
2215	Marine Lab- 1 acuity Storage	105	5	8004	IM Fields Rec Sportsplex Bldg	7,012	25	0856AME Utilities Building5,2220860Technology Services Building80,022	8 178
Site 4	- Alligator Point	2,205	12	8008	Morcom Aquatics Center Morcom Aquatics Mech. Bldg	8,372 2,457	38	0, 0 .	170
0101	Alligator Pt Pres. Cottage	2,205	12	8009 8010	Multi-Purpose Education Facil.	47,238	6 15	Site 19 – Gadsden County (Critchfield Hall)	
Site F	Mission Doad Station	14 772	40	8010	WFSU-TV Transmitter Bldg	466	13	0466 Critchfield Hall (Recording) 14,400	60
	- Mission Road Station Mission Road - New Greenhouse	14,773 2,188	49 4	8060	Golf Course - Storage	93	1	Site 21 – Downtown	
	Mission Road - Greenhouse	5,320	3	8061	Golf Course - Fuel Storage	66	1	2000 Challenger Learning Center 39,169	100
0367	Mission Road - Main House	7,265	42		Golf Course - Fertilizer Storage	66	1	Site 30 – Panama City (Panama) Study Center	
		.,		8088	Nursery - Bat House	81	1	0803 City of Knowledge 11,304	37
	- FSU Reservation	29,370	96		-				51
0277	Rez Gate House	80	1		- Sarasota (Ringling Museum)		1,212	Site 40 – Capitol Center	
0278	Rez Caretaker's Residence	1,143	9	0450	Ctr. For The Performing Arts	105,359	348	4042 Winchester Bldg. 21,518	113
0279	Rez Storage - Cabin 6	591	1	9001	Ringling-Art Museum	133,859	141	Site 41 – NW (Commonwealth Blvd) 92,158	319
0280	Rez Administration Building	2,131	16	9002	Ringling-Ca' d'Zan	27,225	146	3401 FSURF Entrepreneurial Building 38,823	103
0281	Rez Waterfront & Operations	3,377 5.071	17 22	9003	Ringling-Circus Museum Ringling-Grounds Bldg.	39,977 5,871	47 12	3402 FSU Research Complex 19,421	110
0282 0283	Rez Conference Ctr Cabin 4 Rez Dock Cover	5,971 1,998	22	9004 9005	Ringling-Caretaker's House	2,852	12	3403 Maryland Building 33,914	106
0283	Rez Recreation Building	4,014	8	9006	Ringling-North Gatehouse	814	3	Site 42 – North Campus	
0285	Rez Staff Residence - Cabin 5	1,200	1	9007	Ringling-Pumphouse	639	1	3801 Facility for Arts Research 26,498	103
0286	Rez Dorm - Cabin 6	1,197	4	9010	Ringling-West Wing	48,290	113		
0287	Rez Dorm - Cabin 7	1,197	5	9011	Ringling-Banyan Cafe	5,298	1	Site 66 – Tallahassee Regional Campus	105
0288	Rez Boat House	1,640	3	9014	Ringling-Pumphouse #2	450	1	6020 Killearn Center Bldg A 20,000	125
0289	Rez Storage - Cabin 7	591	1	9018	Ringling-Utilities Plant	6,341	6	Site 67 – Immokalee	
7016	Rez Renegade Pavilion	200	1	9019	Ringling-Visitor's Pavilion	47,367	137	2600 Collier (Immokalee) Clinic 39,716	165
7017	Rez Large Pole Shed	1,600	1	9020	Ringling-Tibbals Learning Ctr.	60,921	89	All Other Sites 11,041	549
7018	Rez Gold Pavilion	100	1	9021	Ringling-Johnson-Blalock Ct.	70,123	138		
7019	Rez Chickee	50	1	9022	Ringling-Facilities Admin.	2,454	12	· ·	814,587
7020	Rez Garnet Pavilion	50 120	1	9023	Ringling-Pumphouse #3	56 200	1	University Total Rooms	40,886
7021	Rez Covered Shed/Parking	120 1 520	1 0	9024 9025	Ringling-Bolger Playspace 3-LV Ringling Bolger Playspace TP	300 100	2 1	Source: FSU Facilities Department	
7022 7023	Rez High Ropes Pavilion High Ropes Course	1,520 600	0	9025	Ringling-Bolger Playspace TP	100	1	Online: http://www.facilities.fsu.edu	
1023	ingii nopes course	000	v	1				· · · · · · · · · · · · · · · · · · ·	

An assignable classification is determined by functionally usable space. The standards for the categories listed are used by the Florida Board of Governors based on federal room classification standards (the Facilities Inventory and Classification Manual maintained by the National Center for Education Statistics). The table does not include residential halls.

		Class	Open	Research		Office &
<u>College / Department</u>	<u>Classrooms</u>	<u>Labs</u>	<u>Labs</u>	<u>Labs</u>	<u>Study</u>	<u>Conference</u>
College of Arts & Sciences	22,349	60,947	14,239	380,716	15,978	337,109
College of Business	162	1,355	8,427	0	1,739	48,599
College of Communication & Information	2,339	4,263	8,688	2,941	2,203	38,771
College of Criminology & Criminal Justice	1,360	0	1,849	0	0	13,779
College of Education	1,538	154	2,052	0	954	47,967
College of Engineering	16,716	24,951	8,297	34,162	6,608	38,300
College of Fine Arts	8,150	76,200	35,073	18,909	4,129	42,162
The Graduate School	0	0	0	20,816	0	7,975
College of Human Sciences	483	14,640	8,039	3,070	524	16,499
College of Law	917	316	1,471	0	33,197	42,741
College of Medicine	6,808	10,466	12,844	49,587	5,016	96,503
College of Motion Picture Arts	297	9,220	3,625	2,301	797	8,403
College of Music	5,979	39,688	7,825	2,191	14,793	19,498
College of Nursing	2,743	5,352	592	349	3,337	12,074
College of Social Sciences & Public Policy	0	1,712	1,913	0	763	35,601
College of Social Work	0	0	0	2,427	0	16,771
Centralized or General Purpose Classrooms	281,671	52,059	1,420	3,892	3,717	26,954
University Libraries	753	0	3,242	524	213,794	24,763
Athletics	1,900	0	1,045	217	0	64,089
Student Union/Center	0	0	1,460	0	289	16,367
Undergraduate Studies	1,783	0	0	0	0	0
Total	355,948	301,323	122,101	522,102	307,838	954,925
		,	,	,		,
	Special	General	0	Health		Total, all
College / Department	<u>Use</u>	<u>Use</u>	<u>Support</u>	Care		Categories
College of Arts & Sciences	<u>Use</u> 20,909	<u>Use</u> 9,656	3,753	<u>Care</u> 0		<u>Categories</u> 865,656
College of Arts & Sciences College of Business	<u>Use</u> 20,909 0	<u>Use</u> 9,656 6,820	3,753 0	<u>Care</u> 0 0		<u>Categories</u> 865,656 67,102
College of Arts & Sciences College of Business College of Communication & Information	<u>Use</u> 20,909 0 5,958	<u>Use</u> 9,656 6,820 731	3,753 0 22	<u>Care</u> 0 0 0		Categories 865,656 67,102 65,916
College of Arts & Sciences College of Business College of Communication & Information College of Criminology & Criminal Justice	<u>Use</u> 20,909 0 5,958 0	<u>Use</u> 9,656 6,820 731 530	3,753 0 22 0	<u>Care</u> 0 0 0 0		<u>Categories</u> 865,656 67,102 65,916 17,518
College of Arts & Sciences College of Business College of Communication & Information College of Criminology & Criminal Justice College of Education	<u>Use</u> 20,909 0 5,958 0 6,177	<u>Use</u> 9,656 6,820 731 530 871	3,753 0 22 0 0	<u>Care</u> 0 0 0 0 0		Categories 865,656 67,102 65,916 17,518 59,713
College of Arts & Sciences College of Business College of Communication & Information College of Criminology & Criminal Justice College of Education College of Engineering	<u>Use</u> 20,909 0 5,958 0 6,177 2,685	<u>Use</u> 9,656 6,820 731 530 871 306	3,753 0 22 0 0 6,371	<u>Care</u> 0 0 0 0 0 0		<u>Categories</u> 865,656 67,102 65,916 17,518 59,713 138,396
College of Arts & Sciences College of Business College of Communication & Information College of Criminology & Criminal Justice College of Education College of Engineering College of Fine Arts	<u>Use</u> 20,909 0 5,958 0 6,177 2,685 0	<u>Use</u> 9,656 6,820 731 530 871 306 36,729	3,753 0 22 0 0 6,371 20,465	<u>Care</u> 0 0 0 0 0		<u>Categories</u> 865,656 67,102 65,916 17,518 59,713 138,396 242,217
College of Arts & Sciences College of Business College of Communication & Information College of Criminology & Criminal Justice College of Education College of Engineering College of Fine Arts The Graduate School	Use 20,909 0 5,958 0 6,177 2,685 0 0	<u>Use</u> 9,656 6,820 731 530 871 306 36,729 1,035	3,753 0 22 0 0 6,371	<u>Care</u> 0 0 0 0 0 0		<u>Categories</u> 865,656 67,102 65,916 17,518 59,713 138,396 242,217 29,826
College of Arts & Sciences College of Business College of Communication & Information College of Criminology & Criminal Justice College of Education College of Engineering College of Fine Arts The Graduate School College of Human Sciences	Use 20,909 0 5,958 0 6,177 2,685 0 0 895	<u>Use</u> 9,656 6,820 731 530 871 306 36,729 1,035 1,678	3,753 0 22 0 0 6,371 20,465	Care 0 0 0 0 0 0 400 0 0		Categories 865,656 67,102 65,916 17,518 59,713 138,396 242,217 29,826 45,828
College of Arts & Sciences College of Business College of Communication & Information College of Criminology & Criminal Justice College of Education College of Engineering College of Fine Arts The Graduate School College of Human Sciences College of Law	Use 20,909 0 5,958 0 6,177 2,685 0 0 895 0	<u>Use</u> 9,656 6,820 731 530 871 306 36,729 1,035 1,678 6,469	3,753 0 22 0 0 6,371 20,465 0 0 0 0	Care 0 0 0 0 0 0 400 0 0 0 0 0		Categories 865,656 67,102 65,916 17,518 59,713 138,396 242,217 29,826 45,828 85,111
College of Arts & Sciences College of Business College of Communication & Information College of Criminology & Criminal Justice College of Education College of Engineering College of Fine Arts The Graduate School College of Human Sciences College of Law College of Medicine	Use 20,909 0 5,958 0 6,177 2,685 0 0 895 0 11,905	<u>Use</u> 9,656 6,820 731 530 871 306 36,729 1,035 1,678	$3,753 \\ 0 \\ 22 \\ 0 \\ 0 \\ 6,371 \\ 20,465 \\ 0 \\ 0 \\ 0 \\ 162 \\ 0$	Care 0 0 0 0 0 0 400 0 0		Categories 865,656 67,102 65,916 17,518 59,713 138,396 242,217 29,826 45,828 85,111 231,581
College of Arts & Sciences College of Business College of Communication & Information College of Criminology & Criminal Justice College of Education College of Engineering College of Fine Arts The Graduate School College of Human Sciences College of Law College of Medicine College of Motion Picture Arts	Use 20,909 0 5,958 0 6,177 2,685 0 0 895 0 11,905 0	Use 9,656 6,820 731 530 871 306 36,729 1,035 1,678 6,469 7,850 0	$3,753 \\ 0 \\ 22 \\ 0 \\ 0 \\ 6,371 \\ 20,465 \\ 0 \\ 0 \\ 0 \\ 162 \\ 360$	Care 0 0 0 0 0 0 400 0 0 0 0 0		Categories 865,656 67,102 65,916 17,518 59,713 138,396 242,217 29,826 45,828 85,111 231,581 25,003
College of Arts & Sciences College of Business College of Communication & Information College of Criminology & Criminal Justice College of Education College of Engineering College of Fine Arts The Graduate School College of Human Sciences College of Law College of Medicine College of Medicine College of Motion Picture Arts College of Music	Use 20,909 0 5,958 0 6,177 2,685 0 0 895 0 11,905	Use 9,656 6,820 731 530 871 306 36,729 1,035 1,678 6,469 7,850 0 46,232	3,753 0 22 0 0 6,371 20,465 0 0 0 162	Care 0 0 0 0 0 0 400 0 0 0 30,440		Categories 865,656 67,102 65,916 17,518 59,713 138,396 242,217 29,826 45,828 85,111 231,581
College of Arts & Sciences College of Business College of Communication & Information College of Criminology & Criminal Justice College of Education College of Engineering College of Fine Arts The Graduate School College of Human Sciences College of Law College of Medicine College of Medicine College of Motion Picture Arts College of Music College of Nursing	Use 20,909 0 5,958 0 6,177 2,685 0 0 895 0 11,905 0	Use 9,656 6,820 731 530 871 306 36,729 1,035 1,678 6,469 7,850 0	$3,753 \\ 0 \\ 22 \\ 0 \\ 0 \\ 6,371 \\ 20,465 \\ 0 \\ 0 \\ 0 \\ 162 \\ 360$	Care 0 0 0 0 0 0 400 0 0 30,440 0		Categories 865,656 67,102 65,916 17,518 59,713 138,396 242,217 29,826 45,828 85,111 231,581 25,003
College of Arts & Sciences College of Business College of Communication & Information College of Criminology & Criminal Justice College of Education College of Engineering College of Fine Arts The Graduate School College of Human Sciences College of Law College of Medicine College of Medicine College of Motion Picture Arts College of Music College of Nursing College of Social Sciences & Public Policy	$\begin{array}{c} \underline{\textbf{Use}}\\ 20,909\\ 0\\ 5,958\\ 0\\ 6,177\\ 2,685\\ 0\\ 0\\ 895\\ 0\\ 11,905\\ 0\\ 11,905\\ 0\\ 222\\ 0\\ 0\\ 0\\ 0\\ \end{array}$	$\begin{array}{c} \underline{Use} \\ 9,656 \\ 6,820 \\ 731 \\ 530 \\ 871 \\ 306 \\ 36,729 \\ 1,035 \\ 1,678 \\ 6,469 \\ 7,850 \\ 0 \\ 46,232 \\ 1,099 \\ 0 \end{array}$	$3,753 \\ 0 \\ 22 \\ 0 \\ 0 \\ 6,371 \\ 20,465 \\ 0 \\ 0 \\ 0 \\ 162 \\ 360 \\ 4,767 \\ 0 \\ 0 \\ 162 \\ 360 \\ 162 \\ 360 \\ 162 \\ 360 \\ 162 \\ 360 \\ 162 \\ 360 \\ 162 \\ 360 \\ 162 \\ 360 \\ 162 \\ 360 \\ 162 \\ 360 \\ 162 \\ 360 \\ 162 \\ 360 \\ 162 \\ 360 \\ 162 \\ $	Care 0 0 0 0 0 0 400 0 0 0 30,440 0 0		Categories 865,656 67,102 65,916 17,518 59,713 138,396 242,217 29,826 45,828 85,111 231,581 25,003 141,195
College of Arts & Sciences College of Business College of Communication & Information College of Criminology & Criminal Justice College of Education College of Engineering College of Fine Arts The Graduate School College of Human Sciences College of Law College of Medicine College of Medicine College of Motion Picture Arts College of Music College of Nursing	$\begin{array}{c} \underline{\textbf{Use}}\\ 20,909\\ 0\\ 5,958\\ 0\\ 6,177\\ 2,685\\ 0\\ 0\\ 895\\ 0\\ 11,905\\ 0\\ 222\\ 0\\ \end{array}$	$\begin{array}{c} \underline{Use} \\ 9,656 \\ 6,820 \\ 731 \\ 530 \\ 871 \\ 306 \\ 36,729 \\ 1,035 \\ 1,678 \\ 6,469 \\ 7,850 \\ 0 \\ 46,232 \\ 1,099 \\ 0 \\ 147 \end{array}$	$\begin{array}{c} 3,753 \\ 0 \\ 22 \\ 0 \\ 0 \\ 6,371 \\ 20,465 \\ 0 \\ 0 \\ 0 \\ 162 \\ 360 \\ 4,767 \\ 0 \\ \end{array}$	Care 0 0 0 0 0 0 400 0 0 0 30,440 0 0 0 0		Categories 865,656 67,102 65,916 17,518 59,713 138,396 242,217 29,826 45,828 85,111 231,581 25,003 141,195 25,546
College of Arts & Sciences College of Business College of Communication & Information College of Criminology & Criminal Justice College of Education College of Engineering College of Fine Arts The Graduate School College of Human Sciences College of Human Sciences College of Medicine College of Medicine College of Medicine College of Motion Picture Arts College of Music College of Nursing College of Social Sciences & Public Policy College of Social Work Centralized or General Purpose Classrooms	$\begin{array}{c} \underline{\textbf{Use}}\\ 20,909\\ 0\\ 5,958\\ 0\\ 6,177\\ 2,685\\ 0\\ 0\\ 895\\ 0\\ 11,905\\ 0\\ 11,905\\ 0\\ 222\\ 0\\ 0\\ 0\\ 0\\ \end{array}$	$\begin{array}{c} \underline{Use} \\ 9,656 \\ 6,820 \\ 731 \\ 530 \\ 871 \\ 306 \\ 36,729 \\ 1,035 \\ 1,678 \\ 6,469 \\ 7,850 \\ 0 \\ 46,232 \\ 1,099 \\ 0 \\ 147 \\ 55,023 \end{array}$	$\begin{array}{c} 3,753 \\ 0 \\ 22 \\ 0 \\ 0 \\ 6,371 \\ 20,465 \\ 0 \\ 0 \\ 162 \\ 360 \\ 4,767 \\ 0 \\ 0 \\ 0 \\ 0 \\ 0 \\ 0 \\ 0 \\ 0 \\ 0 \\ $	Care 0 0 0 0 0 0 0 400 0 0 0 30,440 0 0 0 0 0		Categories 865,656 67,102 65,916 17,518 59,713 138,396 242,217 29,826 45,828 85,111 231,581 25,003 141,195 25,546 39,989 20,428 504,188
College of Arts & Sciences College of Business College of Communication & Information College of Criminology & Criminal Justice College of Education College of Engineering College of Fine Arts The Graduate School College of Human Sciences College of Human Sciences College of Medicine College of Medicine College of Medicine College of Motion Picture Arts College of Music College of Nursing College of Social Sciences & Public Policy College of Social Work Centralized or General Purpose Classrooms University Libraries	$\begin{array}{c} \underline{Use}\\ 20,909\\ 0\\ 5,958\\ 0\\ 6,177\\ 2,685\\ 0\\ 0\\ 895\\ 0\\ 11,905\\ 0\\ 222\\ 0\\ 0\\ 1,083\\ 79,452\\ 201 \end{array}$	$\begin{array}{c} \underline{Use} \\ 9,656 \\ 6,820 \\ 731 \\ 530 \\ 871 \\ 306 \\ 36,729 \\ 1,035 \\ 1,678 \\ 6,469 \\ 7,850 \\ 0 \\ 46,232 \\ 1,099 \\ 0 \\ 147 \\ 55,023 \\ 1,944 \end{array}$	$\begin{array}{c} 3,753 \\ 0 \\ 22 \\ 0 \\ 0 \\ 6,371 \\ 20,465 \\ 0 \\ 0 \\ 162 \\ 360 \\ 4,767 \\ 0 \\ 0 \\ 0 \\ 0 \\ 0 \\ 0 \\ 0 \\ 0 \\ 0 \\ $	Care 0 0 0 0 0 0 0 400 0 0 0 30,440 0 0 0 0 0 0 0 0 0 0 0 0 0 0 0 0 0		Categories 865,656 67,102 65,916 17,518 59,713 138,396 242,217 29,826 45,828 85,111 231,581 25,003 141,195 25,546 39,989 20,428
College of Arts & Sciences College of Business College of Communication & Information College of Criminology & Criminal Justice College of Education College of Engineering College of Fine Arts The Graduate School College of Human Sciences College of Human Sciences College of Medicine College of Medicine College of Medicine College of Motion Picture Arts College of Music College of Nursing College of Social Sciences & Public Policy College of Social Work Centralized or General Purpose Classrooms	$\begin{array}{c} \underline{Use}\\ 20,909\\ 0\\ 5,958\\ 0\\ 6,177\\ 2,685\\ 0\\ 0\\ 895\\ 0\\ 11,905\\ 0\\ 222\\ 0\\ 0\\ 1,083\\ 79,452 \end{array}$	$\begin{array}{c} \underline{Use} \\ 9,656 \\ 6,820 \\ 731 \\ 530 \\ 871 \\ 306 \\ 36,729 \\ 1,035 \\ 1,678 \\ 6,469 \\ 7,850 \\ 0 \\ 46,232 \\ 1,099 \\ 0 \\ 147 \\ 55,023 \end{array}$	$\begin{array}{c} 3,753 \\ 0 \\ 22 \\ 0 \\ 0 \\ 6,371 \\ 20,465 \\ 0 \\ 0 \\ 162 \\ 360 \\ 4,767 \\ 0 \\ 0 \\ 0 \\ 0 \\ 0 \\ 0 \\ 0 \\ 0 \\ 0 \\ $	Care 0 0 0 0 0 0 400 0 0 30,440 0 0 0 0 0 0 0 0 0 0 0 0 0 0 0 0 0		Categories 865,656 67,102 65,916 17,518 59,713 138,396 242,217 29,826 45,828 85,111 231,581 25,003 141,195 25,546 39,989 20,428 504,188
College of Arts & Sciences College of Business College of Communication & Information College of Criminology & Criminal Justice College of Education College of Engineering College of Fine Arts The Graduate School College of Human Sciences College of Human Sciences College of Medicine College of Medicine College of Medicine College of Motion Picture Arts College of Music College of Nursing College of Social Sciences & Public Policy College of Social Work Centralized or General Purpose Classrooms University Libraries	$\begin{array}{c} \underline{Use}\\ 20,909\\ 0\\ 5,958\\ 0\\ 6,177\\ 2,685\\ 0\\ 0\\ 895\\ 0\\ 11,905\\ 0\\ 222\\ 0\\ 0\\ 1,083\\ 79,452\\ 201 \end{array}$	$\begin{array}{c} \underline{Use} \\ 9,656 \\ 6,820 \\ 731 \\ 530 \\ 871 \\ 306 \\ 36,729 \\ 1,035 \\ 1,678 \\ 6,469 \\ 7,850 \\ 0 \\ 46,232 \\ 1,099 \\ 0 \\ 147 \\ 55,023 \\ 1,944 \end{array}$	$\begin{array}{c} 3,753\\ 0\\ 22\\ 0\\ 0\\ 0\\ 6,371\\ 20,465\\ 0\\ 0\\ 0\\ 162\\ 360\\ 4,767\\ 0\\ 0\\ 0\\ 0\\ 0\\ 0\\ 562\end{array}$	Care 0 0 0 0 0 0 400 0 0 0 30,440 0 0 0 0 0 0 0 0 0 0 0 0 0 0 0 0 0		Categories 865,656 67,102 65,916 17,518 59,713 138,396 242,217 29,826 45,828 85,111 231,581 25,003 141,195 25,546 39,989 20,428 504,188 245,783
College of Arts & Sciences College of Business College of Communication & Information College of Criminology & Criminal Justice College of Education College of Engineering College of Fine Arts The Graduate School College of Human Sciences College of Human Sciences College of Law College of Medicine College of Medicine College of Motion Picture Arts College of Music College of Music College of Nursing College of Social Sciences & Public Policy College of Social Work Centralized or General Purpose Classrooms University Libraries Athletics	$\begin{array}{c} \underline{Use}\\ 20,909\\ 0\\ 5,958\\ 0\\ 6,177\\ 2,685\\ 0\\ 0\\ 895\\ 0\\ 11,905\\ 0\\ 11,905\\ 0\\ 222\\ 0\\ 0\\ 1,083\\ 79,452\\ 201\\ 248,981 \end{array}$	$\begin{array}{c} \textbf{Use} \\ 9,656 \\ 6,820 \\ 731 \\ 530 \\ 871 \\ 306 \\ 36,729 \\ 1,035 \\ 1,678 \\ 6,469 \\ 7,850 \\ 0 \\ 46,232 \\ 1,099 \\ 0 \\ 46,232 \\ 1,099 \\ 0 \\ 147 \\ 55,023 \\ 1,944 \\ 32,533 \end{array}$	$\begin{array}{c} 3,753\\ 0\\ 22\\ 0\\ 0\\ 0\\ 6,371\\ 20,465\\ 0\\ 0\\ 0\\ 162\\ 360\\ 4,767\\ 0\\ 0\\ 0\\ 0\\ 562\\ 4,175\end{array}$	Care 0 0 0 0 0 0 0 0 0 0 0 0 0 0 0 0 0 0 0		Categories 865,656 67,102 65,916 17,518 59,713 138,396 242,217 29,826 45,828 85,111 231,581 25,003 141,195 25,546 39,989 20,428 504,188 245,783 362,140
College of Arts & Sciences College of Business College of Communication & Information College of Criminology & Criminal Justice College of Education College of Engineering College of Fine Arts The Graduate School College of Human Sciences College of Human Sciences College of Medicine College of Medicine College of Medicine College of Motion Picture Arts College of Music College of Nursing College of Social Sciences & Public Policy College of Social Work Centralized or General Purpose Classrooms University Libraries Athletics Student Union/Center	$\begin{array}{c} \underline{Use}\\ 20,909\\ 0\\ 5,958\\ 0\\ 6,177\\ 2,685\\ 0\\ 0\\ 895\\ 0\\ 11,905\\ 0\\ 11,905\\ 0\\ 222\\ 0\\ 0\\ 1,083\\ 79,452\\ 201\\ 248,981\\ 426\end{array}$	$\begin{array}{c} \underline{Use} \\ 9,656 \\ 6,820 \\ 731 \\ 530 \\ 871 \\ 306 \\ 36,729 \\ 1,035 \\ 1,678 \\ 6,469 \\ 7,850 \\ 0 \\ 46,232 \\ 1,099 \\ 0 \\ 147 \\ 55,023 \\ 1,944 \\ 32,533 \\ 106,484 \end{array}$	$\begin{array}{c} 3,753\\ 0\\ 22\\ 0\\ 0\\ 0\\ 6,371\\ 20,465\\ 0\\ 0\\ 0\\ 162\\ 360\\ 4,767\\ 0\\ 0\\ 0\\ 0\\ 562\\ 4,175\end{array}$	Care 0 0 0 0 0 0 0 0 0 0 0 0 0		$\begin{array}{r} \textbf{Categories} \\ 865,656 \\ 67,102 \\ 65,916 \\ 17,518 \\ 59,713 \\ 138,396 \\ 242,217 \\ 29,826 \\ 45,828 \\ 85,111 \\ 231,581 \\ 25,003 \\ 141,195 \\ 25,546 \\ 39,989 \\ 20,428 \\ 504,188 \\ 245,783 \\ 362,140 \\ 127,825 \end{array}$

Source: FSU Facilities Department

Florida State University Sites

Site			Gross			Total
Code	<u>County</u>	Name of Site	<u>Square Ft</u> .	<u>Buildings</u>	Rooms	Acres
1	Leon	Main Campus	12,149,246	217	33,055	485.0
2	Franklin	FSU Ball Marine Laboratory	26,973	28	150	78.0
3	Leon	Cascade Lake	0	0	0	79.4
4	Franklin	Alligator Point	2,205	1	12	23.5
5	Leon	Mission Road Station	14,773	3	49	13.7
6	Leon	Plant Street	0	0	0	1.0
7	Leon	FSU Reservation	29,370	21	96	61.5
8	Leon	Southwest Campus	287,786	46	622	599.2
9	Sarasota	Sarasota (Ringling Museum)	558,296	19	1,212	56.9
10	Bay	Panama City Branch Campus	212,082	10	588	25.6
12	Leon	Belle Vue	106,594	3	302	15.3
13	Leon	Ridgeway	67,723	2	284	2.8
17	Leon	FAMU/FSU College of Engineering	225,008	2	585	22.2
18	Leon	Innovation Park	858,727	16	2,360	49.3
19	Gadsden	Gadsden County (Critchfield Hall)	14,400	1	60	2.0
20	Leon	Southwood (FSU Research School)	0	0	0	50.4
21	Leon	Kleman Plaza (Downtown)	39,169	2	100	0.6
23	Leon	Heritage Grove	0	0	0	37.6
27	Leon	WFSU TV Tower	2,041	2	4	0.3
30	Non-Fla	Panama Canal Center	11,304	0	37	0.0
31	Non-Fla	Florence Center	1,000	0	1	0.0
32	Non-Fla	London Center	1,000	0	466	0.0
33	Non-Fla	Valencia Center	1,000	0	1	0.0
34	Non-Fla	CERN International Laboratory	0	0	1	0.0
40	Leon	Capitol Center	21,518	6	113	0.0
41	Leon	Commonwealth Blvd. (NW Campus)	92,158	3	319	13.8
42	Leon	North Campus	26,498	1	103	5.0
61	Volusia	Medicine – Daytona Beach	0	0	0	0.0
62	St. Lucie	Medicine – Fort Pierce	0	0	0	0.0
63	Orange	Medicine – Orlando Regional	0	0	0	0.0
64	Escambia	Medicine – Pensacola Regional	0	0	1	0.0
65	Sarasota	Medicine – Sarasota Regional	0	0	18	0.0
66	Leon	Medicine – Tallahassee	20,000	0	125	0.0
67	Collier	Immokalee	39,716	1	165	9.4
68	Jackson	Medicine – Marianna Rural	0	0	0	0.0
69	Non-Fla	Medicine – Thomasville, Georgia	0	0	0	0.0
73	Non-Fla	Roaming Classes (International)	4,000	0	4	0.0
74	Leon	Tallahassee Memorial	2,000	0	53	0.0
		Total	14,814,587	384	40,886	1,632.5

Florida State University Sites by County

		Gross			
County	Site Codes	Square Ft.	Buildings	<u>Rooms</u>	<u>Acres</u>
Bay	10	212,082	10	588	25.6
Collier	67	39,716	1	165	9.4
Franklin County	2,4	29,178	29	162	101.5
Gadsden County	19	14,400	1	60	2.0
Leon County	1, 3, 5, 6, 7, 8, 12, 13, 17, 18, 20,				
	21, 23, 27, 40, 41, 42, 66, 74	13,942,611	324	38,170	1,437.1
Sarasota County	9,65	558,296	19	1,230	56.9
Non-Florida and					
Various	30, 31, 32, 33, 34, 61, 62, 63, 64, 68, 69, 73	18,304	0	511	0.0
Total All Locations		14,814,587	384	40,886	1,632.5

Source: University Space Management Systems as of March 2018

Online Resource: The Florida State University Facilities' website can be accessed online at: <u>www.facilities.fsu.edu</u>

The Center for Academic & Professional Development was established to extend the resources of the Florida State University. Housed in the Augustus B. Turnbull III Florida State Conference Center, the experienced CAPD staff support a variety of learning opportunities as they provide services to colleges, departments, and students on campus and online.

Professional Development and Test Preparation Courses

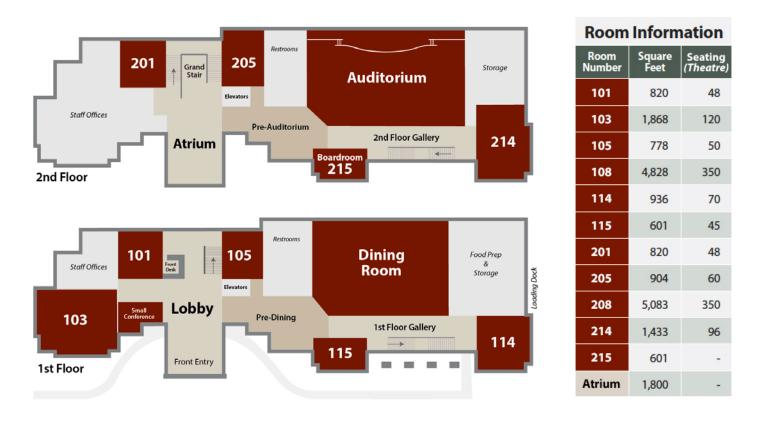
CAPD offers continuing education workshops and online courses that assist many professionals in maintaining their licenses or to stay competitive. These include courses in web design and development and a Certificate in Financial Planning, to provide the skills needed to be successful in today's work environment. The Center offers test prep courses for the GMAT, GRE and LSAT designed by a team of former standardized exam question writers and preparation experts to focus students on acceptance to graduate school.

Academic Programs

CAPD provides academic credit courses, including part-time degree and certificate programs, for the nontraditional student and continues to identify and develop new course offerings to support lifelong learners. Courses are offered on and off campus and online. Specialized courses and teacher institutes are held each summer, including the FSU Holocaust Institute for Educators, the Orff-Schulwerk Music Teacher Education Course, and the Art Therapy Program. CAPD also coordinates returning student scholarship for students 23 years of age or older and administers summer camps for college departments.

Conferencing

The Augustus B. Turnbull III Florida State Conference Center, located at 555 West Pensacola Street, adjacent to FSU's five-story St. Augustine parking garage, hosts small meetings to large international conferences. Center event coordinators assist clients with planning on-site events and registration for attendees. The three-story Jacobean style Center is approximately 47,000 square feet and has 11 meeting spaces, including a 350-seat auditorium, a 280-seat dining room (with catering kitchen), an elegant atrium, 7 breakout rooms, an executive boardroom, a business meeting room, a training room, a full service video studio, and administrative offices. The Conference Center provides the latest in technology infrastructure to support on-site and off-site event presentations. In addition, recording of events through live webcasts are converted to online learning materials for training purposes. To learn more, visit at: http://learningforlife.fsu.edu.



The Florida State University Division of Student Affairs empowers and supports all students to achieve their full potential. The Division of Student Affairs includes the following departments:

Campus Recreation

"Find What Moves You" in Campus Recreation. The department supports members of the FSU community in their pursuit of lifelong wellness by proving a diverse array of high-quality recreational programs, services, and facilities. Two fitness facilities, the Bobby E. Leach Center and the Fitness and Movement Clinic, offer a variety of fitness and wellness services to students, faculty, and staff. Cardiovascular and strength training equipment along with free weights is available to all patrons. Over eighty group fitness classes are available each week. Nationally certified trainers offer personal training. The Leach Center also contains a sixteen-lane, twenty-five-yard lap pool, spa and sauna, indoor jogging track, basketball and racquetball courts. Aquatics staff provides health and safety instruction (CPR/AED, First Aid, and Lifeguard training), adult and youth swim lessons, and other certification programs. Access to all Campus Recreation facilities is free for students. Faculty, staff, alumni, and affiliates may purchase daily access passes or recurring memberships. The FSU Reservation (the "Rez") is a 73-acre lakefront facility located five minutes from campus, where patrons can enjoy kayaking, canoeing, sailing, or stand-up paddle boarding on Lake Bradford. Sunning, swimming, sand volleyball, disc golf, a climbing wall, and picnic pavilions are also available. Additionally, a high and low challenge (ropes) course is available for teambuilding and leadership development events facilitated by the FSU Challenge Program. The Outdoor Pursuits program at the Rez provides students the opportunity to enjoy outdoor adventure trips around the region including backpacking, kayaking, climbing, mountain biking, and paddling. Over forty Intramural Sport (IM) leagues are offered, from flag football to soccer and basketball to kickball. Leagues are available for men's, women's and co-ed teams with various divisions to accommodate a wide range of skill and talent levels. Nearly 2,000 students participate in one of over forty Sport Clubs. The clubs provide various instructional, recreational, and competitive opportunities for the more dedicated athlete. Students can also enjoy pick-up games virtually any time at FSU's award-winning Rec SportsPlex outdoor sports facility, the Main Campus Fields, and Westside Courts.

Career Center

Nationally recognized for its comprehensive career services, the Florida State University Career Center provides students and alumni with the resources to prepare them for career success. With individualized career advising, a library offering over 3,000 information resources, employability skills workshops, and mock interviews, The Career Center helps students plan their careers. Career advisors, career liaisons, and staff assist students and alumni with choosing a major, researching occupations and employers, identifying internship opportunities, exploring post-graduate study, and developing job search strategies. No appointment is necessary to speak with a career advisor or career liaison. For students who would like to map out their career plans, The Career Center offers a one to three credit hour course, SDS 3340, Introduction to Career Development. This course gives students resources to help them make a successful transition to their next destination. The Career Center also provides a zero-credit (0 hour) course, SDS 3208 Experiential Learning that allows students to document experiences of internships, research, leadership, etc. on their transcript. The Career Center links students directly with employers through career fairs, on-campus interviewing and a powerful network of Florida State alumni, parents, and friends of the University. These opportunities allow students to network with employers nationwide and apply for positions. Students can also apply for careerrelated work experience, such as internships, part-time and summer jobs, externships, volunteer opportunities, or full-time jobs through Handshake, an extensive online jobs database. FSU students can stand out from the competition by taking advantage of Career Center tools. The Career Portfolio allows students in all academic disciplines to learn about, build and manage their skills and accomplishments through an online portal. Students can make themselves more marketable to employers or graduate programs by participating in the Garnet & Gold Scholar Society, a unique program that facilitates involvement and recognizes engaged, well-rounded students who excel within and beyond the classroom. The Career Center also offers customized mock interviews, where students can practice and improve their interviewing performance, as well as workshops covering employability and career readiness skills, including job searching, writing résumés and cover letters, interviewing, going to graduate school, and more.

Center for Academic Retention and Enhancement (CARE)

Florida State University and the Center for Academic Retention and Enhancement (CARE) are committed to recruiting, retaining, and graduating economically and educationally disadvantaged students who have the potential to do college level work. CARE is designed to provide first-time-incollege students from socially and/or economically disadvantaged backgrounds with services such as a limited number of exclusive, full-credit Liberal Studies courses, academic advising, college life coaching, financial aid and literacy advising, academic tutoring, a computer lab, learning skills workshops, graduate school preparation, and cultural enrichment activities. The Center promotes a caring environment for students to discuss their academic, personal, and/or social concerns with a friendly, supportive staff. The Center provides a high-school-to-college Summer Bridge Program that includes intensive academic and social orientation to the University, introduction of participants to the responsibilities and opportunities of college life, encouragement of the development of useful study habits, and assistance with recognizing potential for success. The Student Support Services (SSS) program is designed to provide supplemental academic support and preparation for post-graduation career and educational planning for qualified students. The Student Support Services-STEM program provides qualified students majoring in a STEM field with additional tutoring, workshops, and post-graduation planning. In addition, through the Unconquered Scholars Program, CARE provides additional academic and engagement support activities for students who were a part of dependency care, foster care, or homeless before their enrollment at FSU.

Pre-Collegiate Programs:

College Reach Out Program (CROP) is a state-funded program established to identify, motivate, and prepare disadvantaged middle and high school students to pursue post-secondary education. Through supplemental academic assistance, enrichment activities, educational field trips, and college tours, CROP prepares students for the rigors of a college education.

The University Experience Program is the summer residential component of CROP offering high school students from disadvantaged socioeconomic backgrounds the opportunity to visit the Florida State University campus during the summer. They attend courses and take part in cultural enrichment and college exposure activities.

The Upward Bound Program (UBP) is a federally funded program that serves high school students from low socio-economic backgrounds. Located at Gadsden County High School, Upward Bound offers developmental opportunities to students through a variety of educational activities, including an on-site computer lab dedicated to UBP participants. UBP staff also assists students in the development of personal and social skills that will help them complete high school and continue their formal education in a post-secondary setting.

Center for Global Engagement

The Mission of the Center for Global Engagement (CGE) is to facilitate international diversity and foster global understanding and awareness within the FSU community. The CGE provides immigration services and ongoing support to over 2,700 international students, visiting scholars and international faculty. The CGE is committed to enhancing FSU's internationalization initiatives and offers several certificate programs designed to help develop a more interculturally competent campus community. The Global Partners Certificate Program provides training and workshops to increase intercultural competence for faculty and staff, and the Global Citizenship Certificate helps undergraduate students prepare for today's global society through a combination of academic classes and cocurricular activities. The CGE collaborates with Academic Affairs on two signature programs that increase international diversity and international study opportunities. FSU's Global Exchange Program provides students with the opportunity to study at one of over 40 international partner universities around the world and allows students from our partner universities to study at FSU for one or two semesters. The Special Academic Program serves as a path to graduate school for students from over 27 partners who study for two semesters as non-degree students and then apply to FSU graduate programs. The CGE also offers the Intercultural Program Series and the Engage Your World Intercultural Dialogue Series to provide all students with many enriching co-curricular opportunities to learn more about other cultures and current global issues.

Center for Leadership & Social Change

With a mission to transform lives through leadership education, identity development, and community engagement, the Center for Leadership & Social Change works toward the following vision: Students and alumni are responsible citizens and effective leaders. They are aware of and engaged in the world around them and use their talents and means to create a more just and humane society. Students are aware of their values and multiple identities, including ability, age, class, ethnicity, faith structure, gender identity expression, nationality, race, sexual orientation, and socioeconomic status. They recognize the intersection of these identities and acknowledge that multiculturalism enhances the quality of life. From this understanding, students belong to and create intercultural communities that benefit from the value of difference. Students and alumni are known and respected for their leadership acumen and public service tradition. In their personal, professional, and creative communities, they readily seek and accept opportunities for life-long learning, meaningful influence, and positions of trust. The center offers more than 40 programs related to service, leadership education, and identity development.

Dean of Students Department

The primary focus of the Dean of Students Department is to support the academic mission of Florida State University and the Division of Student Affairs by providing services, programs, resources, and advocacy for the needs and interests of all students. This includes advocacy for students reporting alleged harassment, discrimination, academic concerns, and students in crisis. Staff members provide educational opportunities for students to develop their values, decision-making skills, and leadership capabilities through a variety of mechanisms, including alcohol or other drug meetings, academic accommodation meetings, and crisis interventions. Case Management Services works with students to provide emotional support, brief crisis counseling, advocacy, and identify immediate needs, making appropriate referrals to campus and community resources. Cases are monitored, as needed, to ensure individuals receive the support necessary to improve their life situation. New Student & Family Programs facilitates a welcoming and inclusive transition to Florida State University for all new students and their families. Orientation is the first program that helps ease the transition to Florida State University and college life. New Student & Family Programs also offers Seminoles in the City; First Year 'Nole e-Newsletter; Ask a 'Nole, and Family Connection. The Student Disability Resource Center (SDRC) serves as the primary advocate for students with disabilities and a resource for the University community on disability-related issues. Through the provision of academic accommodations, testing support, assistive technologies, accessible transportation services and a space for students to feel part of the FSU community the SDRC creates an environment of success. In addition to the SDRC Testing Center, the SDRC maintains the Theodore and Vivian Johnson Adaptive Technology Lab, a facility that houses computers and adaptive equipment, which help students with disabilities to successfully meet the requirements of their academic programs. The Office of Student Rights and Responsibilities administers student disciplinary procedures in accordance with the Student Conduct Code and maintains official disciplinary records. An emphasis is placed upon educating students about their rights and responsibilities as members of the University community. The Victim Advocate Program provides confidential advocacy to victims of all types of crimes. An advocate is on-call twenty-four hours a day to respond to Florida State University students, faculty, and staff who are victimized, and to any person victimized on Florida State University's campus. The services offered include emotional support, court accompaniment, crisis intervention, instructor notification, academic support, referrals, and educational programming for the campus community. The Withdrawal Services staff provides support to students and their families when a student's enrollment is unexpectedly interrupted for personal, medical, or mental health reasons, and/or other crises.

Oglesby Union

The Union supports the FSU community by providing educational experiences which enhance student engagement. The Union honors each individual and values diversity & inclusion and offers opportunities for involvement, provides services and conveniences that members of the university community need in their daily lives and creates an environment for getting to know and understand others through formal and informal associations. The Oglesby Union department is comprised of the Administration & Facility Operations, Art Center, Askew Student Life Center Cinema and Games, Crenshaw Lanes, Bowling and Billiards, Flying High Circus, Fraternity and Sorority Life, Student Activities & Programs, Student Organizations & Involvement, Union Productions, and Club Down Under.

The FSU Flying High Circus is an engagement activity that provides unique performance opportunities for students and supports University town & gown relationships. The circus features a variety of acts ranging from high wire to juggling and is part of the Oglesby Union. Annual shows occur in the fall and spring. Circus camps are offered in the summer on the main campus and at Callaway Gardens in Pine Mountain, GA.

The Oglesby Union buildings are being demolished during summer 2018 to make way for a new Oglesby Union which is anticipated to open fall 2020. Temporary space and alternate campus locations are being used to maintain the programs and services offered to the university community.

Oglesby Union Services available:

Askew Student Life Center (ASLC): Cyber Café * Gamers club and video programs * Movie Theatre - Student Life Cinema * Information Desk

Haskin Circus Complex: Flying High Circus shows and camps

Oglesby Union Davis/Turner/Moore Buildings: Art Center * Fraternity and Sorority Life Office * Guest Services/Information Desk * Union Board * ATM's * Kaplan Education Center * Krentzman Lounge * Moore Auditorium * Union Ballrooms and meeting space * Seminole Dining Food Court Student Services Building (SSB) 2nd floor: Conference Meeting Rooms * Information Desk and Lost & Found

Thagard Building 4th floor: Club Down Under/Union Productions Events * Clubs and Organizations * Student Activities Center *

Student Government Association

The Student Government Association (SGA) is the student's voice at Florida State University. The mission of SGA is to provide "quality leadership for, and accountability to, its constituency by recognizing that strength arises from diversity, engagement, and dialogue". All students are members of SGA, and hundreds serve in an elected and appointed positions, gathering hands-on experiential administrative, programming, and leadership skills. SGA provides representation, programs, services, and advocacy within the University structure to all Florida State University students. SGA focuses on leadership and identity development, belonging and inclusion, civic engagement and participation, and financial responsibility and stewardship, supporting traditions, initiatives, and communities that benefit the student body. The Congress of Graduate Students (COGS) is an elected body of all post-baccalaureate, graduate, professional and doctoral students at the University. COGS is a unified voice and advocate for all graduate related matters. It also offers travel grants to graduate students, funds graduate organizations, and sponsors a variety of programs and services for students. The SGA annually allocates approximately \$13 million of activity and service fees. SGA funds or partially funds activities of the student senate, the executive branch, student government agencies, and numerous student organizations and University units. Those units receiving funds include the Campus Recreation, Oglesby Union, COGS, Homecoming, the Child Care Center, the Golden Tribe Lecture Series, the Asian American Student Union, the Black Student Publications Office, the SGA Office of Governmental Affairs, WVFS V-89 (student-run radio station), College Leadership Councils, the Student Sustainability Initiative, and countless student organization events and travel opportunities. This means that a majority of events on campus are free to FSU students.

University Housing

University Housing provides exceptional living opportunities for students to succeed academically. University Housing offers over 6,700 on-campus beds that are suites or apartments for full-time, degree-seeking, fee-paying students. Approximately 85% of the First Year class lives on campus. Residence hall staff provide resources and seek to create living environments that foster the lifelong learning of every resident through the promotion of responsible citizenship, scholarship, appreciation of differences, personal wellness, and involvement. Approximately 480 students live within eight different academic living learning communities. First year students who live on campus earn higher GPAs and retain at a higher rate than those who live off.

FSU Childcare and Early Learning Programs provide, for a fee, care and educational experiences at the Copeland Center for approximately 133 children, ages six weeks to four years of age. Children of Florida State University students, faculty, staff, alumni, as well as children of the greater community are eligible for services, however priority for enrollment is given to FSU students, faculty and staff. Childcare and Early Learning Development Programs also provide sites for research by faculty members and graduate students in a variety of areas as well as a laboratory setting in which students may observe, complete practicums/internships, or work with young children. The Childcare and Early Learning Programs are highly credentialed with full-time professional faculty leading the classrooms.

University Counseling Center

The University Counseling Center (UCC), a department in the Division of Student Affairs, provides counseling services and programs to help students resolve psychological issues and personal concerns that interfere with academic progress, social development, and emotional well-being. Our goal is to help students function to the best of their abilities and make the most of their years at FSU. Because student fees cover these services, there is no out-of-pocket expense for any visit for all currently enrolled FSU Students. UCC services are provided by licensed psychologists, licensed mental health counselors, licensed clinical social workers and trainees on varying levels. These services include but are not limited to brief individual therapy, group therapy, crisis intervention, consultation, and referrals. Outreach presentations on mental-health topics and life skills are available to students, residence halls, student organizations, faculty, and staff. The UCC sponsors RENEW (Realizing Everyone's Need for Emotional Wellness), a peer-educator student organization whose mission is the promotion of emotional health and coping skills to FSU students. Students can receive individual instructional sections by RENEW members on various topics including time management, stress management, and test anxiety. Enrolled students may initiate counseling services by walking in to the UCC during regular office hours and requesting to speak with a clinician. When meeting with a clinician at walk-in, the clinician will determine the best plan for meeting the individual student's mental health needs. In addition, students who are experiencing a mental health crisis at a time outside of the UCC's regular office hours have the option of calling the UCC's after-hours service at 850-644-TALK and immediately speaking with a clinician. Records of visits to the UCC as well as after-hours crisis calls are strictly confidential and are not included in the student's University records. Confidential information will not be released to anyone without written permission, unless there appears to be clear and imminent danger to the student or others. Students who are aware that they will require longer-term treatment are encouraged to make arrangements for private care in the community before entering the University. However, if necessary, the University Counseling Center's staff will make referrals for ongoing treatment in the Tallahassee community. Treatment outside the center will be at the student's expense.

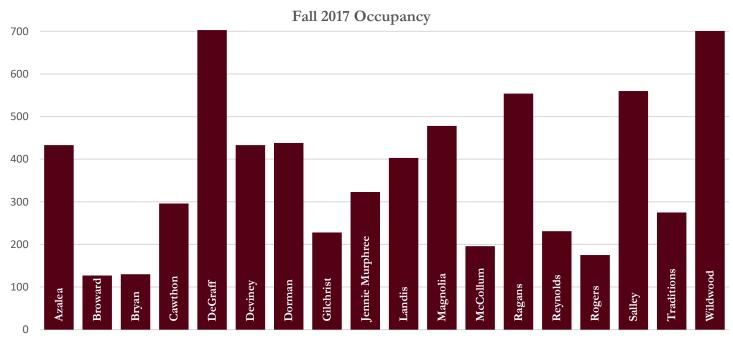
University Health Services

University Health Services (UHS) provides a coordinated continuum of care through prevention, intervention and treatment services. Services include general medical care, priority care, women's care, psychiatry, allergy injection clinic, immunizations, nutrition, confidential HIV testing, diagnostic imaging, physical therapy, and a medical response unit. UHS bills the student's insurance for any charges incurred. The UHS Center for Health Advocacy and Wellness (CHAW) assists students in their academic success through individual, group, and population-based health and wellness initiatives. CHAW addresses environmental factors that reduce risk and educates students about healthy lifestyles. CHAW also offers internships and educational opportunities; and mentors, trains, and advises peer health educators while encouraging creativity and leadership. UHS clinical staff includes board-certified physicians, psychiatrists, advanced registered nurse practitioners, physician assistants, licensed practical nurses, x-ray technologists, registered nurses, and dietitians. The health center has more than one hundred full-time employees and also employs many part-time and student staff members. All students must meet State Board of Education immunization requirements. Immunization requirements for FSU are explained in the Health Compliance checklist which can be found at <u>http://www.uhs.fsu.edu</u> under the "Admission Health Requirements" tab. All incoming full-time students are required to have health insurance coverage. As a condition of their admittance to Florida State University, all non-United States citizens on a J-1 or F-1 visa must have appropriate health insurance regardless of their credit hour load. Information about insurance policies available for students is posted on the student insurance web site at <u>http://www.studentinsurance.fsu.edu</u> or by calling the Health Compliance Office at (*850) 644-3608*. Additional services in the Health and Wellness building include dental, chiropractic, massage and Quest diagnostics

Source: Office of the Vice President for Student Affairs

Online Resource: The Office of the Vice President for Student Affairs' website can be accessed at studentaffairs.fsu.edu

University Housing



	Fall	Fall 2017								
Residence Hall	<u>2009</u>	<u>2010</u>	<u>2011</u>	<u>2012</u>	<u>2013</u>	<u>2014</u>	<u>2015</u>	<u>2016</u>	<u>2017</u>	<u>Capacity</u>
Azalea	**	**	**	**	**	**	**	**	433	433
Broward	135	134	135	135	135	135	135	133	127	135
Bryan	131	131	131	131	131	131	131	131	130	131
Cawthon	297	297	297	297	297	297	296	297	296	297
DeGraff	706	706	705	705	706	706	700	705	703	706
Deviney	242	252	248	257	252	258	431	431	433	433
Dorman	281	289	288	301	288	293	439	439	438	433
Gilchrist	229	229	229	229	229	229	229	227	228	229
Jennie Murphree	326	325	325	326	323	328	327	327	323	328
Kellum	538	547	537	537	535	551	*	*	*	*
Landis	403	403	403	403	402	403	401	401	403	403
Magnolia	**	**	**	**	**	**	**	**	478	479
McCollum	194	196	196	196	196	196	196	196	196	196
Ragans	554	555	555	555	554	554	555	555	554	555
Reynolds	238	236	238	239	238	238	237	237	231	239
Rogers	**	**	**	**	176	173	176	176	175	184
Salley	582	579	582	577	580	580	566	566	560	570
Smith	550	570	563	556	547	571	548	*	*	*
Traditions				275	276	277	276	276	275	276
Wildwood	706	706	706	705	705	706	705	704	701	706
Total	6,112	6,155	6,138	6,424	6,570	6,626	6,348	5,801	6,684	6,733

*Residence Hall was closed. Kellum Hall closed in 2015, and Smith Hall closed in 2016. **Rogers Hall was opened to include upperclassmen undergraduates in 2013. Azalea and Magnolia were opened in 2017. Notes: The residence halls listed do not include Alumni Village (graduate facility, closed in summer 2014) or when Rogers Hall was graduate-only. Deviney Hall and Dorman Hall were razed and rebuilt, and opened again to residents in 2015. Source: University Housing. Online Resource: The University Housing's website can be accessed at: <u>http://housing.fsu.edu</u>.

Florida State University - Office of Institutional Research - ir.fsu.edu

The FSU Office of Financial Aid exists to assist students with securing federal, state and institutional financial aid to achieve their degree. Each year, the FSU Office of Financial Aid awards and administers more than 280 million dollars in financial aid to eligible students. Students receive aid in the form of scholarships, grants, work study, and loans -- funds that help them to focus on their education and complete their degree so that they can go into the world with purpose.

Types of Aid Available:				
Loans	Need-based Scholarships and Grants			
Direct Subsidized Stafford Loans	Federal Pell			
Direct Unsubsidized Stafford Loans	SEOG			
Direct PLUS Loans	State scholarships/grants			
Federal Perkins Loans	Private scholarships			
	College/university scholarship or grant aid			

In order to award aid, a school must first establish an estimated cost of attendance. This includes fixed amounts, such as tuition and fees, as well as amounts that must be estimated such as room, board, books, transportation, and personal expenses.

Need-based aid, such as Federal Grants, Work-Study, Federal Loans, State Grants, and University Grants can be awarded up to the amount of need established through the federal formula. Loans such as the Federal Unsubsidized Stafford Loan and the Parent Loan for Undergraduate Students (PLUS) or Graduate PLUS loan can be awarded beyond the calculated need, up to the amount of the cost of attendance. The total of all aid awarded cannot exceed the cost of attendance as established by the school.

The budgets below are approximate and represent two semesters (fall 2018 and spring 2019) of regular study (13 credits per semester) at the main campus. The actual budgets used to award aid may vary slightly to comply with any regulatory changes that are made after initial estimation. These budgets are for the purpose of awarding financial aid, and may not represent the actual cost for each individual student, as enrollment and lifestyle choices will impact actual expenses. Tuition includes a differential fee that is applied to all undergraduate students who began enrollment after July 2007 (exception - students who have Florida Pre-Paid Tuition plan active as of 7/1/2007).

Estimated Undergraduate Costs for 2018-19 Academic Year

	Florida	Residents	Non-Florid	a Residents
	On/Off Campus	Living with Parents	On/Off Campus	Living with Parents
Tuition/Fees	\$5,616	\$5,616	\$18,746	\$18,746
Room (Housing)	\$6,588	\$3,294	\$6,588	\$3,294
Board (Food/Meals)	\$4,078	\$2,040	\$4,078	\$2,040
Books/Supplies	\$1,000	\$1,000	\$1,000	\$1,000
Transportation	\$1,246	\$1,246	\$2,514	\$2,514
Personal	\$3,600	\$3,600	\$3,600	\$3,600
Total	\$22,128	\$16,796	\$36,526	\$31,194

Florida State University's Student Financial Aid statistics as reported to the U.S. Department of Education's Integrated Postsecondary Education Data System (IPEDS)

	2016-17 Academ	ic Year
	Undergraduates	FTICs
Total Number of Students (cohort established in Fall 2016)	32,933	6,123
Number of students awarded grant or scholarship aid*	29,110	5,480
Average amount of aid	\$5,164	\$6,628
Number of students awarded Pell grants	10,036	1,635
Average amount of aid	\$4,069	\$4,595
Number of students awarded Federal student loans	13,619	2,150
Average amount of aid	\$7,358	\$6,726

*Count grants/scholarships from the federal government, state/local government, the institution, and other sources:

Source: Office of Financial Aid Online Resource: The Office of Financial Aid's website can be accessed at: <u>http://financialaid.fsu.edu/</u>

Florida State University – Office of Institutional Research – ir.fsu.edu

The "Seminoles" is the official designation of Florida State University men's and women's athletic teams. The symbol of university athletics at FSU is Osceola. The official colors are Garnet and Gold. Florida State competes in the Atlantic Coast Conference (ACC) for all sports.



Florida State University Seminoles



2016-17 ACC and NCAA Team Results

Director's Cup Final Ranking (Stan Wilcox - A.D.): 13th nationally Baseball (Mike Martin): ACC Champions; 5th College World Series Basketball - Men (Leonard Hamilton): ACC - 2nd; NCAA 3 Seed West Basketball - Women (Sue Semrau): ACC - 2nd; NCAA Elite Eight Cross Country - Men (Bob Braman): ACC - 5th; NCAA Regional - 5th Cross Country - Women (Kelly Phillips): ACC - 9th; NCAA Regional - 7th Football (Jimbo Fisher): ACC - 8th; Orange Bowl Champions Golf - Men (Trey Jones): ACC - 4th; NCAA Championships - 14th Golf - Women (Amy Bond): ACC – 2nd; NCAA – 20th Soccer (Mark Krikorian): ACC Champions; NCAA - 14th Softball (Lonni Alameda): ACC Champions; NCAA - 10th Swimming - Men (Frank Bradley): ACC - 5th; NCAA - 31st Swimming - Women (Frank Bradley): ACC - 8th; NCAA - 28th Tennis - Men (Dwayne Hultquist): ACC - 6th; NCAA - 2nd Round Tennis - Women (Jennifer Hyde): ACC - 9th; NCAA - 2nd Round Track & Field - Indoor Men (Bob Braman): ACC - 3rd; NCAA - 58th Track & Field - Outdoor Men (Bob Braman): ACC-3rd; NCAA - 51st Track & Field - Indoor Women (Bob Braman): ACC - 3rd Track & Field - Outdoor Women (Bob Braman): ACC - 2nd; NCAA - 19th Beach Volleyball (Brooke Niles): CCSA Champions, NCAA- 2nd Volleyball (Chris Poole): ACC – 2nd; NCAA – Sweet Sixteen

2016-17 ACC Team Champions (4): Soccer, Beach Volleyball (CCSA), Softball, Baseball (Tournament)

All-time Team National Champions (17) (NCAA champion except where noted)

- 1951 Men's Gymnastics
- 1952 Men's Gymnastics
- 1955 Men's Volleyball (awarded by the US Volleyball Association USVA)
- 1957 Men's Volleyball (awarded by the USVA)
- 1958 Men's Volleyball (awarded by the USVA, unofficial sport at FSU in 1958)
- 1981 Softball (awarded by the Association of Intercollegiate Athletics for Women AIAW)
- 1981 Women's Golf (awarded by the AIAW)
- 1982 Softball (awarded by the AIAW)
- 1984 Women's Track (Outdoor)
- 1985 Women's Track (Indoor)
- 1993 Football
- 1999 Football
- 2006 Men's Track (Outdoor)
- 2007 Men's Track (Outdoor)*
- 2008 Men's Track (Outdoor)
- 2013 Football
- 2014 Women's Soccer
- 2018 Softball
- * Championship vacated by the NCAA

2016-17 Coach of the Year Honors

Lonni Alameda: ACC Softball Coach of the Year Amy Bond: ACC Women's Golf Coach of the Year John Proctor: Female Diving Coach of the Year

2016-17 Player of the Year (POY) Honors

Football: Tarvarus McFadden – Jack Tatum Award (Top Cornerback Nationwide), DeMarcus Walker – ACC Defensive Player of the Year, Roderick Johnson – Jacob's Blocking Trophy

Diving: Molly Carlson – ACC Female Diver of the Year

Women's Basketball: Shakayla Thomas - ACC Player of the Year, Chartrice White - ACC Sixth Player of the Year

Softball: Jessie Warren - ACC Player of the Year, ACC Defensive Player of the Year; Jessica Burroughs - ACC Pitcher of the Year

Indoor Track and Field - Men (1): Darryl Haraway - ACC Championship Co-Track Most Valuable Performer

Outdoor Track and Field - Men (1): Armani Wallace - ACC Championship Co-Field MVP

Outdoor Track and Field – Women (1): Gleneve Grange – ACC Championship Field MVP

Beach Volleyball (2): Victoria Paranagua/Vanessa Freire – CCSA Championship MVP

2016-17 Rookie of the Year Honors

Football: Rookie & Offensive Rookie of the Year: Deondre Francois (Coaches & Media) **Women's Indoor Track & Field:** Eleonora Omoregie – ACC Freshman of the Year **Beach Volleyball:** Francesca Goncalves – CCSA Freshman of the Year

2016-17 All-American Honors (athletes mentioned on any team by any publication are listed)

Baseball (3): Tyler Holton, Quincy Nieporte, Drew Mendoza

Basketball - Men (1): Jonathan Isaac

Basketball - Women (3): Leticia Romero, Shakayla Thomas

Football (6): Dalvin Cook, DeMarcus Walker, Tarvarus McFadden, Roderick Johnson, Brian Burns, Ricky Aguayo

Golf - Men (2): Cristobal Del Solar, Harry Ellis

Golf - Women (2): Matilda Castren, Morgane Metraux

Soccer (1): Cassie Miller, Kirsten Crowley, Natalia Kuikka

Softball (4): Jessie Warren, Jessica Burroughs, Morgan Klaevemann, Alex Powers

Swimming & Diving - Men (1): Dylan Grisell

Swimming & Diving - Women (1): Natalie Pierce, Tayla Lovemore, Ayla Bonniwell, Molly Carlson

Track & Field - Men (6): Montel Nevers, Austin Droogsma, Darryl Haraway, Carlos Becker III, Armani Wallace, Emmanuel Onyia Track & Field Women (10): Eleonora Omoregie, Jogaile Petrokaite, Melissa-Maree Farrington, Kellion Knibb, Veronika Kanuchova,

Gleneve Grange, Peta-Gay Williams, Shanice Love, Eleonora Omoregie, Cortney Jones

Volleyball - Indoor (2): Milica Kubura

2016-17 Academic Highlights for Student Athletes

ACC Weaver-James-Corrigan Postgraduate Scholarship Award (3): Melanie Keil, Elle Cooper, Thaxter Hensley

CoSIDA Academic All-American (2): Morgan Klaevemann, Dylan Grisell

CoSIDA Academic All-District (4): Morgan Klaevemann, Dylan Grisell, Shaquania Dorsett, Melanie Keil

ACC Scholar-Athlete of the Year (2): Alex Powers, Macy Jerger (CCSA)

Academic All-ACC (68): Drew Carlton, Drew Mendoza, Trent Forrest, Brittany Brown, Leticia Romero, Ivey Slaughter, Chatrice White, Macy Jerger, Bryce Kelley, Steven Cross, Carmela Cardama Baez, Catherine Blaney, Emma Koivisto, Kirsten Crowley, Natalia Kuikka, Kaycie Tillman, Dylan Grisell, Aidan Faminoff, Connor Kalisz, Jason McCormick, Joe Plechy, Tyler Roberge, Cassidy Gebhart, Natalie Pierce, Molly Carlson, Ayla Bonniwell, Lydia Ware, Jamal Pitts, Humberto Freire, Kellion Knibb, Shauna Helps, Melissa-Maree Farrington, Carmela Cardama Baez, Safia Morgan, Harry Ellis, Josh Lee, Matilda Castren, Amanda Doherty, Lydia Gumm, Kim Metraux, Morgane Metraux, Lucas Poullain, Sydney Broderick, Ellie Cooper, Meghan King, Morgan Klaevemann, Dani Morgan, Alex Powers, Anna Shelnutt, Melanie Keil, Hailey Luke, Katie Horton, Milica Kubura, Gabriella Castaneda, Daniela Schippers, Chad DaCosta, Brandon Tirado, Carmela Cardama Baez, Shaquania Dorsett, Melissa-Maree Farrington, Shauna Helps, Kellion Knibb, Shanice Love, Kayla Maczuga, Safia Morgan, Eleonora Omoregie, Jogaile Petrokaite, Peta-Gay Williams. There has been an FSU Flying High Circus for almost as long as there has been a Florida State University. When the Florida State College for Women went coeducational in 1947, one of the new faculty members was Jack Haskin. As a high school coach in Pontiac, Illinois, Haskin had staged student gymnastic exhibitions. He wanted to start an activity at the new university which would allow men and women to participate together. His idea was the circus.

The Flying High Circus is a self-supporting activity. No student activity fees, tuition payments, university or state funds go towards circus activities. Unlike many other athletic endeavors, the students receive no tuition waivers or university scholarships for their long hours of practice for the nationally famous shows that bring credit to FSU.

The acts in the Flying High Circus have evolved from "circus activity" to "circus professionalism." Performances are often of such high caliber that professional contracts are sometimes offered to student performers, especially on the flying trapeze. In the circus, you will see tricks attempted and completed that are more difficult than many you would see in other American or European circuses. Examples include the triple somersault on the flying trapeze (accomplished by two performers at FSU), the seven man pyramid on the high wire (which has only been performed by two other groups), double back somersaults on the skypole and many more. Some acts are unique to the FSU Circus or are rarely done elsewhere such as triple aerial high casting and three-lane breakaway. Other acts are traditional circus classics. There are no animal acts in the Circus.

Few of the student performers had any previous circus training before coming to Florida State, although some have had related training such as springboard diving or gymnastics. Many receive their first introduction to the circus through the one-hour course on circus activities offered for credit by the university, but more enter the circus as a result of personal contact with other circus members. Training for the various acts is provided by one full-time coach, a member of the FSU Circus as a student, and a staff of paid and volunteer student assistants. Different acts are added to the show or removed from the show as performers with particular strengths and talents join the circus, learn new acts and different tricks, and then graduate. No two shows are alike.

A significant difference from professional circuses is the use of safety nets and safety lines. These will not help a performer complete a trick, but they do provide an extra margin of security for the student performers. The FSU Circus emphasizes the performances, not the risks. An additional measure of safety is provided by having the students do all the rigging. Since the performers rig their own acts in practice, they become more aware of the importance of correct rigging since they will be working on equipment that they have set up. Because of these safety features, the use of progressive learning techniques, and the high caliber of the students involved, the Flying High Circus maintains a high reputation for safety.

And, yes, they really do it "just for fun." Only one semester hour of credit for the circus activities course can be earned by an undergraduate on a one-time basis and many performers have never taken the course. The participants work on their own time practicing at the circus lot after classes or working on conditioning or juggling skills at home in the evenings and on the weekends. In addition, they must maintain a "C" average to appear in the home shows on campus and "C+" average to travel on the road shows, far above that required for other athletic endeavors. Yes, grades are not a problem; their collective average has always been one of the highest for students in any extracurricular activity in the University, even though many of the students are in demanding fields such as pre-medicine, nursing, computer science, and accounting.

Source: 43rd Home Show Program

Appendix



Photo: FSU News Photo Gallery

Argo, representing knowledge and wisdom, is a long-standing symbol of FSU dating back to spring of 1901.

Source: FSU Heritage Protocol

			Degree Lev				
College / Department / Program College of Applied Studies	Major Code : Major Code Description	BACH	MAST	ADVM	SPEC	DOCT	PROF
Communication (AP) Professional Communication	463001: Professional Communication (P.C. Campus only) 463002: Corporate and Public Communication (P.C. Campus only)	090900	090900				
Nurse Anesthesia	468001: Nurse Anesthesia		513804				
Public Safety Public Safety and Security	462011: Police Science	430107					
	462012: Law Enforcement Operations 462013: Law Enforcement Intelligence	430107	430107				
Recreation (AP) Recreation and Leisure Services Admin.	462014: Crime Scene Investigations 461004: Recreation and Leisure Services Administration	430107 310301*					
Recreation and Lessare Services Admin. Recreation, Tourism, and Events	461004: Recreation and Lassife Services Administration	310301					
College of Arts and Sciences							
Anthropology Anthropology	110510: Anthropology	450201	450201			450201	
Arts and Sciences	111150. Call and Malanda Neuronaise	2(1501*					
Neuroscience	111150: Cell and Molecular Neuroscience 111150: Neuroscience – Biology 115501: Neuroscience	261501*				261501 261501	
Secondary Science and/or Mathematics Teaching	112210: Secondary Science and/or Mathematics Teaching	131205				201501	
	112211: Science Teaching		131205				
Biological Science	112212: Community College Science Teaching		131205				
Biological Sciences	111110: Biological Science 111111: Biology/FSU-Teach	260101 260101	260101			260101	
Computational Biology	111112: Computational Biology - Biology	261104					
Chemistry and Biochemistry Biochemistry	111612: Biochemistry	260202					
Chemical Science	111620: Chemical Science	400599					
	111621: Chemical Sciences/FSU-Teach	400599	100504			100501	
Chemistry	111610: Chemistry 111611: Analytical Chemistry	400501	400501 400501			400501 400501	
	111612: Biochemistry		400501			400501	
	111613: Inorganic Chemistry		400501			400501	
	111614: Nuclear Chemistry 111615: Organic Chemistry —		400501 400501			400501 400501	
	111616: Physical Chemistry		400501			400501	
	111617: Environmental Chemistry 111618: Materials Chemistry	400501				400501	
Classics	444040 (7)					1 (1200	
Classics	111910: Classics 111911: Classical Civilizations	161200	161200			161200	
	111912: Classics and Religion	161200	101200				
	111913: Classical Archaeology	161200	161200				
	111915: Greek and Latin 111919: Ancient History	161200	161200 161200				
Greek	111920: Greek	161202	161200				
Latin	111930: Latin	161203	161203				
Computer Science	116610: Computer Science	110101*	110101			110101	
Computer Science	116610: Computer Science 116611: Computer Science - BA	110101*	110101			110101	
	116612: Computer Programming and Applications	110101*					
	116620: Computer and Network Systems Administration	110101*	110101 110101				
	116630: Software Engineering 116640: Information Security	110101-	110101				
	116645: Cyber Security		110101				
Computational Biology	116650: Computational Biology - Computer Science	261104	120111				
Computer Criminology Earth, Ocean and Atmospheric Science	116660: Cyber Criminology - Computer Science	430116	430116				
Environmental Science	116030: Environmental Science and Policy	030104					
	116031: Environmental Science	030104					
Geology	116032: Environmental Science/FSU-Teach 116010: Geology	030104 400601	400601			400601	
Meteorology	116040: Meteorology	400401	400401			400401	
	116050: Applied Geosciences/FSU-Teach	400401					
Oceanography	116020: Oceanography 116021: Biological Oceanography		400607 400607			400607 400607	
	116022: Chemical Oceanography		400607			400607	
	116023: Geological Oceanography		400607			400607	
	116024: Physical Oceanography 116026: Aquatic Environmental Sciences		400607 400607			400607	
	116027: PSM in Aquatic Environmental Science		400607 400607				
English							
Creative Writing English	114216: Creative Writing (MFA) 114210: English	230101	231302 230101			230101	
English	114210: English 114212: Literature	230101	230101 230101			230101 230101	
	114215: Creative Writing	230101				230101	
		230101 230101 230101				230101	

ollege / Department / Program	Major Code : Major Code Description	BACH	0	Offered at FSU ADVM SPE	. 0	PR
History			540101		E 40101	
History	115210: History 115211: Public History	540101	540101 540101		540101	
Middle Eastern Studies	115220: Middle Eastern Studies	050108	510101			
listory/Philosophy of Science						
History and Philosophy of Science	115310: History and Philosophy of Science		540104			
Aumanities American and Florida Studies	115915: American Studies	050102	050102			
Interdisciplinary Humanities	115910: Humanities	240103	240103		240103	
¥ 2	115912: Women's Studies	240103				
	115914: Digital Humanities		240103			
nstitute of Molecular Biophysics Molecular Biophysics	117710: Molecular Biophysics				260206	
Molecular biophysics	117711: Biochemistry, Molecular and Cell Biology				260200 260206	
	117712: Computational Structural Biology				260206	
f athematics						
Actuarial Science	116820: Actuarial Science	521304				
Mathematics	116810: Mathematics	270101	270101		270101	
	116811: Applied and Computational Mathematics 116813: Financial Mathematics	270101	270101 270101		270101 270101	
	116815: Biomathematics	270101	270101		270101	
	116816: Mathematics/FSU-Teach	270101				
Iodern Languages and Linguistics						
East Asian Languages and Cultures	117170: Chinese Language and Culture	160399	160399			
	117171: Japanese Language and Culture	160399	160399			
	117172: Chinese and Japanese 117173: Chinese/Business	160399 160399				
	117173: Chinese/Business 117174: Japanese/Business	160399				
French	117110: French	160901	160901		160901	
	117111: French / Business	160901				
	117112: French and Russian	160901				
	117113: French and Spanish	160901				
	117114: French and German 117115: French and Italian	160901 160901				
French and Francophone Studies	117115: French and Italian 117116: French and Francophone Studies	050124				
German	117120: German	160501	160501			
	117121: German / Business	160501				
	117122: German and Russian	160501				
	117123: German and Spanish	160501				
	117124: German and Italian	160501	140501			
Italian	117125: German Studies 117160: Italian	160902	160501			
Talai	117161: Italian / Business	160902				
	117162: Italian and Russian	160902				
	117163: Italian and Spanish	160902				
Italian Studies	117164: Italian Studies		050126			
Middle Eastern Studies	117180: Middle Eastern Studies	050108				
Russian	117130: Russian 117131: Russian / Business	160402 160402				
	117132: Russian and Spanish	160402				
Slavic	117150: Slavic	100102	160400			
Spanish	117140: Spanish	160905	160905		160905	
	117141: Spanish/Business	160905				
hilosophy						
Philosophy hysics	117610: Philosophy	380101	380101		380101	
Chemical Physics	117810: Chemical Physics		400508		400508	
Physical Science (formerly Physics, Interdisciplinary)	118140: Physical Science	400899	400500		100500	
	118151: Physical Science/FSU-Teach	400899				
Physics	118110: Physics	400801	400801		400801	
	118111: Physics and Astrophysics	400801				
webology	118112: Physics and Materials	400801				
ychology Neuroscience	118440: Behavioral Neuroscience	261501*				
venoscience	118440: Neuroscience - Psychology	201501			261501	
Psychology	118409: Psychobiology		420101			
	118410: Psychology	420101*	420101		420101	
	118412: Clinical Psychology		420101		420101	
	118414: Cognitive Psychology		420101 120101		420101	
	118415: Developmental Psychology 118416: Social Psychology		420101 420101		420101 420101	
	118410: Social Especiology 118417: Applied Behavior Analysis (PC Campus)		420101		420101	
eligion	····· + + + + + + + + + + + + + + + + +					
Religion	118610: Religion	380201	380201		380201	
	118611: Religion and Classics	380201				
cientific Computing	114010. Commentation, 1.5	202001	202004		202004	
Computational Science	114010: Computational Science 114011: Prof Science Master's in Computational Science	303001	303001		303001	
	114011: Prof Science Master's in Computational Science 114012: Prof Science Master's in Computational Science		303001 303001			
	114012: Prof Science Master's in Computational Science 114020: Computational Science (Atmospheric Science)		00001		303001	
	114020: Computational Science (Rimospheric Science) 114021: Computational Science (Biochemistry)				303001	
	114021: Computational Science (Biological Science)				303001	
	114023: Computational Science (Geological Sciences)				303001	
	114024: Computational Science (Material Science)				303001	
	114025: Computational Science (Physics)				303001	
	114026: Computational Science (Fire Dynamics)				303001	
	114027: Computational Science (Geophysical Fluid Dynamics)				303001	

Appendix A - Degree Program Inventory - Page 2

ollege / Department / Program	Major Code : Major Code Description	BACH	MAST	ADVM	SPEC	DOCT	PRO
Statistics Biostatistics	119311: Biostatistics		261102			261102	
Statistics	119310: Statistics	270501	270501			270501	
	119312: Statistical Data Science		270501				
llege of Business							
ccounting							
Accounting	210110: Accounting 210111: Assurance Services	520301*	520301				
	210112: Accounting Information Systems		520301 520301				
	210113: Taxation		520301				
	210114: Corporate Accounting 210115: Assurance and Advisory Services		520301 520301				
	210115: Assurance and Advisory Services 210116: Accounting - Generalist		520301 520301				
Business Administration	0						
Business Administration	211310: Business Administration (B offered at PC Campus)	520101*	520101			520101	
	211311: Accounting 211312: Finance					520101 520101	
	211313: Management Information Systems					520101	
	211314: Management					520101	
	211315: Marketing 211316: Risk Management and Insurance					520101 520101	
	211317: Hospitality and Tourism Management		520101			520101	
	211321: Entrepreneurship	520101*					
	216820: Entrepreneurship	520101*				500101	
	211322: Organizational Behavior and Human Resources 211323: Strategic Management					520101 520101	
	211324: Strategy					520101	
	211390: On Campus MBA		520101				
Business Administration Joint Degrees Business Analytics, Information Systems and Supply Chain	217774: Business Administration / Social Work		520101				
Business Analytics, Information Systems and Supply Chain Business Analytics	217013: Business Analytics		521301				
Management Information Systems	217010: Management Information Systems					520101	
	217012: Management Information Systems	521201*	521201				
	216514: Management Information Systems 216810: Management Information Systems	521201* 521201*	521201 521201				
Finance							
Finance	214310: Finance	520801*	520801				
Hospitality Hospitality Management	215710: Hospitality Management	520901*					
riospitanty management	215710: Professional Golf Management	520901*					
_	215712: Global Club Management	520901*					
Management Management	216610: Management	520201*	520201				
management	216611: Hospitality and Tourism	520201	520201 520201				
	216612: Human Resource Management	520201*					
Marketing	216615: Risk Management / Insurance		520201				
Marketing	216710: Marketing	521401*	521401				
0	216711: Professional Sales	521401*					
Risk Management/Insurance, Real Estate and Legal Studies	216712: Retail Management	521401					
Risk Management - Insurance	216210: Risk Management-Insurance	521701*					
Risk Management	216215: Risk Management		521701				
Real Estate	216220: Real Estate	521501*					
llege of Communication and Information							
chool of Communication		000100*					
Communication	410103: Media Production 410105: Advertising	090199* 090199*					
	410111: Mass Communication	0,01,00	090199			090199	
	410112: Speech Communication					090199	
	410114: Communication Theory and Research 410115: Media/Communication Studies	090199*				090199	
	410120: Public Relations	090199*					
	410125: Professional Communication	090199					
	410133: Integrated Marketing and Management Communication 410135: Corporate and Public Communication		090199 090199				
	410135: Corporate and Public Communication 410136: Media and Communication Studies		090199 090199				
	410137: Digital Media Production	090199*					
Communication and Digital Media Studies	410151: Media/Communication Studies	090702*					
	410152: Media and Communication Studies 410153: Digital Media Production	090702*	090702				
	410154: Public Interest Media and Communication	090702	090702				
Professional Communication	410140: Advertising	090900*					
	410141: Public Relations 410142: Integrated Marketing and Management Communication	090900*	000000				
School of Communication Science and Disorders	410142: Integrated Marketing and Management Communication		090900				
Communication Science and Disorders	418510: Communication Science and Disorders	510204*	510204	510204		510204	
School of Information			110101		110101	110.401	
Information	416522: Library Studies 416523: Information Studies		110401 110401		110401 110401	110401 110401	
	416523: Information Studies 416524: Information Studies/School Media		110401		110401	110401	
Information Technology	416530: Information Technology	110103	110103				
Sala at a f Information I is P	416540: Information Communication and Technology	110103	110103				
School of Information Joint Degrees Library and Information Studies	417771: Juris Master / Master of Science in Information Technology 416510: Library Studies		110103 250101		250101	250101	
	416520: Information Studies		250101		250101 250101	250101 250101	
	416521: Information Studies/School Media		250101				

Appendix A - Degree Program Inventory - Page 3

	Major Code : Major Code Description	BACH	egree Lev MAST	el Offered at FSU h ADVM SPEC	• •	PR
llege / Department / Program	Major Code . Major Code Description	DACH	NH131	ADVM SIEC	DOCI	IN
llege of Criminology and Criminal Justice Criminology						
Criminology	349410: Criminology	430104	430104		430104	
	349411: Criminal Justice Studies		430104			
Computer Criminology Criminology Joint Degrees	349412: Cyber Criminology - Criminology 347773: Criminology / Social Work	430116	430104			
Ininiology John Degrees	347775: Criminology / Public Administration		430104			
	347776: Juris Master / Master of Science in Criminology		430104			
llege of Education						
Educational Leadership and Policy Studies						
Educational Leadership and Policy	220604: Educational Leadership/Administration		130401	13040		
	220605: Educational Policy, Planning and Analysis		130401	13040 12040		
Foundations of Education	220614: Education Policy and Evaluation 220609: International and Multicultural Education		130401 130901	13040 13090		
	220613: History and Philosophy of Education		130901 130901	13090		
Higher Education	220602: Higher Education		130406	13040		
Research and Evaluation Methods	220601: Program Evaluation		130601		130601	
Educational Psychology and Learning Systems Counseling and Human Systems	220305: School Psychology		131101	13110	l	
50 million g million and 5,000 million	220309: Combined Program-Counseling Psychology and School				131101	
	220314: Career Counseling		131101	13110	l	
	220315: Mental Health Counseling		131101	13110		
Educational Psychology	220316: School Counseling 220306: Learning and Cognition		131101 422806	13110 42280		
Educational Esychology	220312: Sports Psychology		422806	12200	422806	
Instructional Systems and Learning Technologies	220307: Instructional Systems		130501	13050		
	220308: Learning Design and Performance Technology				130501	
	220311: Instructional Systems and Learning Technologies 220313: Open and Distance Learning		130501	13050	130501	
	220313: Open and Distance Learning 220317: Performance Improvement and Human Resource Development		130501 130501			
Measurement and Statistics	220301: Measurement and Statistics		130603	13060	3 130603	
Rehabilitation Counseling-	220326: Rehabilitation Counseling-			51231) 512310	
chool of Teacher Education						
Curriculum and Instruction	220980: Special Education 220981: Special Education Studies		130301 130301	13030	1 130301	
	220981: Special Education Studies 220982: Special Education Teaching		130301			
	220983: Visual Disabilities		130301	13030	l	
	220984: Elementary Education		130301	13030	1 130301	
	220985: Early Childhood Education		130301	13030		
	220986: English Education 220987: English Teaching		130301 130301	13030	1 130301	
	220989: Foreign and Second Language Education		130301	13030	1 130301	
	220990: Mathematics Education		130301	13030		
	220992: Reading Education and Language Arts		130301	13030	1 130301	
	220993: Science Education		130301	13030		
	220994: Social Science Education 220995: Social Science Teaching		130301 130301	13030	1 130301	
Early Childhood Education	220935: Social Science Featuring 220918: Early Childhood Education	131210	150501			
Elementary Education	220919: Elementary Education	131202*				
English Education	220903: English Education	131305	131305	13130	5 <u>131305</u>	
Mathematics Education	220930: English Teaching 220904: Mathematics Education	131311	131305 131311	13131	+ 131311	
Mathematics Education	220904: Mathematics Education 220906: Middle Grades Mathematics Education	131311 131311	191911	13131	191911	
	220950: Mathematics Teaching		131311			
Multilingual / Multicultural Education	220907: Multilingual / Multicultural Education	131306	131306	13130	5 131306	
	220923: Foreign and Second Language Teaching		131306	10101		
				13131	404047	
	220908: Science Education 220040: Science of Mathematics Teaching /ESLL Teach	121205	131316	19191	5 131316	
Secondary Science and/or Mathematics Teaching	220908: Science Education 220940: Science or Mathematics Teaching/TSU-Teach 22090: Social Science Education	131205 131317	131316	13131		
Secondary Science and/or Mathematics Teaching	220940: Science or Mathematics Teaching/FSU-Teach					
Secondary Science and/or Mathematics Teaching Social Science Education	220940: Science or Mathematics Teaching/FSU-Teach 220909: Social Science Education 220931: Social Science Teaching		131317 131317	13131	7 131317	
Secondary Science and/or Mathematics Teaching Social Science Education	220940: Science or Mathematics Teaching/FSU-Teach 220909: Social Science Education 220931: Social Science Teaching 220911: Special Education		131317 131317 131001		7 131317	
Secondary Science and/or Mathematics Teaching Social Science Education	220940: Science or Mathematics Teaching/FSU-Teach 220900: Social Science Education 220931: Social Science Teaching 220911: Special Education 220921: Special Education Studies	131317	131317 131317 131001 131001 131001	13131	7 131317	
Secondary Science and/or Mathematics Teaching Social Science Education Special Education	220940: Science or Mathematics Teaching/FSU-Teach 220909: Social Science Education 220931: Social Science Teaching 220911: Special Education		131317 131317 131001	13131	7 <u>131317</u> 1 131001	
Secondary Science and/or Mathematics Teaching Social Science Education Special Education	220940: Science or Mathematics Teaching/FSU-Teach 220909: Social Science Education 220931: Social Science Teaching 220931: Special Education 220921: Special Education Studies 220922: Special Education Teaching 220913: Visual Disabilities 220914: Visual Disabilities	131317 131001* 131009* 131009*	131317 131317 131001 131001 131001 131001	13131 13100	7 <u>131317</u> 1 131001	
Science Education Secondary Science and/or Mathematics Teaching Social Science Education Special Education Visual Disabilities	220940: Science or Mathematics Teaching/FSU-Teach 220909: Social Science Education 220931: Social Science Teaching 220911: Special Education 220921: Special Education Studies 220922: Special Education Teaching 220913: Visual Disabilities	131317 131001* 131009*	131317 131317 131001 131001 131001 131001	13131 13100	7 <u>131317</u> 1 131001	
Secondary Science and/or Mathematics Teaching Social Science Education Special Education Visual Disabilities port Management	220940: Science or Mathematics Teaching/FSU-Teach 220900: Social Science Education 220931: Social Science Teaching 220911: Special Education 220921: Special Education Studies 220922: Special Education Teaching 220913: Visual Disabilities 220914: Visual Disabilities Studies 220915: Visual Disabilities Education	131001* 131001* 131009* 131009*	131317 131317 131001 131001 131001 131001	13131 13100	7 <u>131317</u> 1 131001	
Secondary Science and/or Mathematics Teaching Social Science Education Special Education Visual Disabilities	220940: Science or Mathematics Teaching/FSU-Teach 220909: Social Science Education 220931: Social Science Teaching 220931: Special Education 220921: Special Education Studies 220922: Special Education Teaching 220913: Visual Disabilities 220914: Visual Disabilities	131317 131001* 131009* 131009*	131317 131317 131001 131001 131001 131001	13131 13100	7 <u>131317</u> 1 131001	
Secondary Science and/or Mathematics Teaching Social Science Education Special Education Visual Disabilities port Management Recreation and Leisure Services Admin. Sport Management	220940: Science or Mathematics Teaching/FSU-Teach 220900: Social Science Education 220931: Social Science Teaching 220911: Special Education 220921: Special Education Studies 220922: Special Education Teaching 220913: Visual Disabilities 220914: Visual Disabilities Studies 220915: Visual Disabilities Education 220404: Recreation and Leisure Services Administration-	131001* 131009* 131009* 131009* 310301*	131317 131317 131001 131001 131001 131001 131009	13131 13100	7 131317 1 131001	
Secondary Science and/or Mathematics Teaching Social Science Education Special Education Visual Disabilities port Management Recreation and Leisure Services Admin. Sport Management Ilege of Engineering	220940: Science or Mathematics Teaching/FSU-Teach 220900: Social Science Education 220931: Social Science Teaching 220911: Special Education 220921: Special Education Studies 220922: Special Education Teaching 220913: Visual Disabilities 220914: Visual Disabilities Studies 220915: Visual Disabilities Education 220404: Recreation and Leisure Services Administration-	131001* 131009* 131009* 131009* 310301*	131317 131317 131001 131001 131001 131001 131009	13131 13100	7 131317 1 131001	
Secondary Science and/or Mathematics Teaching Social Science Education Special Education Visual Disabilities port Management Recreation and Leisure Services Admin. Sport Management Ilege of Engineering	220940: Science or Mathematics Teaching/FSU-Teach 220900: Social Science Education 220931: Social Science Teaching 220911: Special Education 220921: Special Education Studies 220922: Special Education Teaching 220913: Visual Disabilities 220914: Visual Disabilities Studies 220915: Visual Disabilities Education 220404: Recreation and Leisure Services Administration-	131001* 131009* 131009* 131009* 310301*	131317 131317 131001 131001 131001 131001 131009	13131 13100	7 131317 1 131001	
Secondary Science and/or Mathematics Teaching Social Science Education Special Education Visual Disabilities port Management Recreation and Leisure Services Admin. Sport Management Ilege of Engineering Chemical and Biomedical Engineering	220940: Science or Mathematics Teaching/FSU-Teach 220900: Social Science Education 220931: Social Science Teaching 220931: Social Education 220921: Special Education Studies 220922: Special Education Teaching 220913: Visual Disabilities 220914: Visual Disabilities Studies 220915: Visual Disabilities Education 220404: Recreation and Leisure Services Administration 220410: Sport Management 556080: Biomedical Engineering 556010: Chemical Engineering	131001* 131009* 131009* 131009* 310301* 310504* 140501 140701	131317 131317 131001 131001 131001 131009 310504	13131 13100	7 131317 + 131001 - 310504	
Secondary Science and/or Mathematics Teaching Social Science Education Special Education Visual Disabilities port Management Recreation and Leisure Services Admin. Sport Management Ilege of Engineering Dismical and Biomedical Engineering Biomedical Engineering	220940: Science or Mathematics Teaching/FSU-Teach 220900: Social Science Education 220931: Social Science Teaching 220931: Special Education 220921: Special Education Studies 220922: Special Education Teaching 220913: Visual Disabilities 220914: Visual Disabilities Studies 220915: Visual Disabilities Education 220404: Recreation and Leisure Services Administration- 220410: Sport Management 556080: Biomedical Engineering 556010: Chemical Engineering 556011: Chemical Engineering	131001* 131009* 131009* 131009* 310301* 310504* 140501 140701 140701	131317 131317 131001 131001 131001 131001 131003 310504 140501	13131 13100	7 131317 + 131001 - 310504	_
Secondary Science and/or Mathematics Teaching Social Science Education Special Education Visual Disabilities port Management Recreation and Leisure Services Admin. Sport Management Ilege of Engineering Dismical and Biomedical Engineering Biomedical Engineering	220940: Science or Mathematics Teaching/FSU-Teach 220909: Social Science Education 220931: Social Science Teaching 220931: Social Education 220921: Special Education Studies 220922: Special Education Teaching 220913: Visual Disabilities 220913: Visual Disabilities 220915: Visual Disabilities Education 220404: Recreation and Leisure Services Administration- 220410: Sport Management 556080: Biomedical Engineering 556010: Chemical Engineering 556011: Chemical Engineering 556011: Chemical - Environmental Engineering 556012: Chemical - Bioengineering	131001* 131009* 131009* 131009* 310301* 310504* 140501 140701 140701 140701	131317 131317 131001 131001 131001 131001 131003 310504 140501	13131 13100	7 131317 + 131001 - 310504	
Secondary Science and/or Mathematics Teaching Social Science Education Special Education Visual Disabilities port Management Recreation and Leisure Services Admin. Sport Management Ilege of Engineering Dismical and Biomedical Engineering Biomedical Engineering	220940: Science or Mathematics Teaching/FSU-Teach 220901: Social Science Education 220911: Social Science Teaching 220911: Social Science Teaching 220911: Special Education 220921: Special Education Studies 220912: Special Education Teaching 220913: Visual Disabilities 220914: Visual Disabilities 220915: Visual Disabilities Education 220401: Recreation and Leisure Services Administration- 220410: Sport Management 556080: Biomedical Engineering 556011: Chemical Engineering 556011: Chemical - Environmental Engineering 556011: Chemical - Environmental Engineering 556011: Chemical - Bioengineering 556011: Chemical - Bioengineering 556011: Chemical - Environmental Engineering 556012: Chemical - Bioengineering 556013: Chemical - Materials Engineering	131001* 131009* 131009* 131009* 310301* 310504* 140501 140701 140701	131317 131317 131001 131001 131001 131001 131003 310504 140501	13131 13100	7 131317 + 131001 - 310504	
Secondary Science and/or Mathematics Teaching Social Science Education Special Education Visual Disabilities port Management Recreation and Leisure Services Admin. Sport Management Ilege of Engineering Dismical and Biomedical Engineering Biomedical Engineering	220940: Science or Mathematics Teaching/FSU-Teach 220909: Social Science Education 220931: Social Science Teaching 220931: Social Education 220921: Special Education Studies 220922: Special Education Teaching 220913: Visual Disabilities 220913: Visual Disabilities 220915: Visual Disabilities Education 220404: Recreation and Leisure Services Administration- 220410: Sport Management 556080: Biomedical Engineering 556010: Chemical Engineering 556011: Chemical Engineering 556011: Chemical - Environmental Engineering 556012: Chemical - Bioengineering	131001* 131009* 131009* 131009* 310301* 310504* 140501 140701 140701	131317 131317 131001 131001 131001 131001 131003 310504 140501	13131 13100	7 131317 + 131001 - 310504	
Secondary Science and/or Mathematics Teaching Social Science Education Special Education Visual Disabilities port Management Recreation and Leisure Services Admin. Sport Management Ilege of Engineering Chemical and Biomedical Engineering Biomedical Engineering Chemical Engineering	220940: Science or Mathematics Teaching/FSU-Teach 220909: Social Science Education 220931: Social Science Teaching 220931: Social Education 220921: Special Education Studies 220922: Special Education Teaching 220913: Visual Disabilities 220913: Visual Disabilities 220915: Visual Disabilities Education 220404: Recreation and Leisure Services Administration- 220401: Recreation and Leisure Services Administration- 220401: Sport Management 556080: Biomedical Engineering 556010: Chemical Engineering 556010: Chemical - Bioengineering 556012: Chemical - Bioengineering 556014: Chemical - Materials Engineering 556014: Chemical - Materials Engineering 556014: Chemical - Biomedical Engineering 556014: Chemical - Biomedical Engineering	131317 131001* 131009* 131009* 310301* 310504*	131317 131317 131001 131001 131001 131001 131003 310504 140501	13131 13100	7 131317 + 131001 - 310504	
Secondary Science and/or Mathematics Teaching Social Science Education Special Education Visual Disabilities port Management Recreation and Leisure Services Admin. Sport Management Elege of Engineering Chemical and Biomedical Engineering Biomedical Engineering Chemical Engineering	220940: Science or Mathematics Teaching/FSU-Teach 220909: Social Science Education 220911: Social Science Teaching 220911: Special Education 220921: Special Education Studies 220912: Special Education Studies 220913: Visual Disabilities 220914: Visual Disabilities 220915: Visual Disabilities 220915: Visual Disabilities Education 220915: Visual Disabilities Education 220910: Sport Management 556080: Biomedical Engineering 556010: Chemical Engineering 556011: Chemical Engineering 556012: Chemical - Environmental Engineering 556013: Chemical - Biomedical Engineering 556014: Chemical - Biomedical Engineering 556013: Chemical - Biomedical Engineering 556014: Chemical - Biomedical Engineering 556015: Civil Engineering 555010: Civil Engineering	131001* 131009* 131009* 131009* 131009* 310504* 140501 140701 140701 140701 140701	131317 131317 131001 131001 131001 131001 131001 131001 131001 131001 131001 131001 140501 140701 140801	13131 13100	 7 131317 131001 131001 310504 140501 140701 	
Secondary Science and/or Mathematics Teaching Social Science Education Special Education Visual Disabilities port Management Recreation and Leisure Services Admin. Sport Management Ulege of Engineering Chemical and Biomedical Engineering Biomedical Engineering Chemical Engineering Civil and Environmental Engineering Civil Engineering	220940: Science or Mathematics Teaching/FSU-Teach 220909: Social Science Education 220931: Social Science Teaching 220931: Social Education 220921: Special Education Studies 220922: Special Education Teaching 220913: Visual Disabilities 220913: Visual Disabilities 220915: Visual Disabilities Education 220404: Recreation and Leisure Services Administration- 220401: Recreation and Leisure Services Administration- 220401: Sport Management 556080: Biomedical Engineering 556010: Chemical Engineering 556010: Chemical - Bioengineering 556012: Chemical - Bioengineering 556014: Chemical - Materials Engineering 556014: Chemical - Materials Engineering 556014: Chemical - Biomedical Engineering 556014: Chemical - Biomedical Engineering	131317 131001* 131009* 131009* 310301* 310504*	131317 131317 131001 131001 131001 131009 310504 140501 140701	13131 13100	 7 131317 131001 131001 310504 140501 140701 	
Secondary Science and/or Mathematics Teaching Social Science Education Special Education Visual Disabilities port Management Recreation and Leisure Services Admin. Sport Management Elege of Engineering Chemical and Biomedical Engineering Biomedical Engineering Chemical Engineering	220940: Science or Mathematics Teaching/FSU-Teach 220909: Social Science Education 220911: Social Science Teaching 220911: Special Education 220921: Special Education Studies 220912: Special Education Studies 220913: Visual Disabilities 220914: Visual Disabilities 220915: Visual Disabilities 220915: Visual Disabilities Education 220915: Visual Disabilities Education 220910: Sport Management 556080: Biomedical Engineering 556010: Chemical Engineering 556011: Chemical Engineering 556012: Chemical - Environmental Engineering 556013: Chemical - Biomedical Engineering 556014: Chemical - Biomedical Engineering 556013: Chemical - Biomedical Engineering 556014: Chemical - Biomedical Engineering 556015: Civil Engineering 555010: Civil Engineering	131317 131001* 131009* 131009* 310301* 310504*	131317 131317 131001 131001 131001 131001 131001 131001 131001 131001 131001 131001 140501 140701 140801	13131 13100	 7 131317 131001 131001 310504 140501 140701 	

Appendix A - Degree Program Inventory - Page 4

ollege / Department / Program	Major Code : Major Code Description	BACH	MAST	ADVM	SPEC	Degree CIF DOCT	PRO
Industrial and Manufacturing Engineering Industrial Engineering	557010: Industrial Engineering 557011: Engineering Management 557012: Global Manufacturing 557013: Engineering Management in Orthotics and Prosthetics 557014: Systems Engineering	143501	143501 143501 143501 143501 143501			143501	
Mechanical Engineering							
Mechanical Engineering	554010: Mechanical Engineering 554011: Computational Materials Science and Mechanics	141901	141901			141901 141901	
	554012: Sustainable Energy		141901			141501	
	554013: Mechanical Engineering - Panama City	141901					
llege of Fine Arts Art							
Graphic Design	420630: Graphic Design	500409*					
Studio Art	420610: Studio Art 420620: Studio Art (PA)	500702*	500702				
Art Education	420620: Studio Art (BA)	500702					
Art Education	420711: Art Education		131302		131302	131302	
	420714: Art Teaching 420715: Museum Education and Visitor-Centered Exhibitions		131302 131302			131302	
Art Therapy	420713: Art Therapy		512301				
Arts Administration Art History	420712: Arts Administration - Art		501002				
History and Criticism of Art	420810: Art History	500703	500703			500703	
	420811: Museum and Cultural Heritage Studies		500703				
Interior Architecture and Design Interior Design	422610: Interior Design	500408*	500408				
	422612: Interior Design/MFA		500408				
School of Dance	(22910) Deres	E00201*	500201				
Dance	422810: Dance 422812: Studio and Related Studies	500301*	500301 500301				
	422813: American Dance Studies		500301				
School of Theatre Theatre	428010: Theatre	500501*	500501			500501	
incare	428015: Costume Design	500501	500501			500501	
	428020: Acting	500501*	500501				
	428025: Directing 428035: Lighting Design		500501 500501				
	428040: Scenie Design		500501				
	428045: Technical Production 428050: Theatre Management		500501 500501				
	428060: MS for Theatre Educators		500501				
	428080: Musical Theatre - Theatre	500501*					
	428081: Music Theatre - Theatre	500501					
ollege of Human Sciences Family and Child Sciences							
Family and Child Sciences	255315: Family and Child Sciences	190701	190701				
	255312: Family Relations 255320: Child Development					190101 190101	
Marriage and Family Therapy	255360: Marriage and Family Therapy					511505	
Human Sciences							
Human Sciences	250010: Human Sciences 252055: Human Development and Family Science					190101 190101	
Nutrition, Food and Exercise Sciences	202000. Hallah Development and Fahling odenee					170101	
Athletic Training Dietetics	254491: Athletic Training 254411: Dietetics	510913* 513102*					
Exercise Physiology	254465: Exercise Science	260908					
	254466: Sports Sciences		260908				
	254467: Exercise Physiology 254468: Sports Nutrition		260908 260908		260908	260908	
Exercise Science	254451: Exercise Science	260908	200700				
	254452: Sports Sciences		260908		240000	240000	
	254453: Exercise Physiology 254454: Sports Nutrition		260908 260908		260908	260908	
	254455: Exercise Science	310505					
	254456: Sports Sciences 254450: Excreise Physiology		310505 310505		310505	310505	
	254450: Exercise Physiology 254457: Sports Nutrition		310505 310505		910909	310303	
Food and Nutrition	254410: Dietetics	513101					
	254440: Food and Nutrition Science 254445: Nutrition and Food Science	513101	513101				
	254445: Nutrition and Food Science		515101			190101	
Neuroscience	254470: Neuroscience - Movement Science					261501	
Retail, Merchandising, and Product Development	254475: Neuroscience – Nutrition Science					261501	
Retail, Merchandising, and Product Development	252025: Apparel Design					190101	
	252035: Retail Merchandising 252045: Textile Product Development					190101 190101	
	252045: Textile Product Development 252020: Apparel Design and Technology	190901	190901			170101	
	252021: Apparel Design and Technology	190901	190901				
	252030: Merchandising	190901 190901	190901 190901				
	252031: Merchandising 252040: Textiles	190901	190901				
	252031: Merchandising 252040: Textiles 252041: Textiles		190901 190901				
	252031: Merchandising 252040: Textiles	190901	190901				

252070: Retail, Merchandising, and Product Development Appendix A - Degree Program Inventory - Page 5

College / Department / Program	Major Code : Major Code Description	BACH	Degree Lev MAST	ADVM	SPEC	Degree CII	PROF
College of Law		2.1011					1.01
Law School							
American Law for Foreign Lawyers	313420: American Law for Foreign Lawyers		220202				
Business Law	313430: Business Law		220205				
Environmental Law and Policy Juris Master	313421: Environmental Law and Policy 313423: Juris Master		220207 220201				
Julis Master	313424: Health Care Regulation		220201				
	313425: Legal Risk Management and HR Compliance		220201				
Law	313410: Law						22010
Law School Joint Degrees	313411: Law (Business)						22010
	313412: Law (Economics) 313413: Law (International Affairs)						22010 22010
	313414: Law (Public Administration)						22010
	313415: Law (Urban and Regional Planning)						22010
	313416: Law (Social Work)						22010
	313417: Law (Library and Information Studies) 313418: Law (Family and Child Sciences)						22010 22010
	313419: Law (Sport Management)						22010
	313422: Law (Oceanography)						22010
	317771: Juris Master / Master of Science in Information Technology		220201				
	317776: Juris Master / Master of Science in Criminology		220201				
College of Medicine							
Health Sciences Interdisciplinary						240102	
Biomedical Sciences	620100: Biomedical Sciences 620101: Research in Biomedical Sciences		260102			260102	
	620102: Bridge to Clinical Medicine		260102 260102				
	620110: Neuroscience - BMS					260102	
Interdisciplinary Medical Sciences	620120: Clinical Professions	510000					
	620122: Patient Care in the Community	510000					
Neuroscience	620124: Health Management, Policy, and Information 620112: Neuroscience - BMS	510000				261501	
Physician Assistant Practice	620130: Physician Assistant Practice		510912			201501	
Medical School							
Medicine	621201: Medicine						51120
College of Motion Picture Arts							
Film School							
Motion Picture Arts	400102: Motion Picture Arts - Production	500602*	500602				
Motion Picture Arts Writing	400103: Animation and Digital Arts 400111: Motion Picture Arts - Writing	500602*	500504				
Modoli Ficture Arts whiling	400111. Motion Ficture Arts - whiting		500504				
College of Music							
Music	447208: Arts Administration Music		501002				
Arts Administration	447208: Arts Administration - Music 449300: Music - Liberal Arts	500901	501002 500901				
	447208: Arts Administration - Music 449300: Music - Liberal Arts 449320: Jazz	500901 500901	501002 500901				
Arts Administration	449300: Music - Liberal Arts 449320: Jazz 449321: Sacred Music	500901 500901					
Arts Administration Music - Liberal Arts	449300: Music - Liberal Arts 449320: Jazz 449321: Sacred Music 449322: Commercial Music	500901 500901 500901	500901			101010	
Arts Administration	449300: Music - Liberal Arts 449320: Jazz 449321: Sacred Music 449322: Commercial Music 447250: Music Education	500901 500901 500901 131312*				131312	
Arts Administration Music - Liberal Arts	449300: Music - Liberal Arts 449320: Jazz 449321: Sacred Music 449322: Commercial Music 447250: Music Education 447251: Choral Music Education	500901 500901 500901 131312* 131312*	500901			131312	
Arts Administration Music - Liberal Arts	449300: Music - Liberal Arts 449320: Jazz 449321: Sacred Music 449322: Commercial Music 447250: Music Education	500901 500901 500901 131312*	500901			131312	
Arts Administration Music - Liberal Arts Music Education	449300: Music - Liberal Arts 449320: Jazz 449321: Sacred Music 449322: Commercial Music 447250: Music Education 447251: Choral Music Education 447252: Instrumental Music Education 447209: Piano Pedagogy 447210: Music Performance	500901 500901 500901 131312* 131312* 131312* 500903* 500903*	500901 131312 500903 500903			500903	
Arts Administration Music - Liberal Arts Music Education	449300: Music - Liberal Arts 449320: Jazz 449321: Sacred Music 449322: Commercial Music 447250: Music Education 447251: Choral Music Education 447252: Instrumental Music Education 447209: Piano Pedagogy 447210: Music Performance 447211: Brass	500901 500901 500901 131312* 131312* 131312* 500903* 500903*	500901 131312 500903 500903 500903			500903 500903	
Arts Administration Music - Liberal Arts Music Education	449300: Music - Liberal Arts 449320: Jazz 449321: Sacred Music 449322: Commercial Music 447250: Music Education 447251: Choral Music Education 447252: Instrumental Music Education 447209: Piano Pedagogy 447210: Music Performance 447211: Brass 447212: Harp	500901 500901 131312* 131312* 131312* 500903* 500903* 500903*	500901 131312 500903 500903 500903 500903			500903 500903 500903	
Arts Administration Music - Liberal Arts Music Education	449300: Music - Liberal Arts 449320: Jazz 449321: Sacred Music 449322: Commercial Music 447250: Music Education 447251: Choral Music Education 447252: Instrumental Music Education 447209: Piano Pedagogy 447210: Music Performance 447211: Brass 447212: Harp 447213: Organ	500901 500901 131312* 131312* 131312* 500903* 500903* 500903* 500903*	500901 131312 500903 500903 500903 500903 500903			500903 500903 500903 500903 500903	
Arts Administration Music - Liberal Arts Music Education	449300: Music - Liberal Arts 449320: Jazz 449321: Sacred Music 449322: Commercial Music 447250: Music Education 447251: Choral Music Education 447252: Instrumental Music Education 447209: Piano Pedagogy 447210: Music Performance 447211: Brass 447212: Harp	500901 500901 131312* 131312* 131312* 500903* 500903* 500903*	500901 131312 500903 500903 500903 500903			500903 500903 500903	
Arts Administration Music - Liberal Arts Music Education	449300: Music - Liberal Arts 449320: Jazz 449321: Sacred Music 449322: Commercial Music 447250: Music Education 447251: Choral Music Education 447252: Instrumental Music Education 447209: Piano Pedagogy 447210: Music Performance 447211: Brass 447212: Harp 447212: Harp 447213: Organ 447214: Precussion 447214: Precussion 447214: Printo	500901 500901 131312* 131312* 131312* 500903* 500903* 500903* 500903* 500903* 500903*	500901 131312 500903 500903 500903 500903 500903 500903 500903 500903			500903 500903 500903 500903 500903 500903 500903	
Arts Administration Music - Liberal Arts Music Education	449300: Music - Liberal Arts 449320: Jazz 449321: Sacred Music 449322: Commercial Music 447250: Music Education 447251: Choral Music Education 447252: Instrumental Music Education 447209: Piano Pedagogy 447210: Music Performance 447214: Brass 447214: Brass 447214: Pression 447214: Pression 447214: Piano 447215: Piano 447216: Strings 447217: Voice	500901 500901 500901 131312* 131312* 131312* 500903* 500903* 500903* 500903* 500903* 500903*	500901 131312 500903 500903 500903 500903 500903 500903 500903 500903 500903			500903 500903 500903 500903 500903 500903 500903 500903	
Arts Administration Music - Liberal Arts Music Education	449300: Music - Liberal Arts 449320: Jazz 449321: Sacred Music 449322: Commercial Music 447250: Music Education 447251: Choral Music Education 447252: Instrumental Music Education 447209: Piano Pedagogy 447210: Music Performance 447211: Brass 447212: Harp 447212: Harp 447214: Percussion 447216: Strings 447216: Strings 447216: Vioiee 447218: Woodwinds	500901 500901 500901 131312* 131312* 131312* 500903* 500903* 500903* 500903* 500903* 500903* 500903*	500901 131312 500903 500903 500903 500903 500903 500903 500903 500903 500903 500903 500903			500903 500903 500903 500903 500903 500903 500903 500903 500903	
Arts Administration Music - Liberal Arts Music Education	449300: Music - Liberal Arts 449320: Jazz 449321: Sacred Music 449322: Commercial Music 447250: Music Education 447251: Choral Music Education 447252: Instrumental Music Education 447209: Piano Pedagogy 447210: Music Performance 447211: Brass 447212: Harp 447213: Organ 447214: Percussion 447215: Piano 447216: Strings 447216: Strings 447216: Voice 447218: Woodwinds 447219: Harpsichord	500901 500901 500901 131312* 131312* 131312* 500903* 500903* 500903* 500903* 500903* 500903*	500901 131312 500903 500903 500903 500903 500903 500903 500903 500903 500903 500903 500903 500903			500903 500903 500903 500903 500903 500903 500903 500903	
Arts Administration Music - Liberal Arts Music Education	449300: Music - Liberal Arts 449320: Jazz 449321: Sacred Music 449322: Commercial Music 447250: Music Education 447251: Choral Music Education 447252: Instrumental Music Education 447209: Piano Pedagogy 447210: Music Performance 447211: Brass 447212: Harp 447212: Harp 447214: Percussion 447216: Strings 447216: Strings 447216: Vioiee 447218: Woodwinds	500901 500901 500901 131312* 131312* 131312* 500903* 500903* 500903* 500903* 500903* 500903* 500903*	500901 131312 500903 500903 500903 500903 500903 500903 500903 500903 500903 500903 500903			500903 500903 500903 500903 500903 500903 500903 500903 500903	
Arts Administration Music - Liberal Arts Music Education	449300: Music - Liberal Arts 449320: Jazz 449321: Sacred Music 449322: Commercial Music 447250: Music Education 447251: Choral Music Education 447252: Instrumental Music Education 447209: Piano Pedagogy 447210: Music Performance 447211: Brass 447212: Harp 447213: Organ 447214: Precussion 447215: Piano 447215: Piano 447215: Piano 447216: Strings 447217: Voice 447219: Harpsichord 447219: Harpsichord 447221: Jazz Studies	500901 500901 131312* 131312* 131312* 500903* 500903* 500903* 500903* 500903* 500903* 500903*	500901 131312 500903 500903 500903 500903 500903 500903 500903 500903 500903 500903 500903 500903			500903 500903 500903 500903 500903 500903 500903 500903 500903	
Arts Administration Music - Liberal Arts Music Education	 449300: Music - Liberal Arts 449320: Jazz 449321: Sacred Music 449322: Commercial Music 447250: Music Education 447251: Choral Music Education 447252: Instrumental Music Education 447209: Piano Pedagogy 447210: Music Performance 447212: Harp 447213: Organ 447214: Percussion 447215: Piano 447216: Strings 447217: Voice 447218: Woodwinds 447219: Harpsichord 447221: Jazz Studies 447222: Guitar 447232: Harp Performance 447232: Harp Performance 	500901 500901 131312* 131312* 131312* 500903* 500903* 500903* 500903* 500903* 500903* 500903* 500903* 500903* 500903*	500901 131312 500903 500903 500903 500903 500903 500903 500903 500903 500903 500903 500903			500903 500903 500903 500903 500903 500903 500903 500903 500903 500903	
Arts Administration Music - Liberal Arts Music Education	 449300: Music - Liberal Arts 449320: Jazz 449321: Sacred Music 449322: Commercial Music 447250: Music Education 447251: Choral Music Education 447252: Instrumental Music Education 447252: Instrumental Music Education 447209: Piano Pedagogy 447210: Music Performance 447211: Brass 447212: Harp 447213: Organ 447216: Strings 447217: Voice 447218: Woodwinds 447219: Harpsichord 447221: Jazz Studies 447222: Guitar 447231: Brass Performance 447233: Organ Performance 	500901 500901 131312* 131312* 131312* 500903* 500903* 500903* 500903* 500903* 500903* 500903* 500903* 500903*	500901 131312 500903 500903 500903 500903 500903 500903 500903 500903 500903 500903 500903 500903			500903 500903 500903 500903 500903 500903 500903 500903 500903 500903 500903 500903	
Arts Administration Music - Liberal Arts Music Education	 449300: Music - Liberal Arts 449320: Jazz 449321: Sacred Music 449322: Commercial Music Education 447250: Music Education 447251: Choral Music Education 447252: Instrumental Music Education 447209: Piano Pedagogy 447210: Music Performance 447211: Brass 447212: Harp 447213: Organ 447214: Percussion 447215: Piano 447216: Strings 447217: Voice 447219: Harpsichord 447221: Jazz Studies 447221: Jazz Studies 447222: Guitar 447231: Brass Performance 447232: Harp Performance 447232: Harp Performance 447234: Percussion Performance 447234: Percussion Performance 447234: Percussion 	500901 500901 131312* 131312* 131312* 500903* 500903* 500903* 500903* 500903* 500903* 500903* 500903* 500903* 500903* 500903*	500901 131312 500903 500903 500903 500903 500903 500903 500903 500903 500903 500903 500903 500903 500903 500903 500903 500903 500903			500903 500903 500903 500903 500903 500903 500903 500903 500903 500903 500903 500903	
Arts Administration Music - Liberal Arts Music Education	 449300: Music - Liberal Arts 449320: Jazz 449321: Sacred Music 449322: Commercial Music 447250: Music Education 447251: Choral Music Education 447252: Instrumental Music Education 447259: Piano Pedagogy 447210: Music Performance 447211: Brass 447212: Harp 447214: Percussion 447216: Strings 447216: Strings 447217: Voice 447218: Woodwinds 447219: Harpiechord 447221: Jazz Studies 447221: Jazz Studies 447221: Brass Performance 447231: Brass Performance 447231: Brass Performance 447234: Percussion Performance 447234: Piercussion Performance 447235: Piano Performance 	500901 500901 500901 131312* 131312* 500903* 500903* 500903* 500903* 500903* 500903* 500903* 500903* 500903* 500903* 500903*	500901 131312 500903			500903 500903	
Arts Administration Music - Liberal Arts Music Education	 449300: Music - Liberal Arts 449320: Jazz 449321: Sacred Music 449322: Commercial Music Education 447250: Music Education 447251: Choral Music Education 447252: Instrumental Music Education 447209: Piano Pedagogy 447210: Music Performance 447211: Brass 447212: Harp 447213: Organ 447214: Percussion 447215: Piano 447216: Strings 447217: Voice 447219: Harpsichord 447221: Jazz Studies 447221: Jazz Studies 447222: Guitar 447231: Brass Performance 447232: Harp Performance 447232: Harp Performance 447234: Percussion Performance 447234: Percussion Performance 447234: Percussion 	500901 500901 131312* 131312* 131312* 500903* 500903* 500903* 500903* 500903* 500903* 500903* 500903* 500903* 500903* 500903*	500901 131312 500903 500903 500903 500903 500903 500903 500903 500903 500903 500903 500903 500903 500903 500903 500903 500903 500903			500903 500903 500903 500903 500903 500903 500903 500903 500903 500903 500903 500903	
Arts Administration Music - Liberal Arts Music Education	 449300: Music - Liberal Arts 449320: Jazz 449321: Sacred Music 449322: Commercial Music 447250: Music Education 447251: Choral Music Education 447252: Instrumental Music Education 447209: Piano Pedagogy 447210: Music Performance 447211: Brass 447212: Harp 447213: Organ 447214: Precussion 447215: Piano 447216: Strings 447217: Voice 447221: Jazz Studies 447222: Guitar 447223: Organ Performance 447231: Brass Performance 447232: Guitar 447231: Brass Performance 447233: Organ Performance 447235: Piano Performance 447236: String Performance 447237: Voice Performance 447236: String Performance 447236: String Performance 447236: String Performance 447236: Woodwind Performance 447236: Woodwind Performance 447236: Woodwind Performance 	500901 500901 131312* 131312* 131312* 500903* 500903* 500903* 500903* 500903* 500903* 500903* 500903* 500903* 500903* 500903* 500903*	500901 131312 500903			500903 50	
Arts Administration Music - Liberal Arts Music Education	 449300: Music - Liberal Arts 449320: Jazz 449321: Sacred Music 449322: Commercial Music 447250: Music Education 447251: Choral Music Education 447252: Instrumental Music Education 447259: Piano Pedagogy 447210: Music Performance 447211: Brass 447212: Harp 447214: Percussion 447216: Strings 447216: Strings 447217: Voice 447218: Woodwinds 447221: Jazz Studies 447221: Jazz Studies 447223: Harp Performance 447231: Brass Performance 447232: Harp Performance 447233: Organ Performance 447235: Piano Performance 447235: Piano Performance 447236: String Performance 447237: Voice Performance 447236: String Performance 447237: Voice Performance 447236: String Performance 447237: Voice Performance 447236: Woodwind Performance 447237: Woodwind Performance 447237: Harpichord 447236: Woodwind Performance 447237: Voice Performance 447237: Harpichord 447236: Woodwind Performance 447237: Voice Performance 447237: Harpichord 447236: Woodwind Performance 447237: Voice Performance 447237: Harpichord 	500901 500901 131312* 131312* 131312* 500903* 500903* 500903* 500903* 500903* 500903* 500903* 500903* 500903* 500903* 500903* 500903* 500903*	500901 131312 500903			500903 500903 500903 500903 500903 500903 500903 500903 500903 500903 500903 500903 500903 500903 500903 500903 500903	
Arts Administration Music - Liberal Arts Music Education	 449300: Music - Liberal Arts 449320: Jazz 449321: Sacred Music 449322: Commercial Music 447250: Music Education 447251: Choral Music Education 447252: Instrumental Music Education 447209: Piano Pedagogy 447210: Music Performance 447212: Harp 447213: Organ 447214: Percussion 447215: Piano 447216: Strings 447217: Voice 447218: Woodwinds 447219: Harpsichord 447221: Jazz Studies 447231: Brass Performance 447231: Brass Performance 447231: Dragn Performance 447231: Brass Performance 447235: Piano Performance 447231: Brass Performance 447231: Brass Performance 447232: Harp Performance 447234: Percussion Performance 447235: Piano Performance 447236: Modwind Performance 447238: Harpiehord Performance 447238: Harpieho	500901 500901 131312* 131312* 131312* 500903* 500903* 500903* 500903* 500903* 500903* 500903* 500903* 500903* 500903* 500903* 500903*	500901 131312 500903			500903 50	
Arts Administration Music - Liberal Arts Music Education	 449300: Music - Liberal Arts 449320: Jazz 449321: Sacred Music 449322: Commercial Music Education 447250: Music Education 447251: Choral Music Education 447252: Instrumental Music Education 447209: Piano Pedagogy 447210: Music Performance 447212: Harp 447213: Organ 447214: Percussion 447215: Piano 447217: Voice 447219: Harpsichord 447222: Guitar 447231: Brass Performance 447232: Harp Performance 447231: Brass Performance 447217: Voice 447217: Voice 447217: Voice 447222: Guitar 447233: Organ Performance 447234: Percussion Performance 447235: Voice Performance 447236: String Performance 447236: String Performance 447237: Voice Performance 447238: Woodwind Performance 447238: Woodwind Performance 447238: Woodwind Performance 447234: Guitar Performance 447235: Piano Performance 447235: Woice Performance 447236: String Performance 447237: Voice Performance 447236: String Performance 447237: Voice Performance 447236: String Performance 447237: Voice Performance 447236: String Performance 447237: Voice Performance 447238: Woodwind Performance 447238: Woodwind Performance 447239: Harpsichord Performance 447239: Harpsichord Performance 447239: Choral Conducting 	500901 500901 131312* 131312* 131312* 500903* 500903* 500903* 500903* 500903* 500903* 500903* 500903* 500903* 500903* 500903* 500903* 500903*	500901 131312 500903			500903 50	
Arts Administration Music - Liberal Arts Music Education	 449300: Music - Liberal Arts 449320: Jazz 449321: Sacred Music 449322: Commercial Music 447250: Music Education 447251: Choral Music Education 447252: Instrumental Music Education 447209: Piano Pedagogy 447210: Music Performance 447212: Harp 447213: Organ 447214: Percussion 447215: Piano 447216: Strings 447217: Voice 447218: Woodwinds 447219: Harpsichord 447221: Jazz Studies 447231: Brass Performance 447231: Brass Performance 447231: Dragn Performance 447231: Brass Performance 447235: Piano Performance 447231: Brass Performance 447231: Brass Performance 447232: Harp Performance 447234: Percussion Performance 447235: Piano Performance 447236: Modwind Performance 447238: Harpiehord Performance 447238: Harpieho	500901 500901 131312* 131312* 131312* 500903* 500903* 500903* 500903* 500903* 500903* 500903* 500903* 500903* 500903* 500903* 500903* 500903*	500901 131312 500903			500903 50	
Arts Administration Music - Liberal Arts Music Education	 449300: Music - Liberal Arts 449320: Jazz 449321: Sacred Music 449322: Commercial Music Education 447250: Music Education 447251: Choral Music Education 447252: Instrumental Music Education 447252: Instrumental Music Education 447209: Piano Pedagogy 447210: Music Performance 447211: Brass 447212: Harp 447213: Organ 447214: Percussion 447217: Voice 447218: Woodwinds 447219: Harpsichord 447221: Jazz Studies 447222: Guitar 447233: Organ Performance 447233: Organ Performance 447234: Percussion Performance 447235: Piano Performance 447237: Voice Performance 447238: Woodwinds 447239: Harp performance 447237: Voice Performance 447238: Woodwind Performance 447239: Harp erformance 447239: Harp informance 447239: Harp informance 447239: Parlo Performance 447239: Harp informance 4472	500901 500901 131312* 131312* 131312* 500903* 500903* 500903* 500903* 500903* 500903* 500903* 500903* 500903* 500903* 500903* 500903* 500903*	500901 131312 500903			500903 50	
Arts Administration Music - Liberal Arts Music Education	 449300: Music - Liberal Arts 449320: Jazz 449321: Sacred Music 449322: Commercial Music Education 447250: Music Education 447251: Choral Music Education 447252: Instrumental Music Education 447209: Piano Pedagogy 447210: Music Performance 447212: Harp 447213: Organ 447214: Percussion 447215: Piano 447217: Voice 447217: Voice 447219: Harpsichord 447222: Guitar 447231: Brass Performance 447232: Harp Performance 447231: Brass Performance 447231: Brass Performance 447232: Guitar 447233: Organ Performance 447234: Percussion Performance 447235: Voice Performance 447235: Voice Performance 447236: String Performance 447237: Voice Performance 447238: Woodwind Performance 447238: Woodwind Performance 447239: Harpsichord Performance 447234: Guitar Performance 447235: Piano Performance 447235: Piano Performance 447236: String Performance 447237: Voice Performance 447238: Woodwind Performance 447239: Harpsichord Performance 447239: Harpsichord Performance 447236: String Performance 447236: String Performance 447236: String Performance 447237: Voice Performance 447238: Woodwind Performance 447239: Harpsichord Performance 447239: Harpsichord Performance 447239: Music Theatre - Music 447200: Music Composition 	500901 500901 131312* 131312* 131312* 500903* 500903* 500903* 500903* 500903* 500903* 500903* 500903* 500903* 500903* 500903* 500903* 500903* 500903* 500903*	500901 131312 500903			500903 500903 500903 500903 500903 500903 500903 500903 500903 500903 500903 500903 500903 500903 500903 500903 500903	
Arts Administration Music - Liberal Arts Music Education Music Performance	 449300: Music - Liberal Arts 449320: Jazz 449321: Sacred Music 449325: Commercial Music 447250: Music Education 447251: Choral Music Education 447252: Instrumental Music Education 447209: Piano Pedagogy 447210: Music Performance 447211: Brass 447212: Harp 447213: Organ 447216: Strings 447216: Strings 447217: Voice 447217: Voice 447217: Voice 447218: Woodwinds 447221: Jazz Studies 447222: Guitar 447231: Brass Performance 447232: Harp Performance 447232: Guitar 447233: Organ Performance 447234: Percussion Performance 447235: Piano Performance 447235: Piano Performance 447236: String Performance 447237: Voice Performance 447236: String Performance 447236: Misc Theory 	500901 500901 131312* 131312* 131312* 500903* 500903* 500903* 500903* 500903* 500903* 500903* 500903* 500903* 500903* 500903* 500903* 500903* 500903* 500903* 500903*	500901 131312 500903 500904 500903 500904 500905 500905 500905 500905 500905 500905 500905 500905 500905 500905 500905 500905 500905 500905 500905 500905			500903 50	
Arts Administration Music - Liberal Arts Music Education Music Performance	 449300: Music - Liberal Arts 449320: Jazz 449321: Sacred Music 449322: Commercial Music 447250: Music Education 447251: Choral Music Education 447252: Instrumental Music Education 447209: Piano Pedagogy 447210: Music Performance 447211: Brass 447212: Harp 447214: Percussion 447216: Strings 447217: Voice 447216: Strings 447221: Jazz Studies 447222: Guitar 447231: Brass Performance 447231: Brass Performance 447232: Harp Performance 447233: Organ Performance 447234: Percussion Performance 447235: Piano Pedromance 447235: Piano Pedromance 447236: String Performance 447237: Voice Performance 447238: Woodwind Performance 447239: Harp ichord Performance 447239: Harpichord Performance 447239: Harpichord Performance 447239: Music Terformance 447239: Model Performance 447239: Music Terformance 447230: Music Theory 447200: Music Theory 	500901 500901 131312* 131312* 131312* 500903* 500903* 500903* 500903* 500903* 500903* 500903* 500903* 500903* 500903* 500903* 500903* 500903* 500903* 500903*	500901 131312 500903 500904			500903 500904 500904	
Arts Administration Music - Liberal Arts Music Education Music Performance	 449300: Music - Liberal Arts 449320: Jazz 449321: Sacred Music 449325: Commercial Music 447250: Music Education 447251: Choral Music Education 447252: Instrumental Music Education 447209: Piano Pedagogy 447210: Music Performance 447211: Brass 447212: Harp 447213: Organ 447216: Strings 447216: Strings 447217: Voice 447217: Voice 447217: Voice 447218: Woodwinds 447221: Jazz Studies 447222: Guitar 447231: Brass Performance 447232: Harp Performance 447232: Guitar 447233: Organ Performance 447234: Percussion Performance 447235: Piano Performance 447235: Piano Performance 447236: String Performance 447237: Voice Performance 447236: String Performance 447236: Misc Theory 	500901 500901 131312* 131312* 131312* 500903* 500903* 500903* 500903* 500903* 500903* 500903* 500903* 500903* 500903* 500903* 500903* 500903* 500903* 500903* 500903*	500901 131312 500903 500904 500903 500904 500905 500905 500905 500905 500905 500905 500905 500905 500905 500905 500905 500905 500905 500905 500905 500905			500903 500903 500903 500903 500903 500903 500903 500903 500903 500903 500903 500903 500903 500903 500903 500903 500903	

llege / Department / Program	Major Code : Major Code Description	BACH	egree Lev MAST	ADVM	SPEC	DOCT	PRO
	Major Coue . Major Coue Description	BACH	MASI	AD VM	51120	DOCI	TIK
llege of Nursing							
Nursing						512010	
Doctor of Nursing Practice	247320: Nursing Practice - Health Systems Leadership					513818	
Ni-min	247321: Nursing Practice - Family Nurse Practitioner 247310: Nursing	E12001*	513801			513818	
Nursing	247510: Nursing 247312: Nursing (RN-BSN)	513801* 513801	515601				
	247313: Nursing - Accelerated BSN	513801					
	247315: Nursing - Nurse Educator		513801				
	247316: Nurse Leader		513801				
	247318: Nursing - Veterans BSN	513801					
llage of Social Sciences and Public Policy							
lege of Social Sciences and Public Policy frican-American Studies							
African-American Studies	328110: African-American Studies	050201					
sian Studies							
Asian Studies	321710: Asian Studies	050103	050103				
	321711: Asian Studies/Business	050103					
emography							
Demography	328910: Demography		450501				
conomics							
Applied Economics	322215: Applied Economics	150 (0.1)	450602			1=0.404	
Economics	322210: Economics	450601*	450601			450601	
	322211: Applied Economics	450601*					
eography Environment and Society	324625: Environment and Society	030101					
Geographic Information Science	324640: Geographic Information Science	0.00101	450702				
Geography	324610: Geography	450701	450701			450701	
ocogrupuj	324620: Environmental Studies	450701	100701			150701	
	324630: Geographic Information Systems	150701	450701				
ealth Policy Research							
Public Health	326120: Public Health	512201	512201				
ternational Affairs							
International Affairs	329910: International Affairs (M at PC Campus)	450901	450901				
olitical Science							
Political Science	324910: Political Science	451001	451001			451001	
	324911: Applied American Politics and Policy		451001				
ublic Administration							
Public Administration	325110: Public Administration		440401			440401	
ussian/East European Studies	220710; Burning and East European Studies	050105	050105				
Russian and East European Studies ocial Sciences	328710: Russian and East European Studies	050105	050105				
Latin-American and Caribbean Studies	328820: Latin-American and Caribbean Studies	050134					
Finder Finder and Carlobean Statics	328821: Latin-American and Caribbean Studies/Business	050134					
Social Science	328810: Social Science	450101	450101				
ciology							
Sociology	329010: Sociology	451101	451101			451101	
	329011: Applied Social Research		451101				
	329012: Sociology of Aging and Health		451101				
rban and Regional Planning							
Urban and Regional Planning	329720: Urban and Regional Planning		040301			040301	
ocial Sciences Joint Degrees	327770: Urban and Regional Planning / Public Health		040301				
	327771: Urban and Regional Planning / Demography		040301				
	327772: Public Administration / Social Work		440401				
	327775: Public Administration / Criminology 327777: Urban and Regional Planning / Public Administration		440401 040301				
	327778: Public Administration / Health Policy Research		440401 440401				
	327779: Urban and Regional Planning / International Affairs		450901				
	Serrizz, Orban and Regional Halling / International Attails		150701				
ege of Social Work							
ocial Work							
Social Work	338910: Social Work		440701			440701	
	338911: Social Work (BSW)	440701*	440504				
ocial Work Joint Degrees	337772: Social Work / Public Administration		440701				
	337773: Social Work / Criminology 337774: Social Work / Business Administration		440701 440701				
	Sorren overa work / Dusiness reministration						
Iman School of Hospitality							
edman School of Hospitality							
Hospitality Management	205710: Hospitality Management and Tourism	520901*					
	205712: Global Club Management and Leadership	520901*					
	205776: Global Club Management and Leadership, Conditional	520901 520901					
	205786: Hospitality Management and Tourism, Conditional	520901					
Moran School of Entrepreneurship							
m Moran School of Entrepreneurship							
Entrepreneurship	640110: Commercial Entrepreneurship	520701*					
-	640120: Social Entrepreneurship	520701*					
Retail, Merchandising, and Product Development	252071: Retail, Merchandising, and Product Development	190901					

		Deg	gree Leve	el Offered a	t FSU by I	Degree CII	9
College / Department / Program	Major Code : Major Code Description	BACH	MAST	ADVM	SPEC	DOCT	PRO
Graduate Studies							
Graduate School							
Materials Science and Engineering	680001: Materials Science		401001				
	680010: Materials Science/Chemical and Biomedical Engineering		401001				
	680011: Materials Science/Civil and Environmental Engineering		401001				
	680012: Materials Science/Electrical and Computer Engineering	4	401001				
	680013: Materials Science/Industrial and Manufacturing Engineering	4	401001				
	680014: Materials Science and Engineering	4	401001			401001	
	680015: Materials Science/Mechanical Engineering		401001				
	680020: MSandE/Chemical and Biomedical Engineering		401001			401001	
	680021: MSandE/Civil and Environmental Engineering	4	401001			401001	
	680022: MSandE/Electrical and Computer Engineering	4	401001			401001	
	680023: MSandE/Industrial and Manufacturing Engineering		401001			401001	
	680025: MSandE/Mechanical Engineering		401001			401001	
	680030: Materials Science/Chemistry and Biochemistry		401001				
	680031: Materials Science/Physics	4	401001				
	680032: Materials Science/Scientific Computing	4	401001				
	680040: MSandE/Chemistry and Biochemistry		401001			401001	
	680041: MSandE/Physics		401001			401001	
	680042: MSandE/Scientific Computing		401001			401001	
	680043: MSandE/Biological Science	4	401001			401001	
NOTES:							
Limited access program							

Indicates removal pending some action not yet finalized, or temporary suspension, or major not published.

	BACH	MAST	ADVM	SPEC	DOCT	PROF
Total Degree Programs:	104	112	1	12	70	3
Fields Offered at FSU (includes removal pending and temporarily suspended):	294	315	1	40	176	14

<u>Academic Year</u> - Usually, consecutive fall and spring semesters, currently August through April; sometimes, however, summer semester is included in the term "academic year." In Florida, the summer term precedes fall and spring semesters in the school year.

<u>Administrative and Professional (A&P)</u> - A pay plan for middle and upper level administrative and professional positions. This pay plan category combines administrative employees, who are responsible for formulating, interpreting, and implementing policies that affect the activities of the University, with professional employees, whose responsibilities are on a recognized level of comparability with the instruction and research personnel of the University.

<u>Articulation Agreement</u> - The articulation agreement between all 28 Florida state/community colleges and the twelve state universities enables students to complete an associate in arts degree at any Florida state/community college and be admitted automatically into available upper division programs for the last two years of course work at any of the twelve state universities.

<u>Board of Education, State</u> - Board consisting of the Commissioner of Education and seven appointed members. This Board oversees Florida's education from kindergarten through graduate school (K-20) and the 13-member Boards of Trustees for each of the 12 public universities. See page 9 for a complete list of the board members.

<u>Board of Governors, Florida</u> - A 17-member board which coordinates the State University System and supports the role of the 11 individual University Boards of Trustees. The Florida Board of Governors is composed of 14 appointed members, the Commissioner of Education, the Chair of the Advisory Council of Faculty Senates, and the President of the Florida Student Association. See page 9 of this Fact Book for a complete list of the board members. More information can be found online at: <u>flbog.org</u>

<u>Board of Trustees, Florida State University</u> - A 13-member board which governs Florida State University. It is composed of six members appointed by the Governor, five members appointed by the Florida Board of Governors, the chair of the Faculty Senate, and the president of the student body. The trustees are appointed by the Governor, subject to confirmation by the Senate, and serve for staggered four-year terms. The board of trustees performs duties as assigned by law or by rule of the Florida Board of Education. See page 8 for a complete list and brief biography of the board members. More information can be found online at: <u>trustees.fsu.edu</u>

<u>Chancellor of the State University System</u> - Functions as Chief Executive Officer of the SUS. Responsible for the formulation of plans and programs and for providing overall direction and management to all areas of the SUS within authority delegated by the Board of Governors. Plans and initiates programs concerning all phases of operations within the SUS. Acts as Chief Budget Officer.

<u>CIP (Classification of Instructional Programs) Discipline Code</u> - These codes represent a nationally used, common taxonomy for the classification of higher education degree programs. The CIP classification describes content of the programs at three levels with each providing varying levels of detail. A directory of the CIP codes can be found online at: ncse.ed.gov/ipeds/cipcode

<u>Common Course Numbering System</u> - Developed in 1978, the common course numbering system is a statewide system of prefixes and numbers for courses offered by all postsecondary and participating private institutions in Florida. Its purpose is to make transferring easier by identifying equivalent courses, all of which carry the same prefix and last three digits; the title of the course may vary at different institutions.

<u>Contracts and Grants (C&G) Budget</u> - A budget entity which deals primarily with sponsored research activities and federally-funded educational grants. Also called Sponsored Research budget.

<u>Credit Hour</u> - College credit is the type of credit assigned to courses or course equivalent learning that is part of an organized and specified program leading to a graduate, baccalaureate, or associate degree. One (1) college credit is based on the learning expected from the equivalent of fifteen (15) fifty-minute periods of classroom instruction. Credits for such things as laboratory instruction, internships, and clinical experience are determined by the institution based on the proportion of direct instruction to the laboratory exercise, internship hours, clinical practice hours (Source: 6A-10.033 (1)(a), FAC).

Educational and General (E&G) Budget - A budget entity which provides instructional programs leading to formal degrees, and for research and public service programs.

<u>Faculty Assignments, Commitments, and Effort Certification Tracking (FACET)</u> - System for tracking how an employee spent his/her paid university time during the period on each major academic function/activity. Reporting is on a basis of 100% of total time (in whole numbers), and portions of that time, regardless of the level of funded semester or monthly FTE.

<u>Faculty</u> - This category includes all individuals in the educational program who hold the title of Professor, Associate Professor, Assistant Professor, and Instructor, including those with titles preceded by the term "visiting," "adjunct," "clinical," or any other designation. The collective bargaining agreement currently in force includes in the faculty population all Developmental Research School (university lab school) personnel, all University Librarian classifications, staff physicists, and the President.

Fiscal Year - A 12-month period running from July 1 through the following June 30.

<u>Florida Endowment Trust Fund for Eminent Scholars</u> - The Trust Fund established in the State Treasury for Eminent Scholars provides the opportunity for each state university to match and receive challenge grants to create endowments for selected eminent scholars to occupy Chairs within the university.

<u>FTIC (first-time-in-college)</u> - An entering freshman, or a first-year student attending college for the first time at the undergraduate level. Includes students enrolled in the fall term who attended college for the first time in the prior summer term. Also includes students who entered with advanced standing (college credits earned before graduation from high school).

<u>Full-time Equivalent (FTE) Student Calculation Factors</u> – In 2016, the Florida Board of Governors adopted the national standard for Student Full-time Equivalent. All FTE calculations in the Fact Book (including previous years) were updated to the new standard. For undergraduate credit hours, the annual sum is divided by 30. For graduate credit hours, the annual sum is divided by 24. Medical (MD) hours (Grad III) are excluded in the credit hour calculation, but the MD Headcount is added to the total generated FTE.

<u>Full-Time Equivalent (FTE) Employee</u> - A numerical designator for an appointment based on 100% for full time. An FTE for a full-time employee is 1.00. (Two people each serving in half-time faculty positions would equal, together, one FTE position.)

<u>Full-Time Equivalent (FTE) Student</u> - A measure of student enrollment based on the number of student credit hours for which students enroll. See definition of *Full-time Equivalent FTE Student Calculation Factors* for other FTE equivalencies.

<u>Full-Time Student</u> - Generally classified as an undergraduate student taking 12 hours or more in the fall or spring, 9 hours or more in the summer; or a graduate student taking 9 hours or more in the fall or spring, 6 hours or more in the summer.

<u>Instruction and Research Data File (IRDF)</u> - A file generated from the Faculty Assignments, Commitments, and Effort Certification Tracking (FACET) file which contains detailed data on course section, enrollment, and credit hours, as well as funding and demographic information on instructors.

<u>IPEDS (Integrated Postsecondary Education Data System)</u> - IPEDS is the core postsecondary education data collection program in the U.S. Department of Education's National Center for Education Statistics (NCES). It was designed to help NCES meet its mandate to report full and complete statistics on the condition of postsecondary education in the United States. It is a single, comprehensive data collection system developed to encompass all institutions and organizations whose primary purpose is to provide postsecondary education. IPEDS is built around a series of interrelated surveys to collect institution-level data in such areas as enrollment, program completions, faculty and staff, and financing.

<u>Major Code</u> - A six-digit number assigned to an area of study designated as the student's major field. For internal classifying and reporting, the major code was replaced in Fall 2013 by the Academic Plan which is an alpha-numeric representation of the student major and degree type, combined.

<u>Major Field of Study</u> - Students are classified as majors according to their selection of a primary field of study. This field must be selected from approved degree programs and university approved majors within each degree program.

<u>Occupation Code</u> - A four-digit code which indicates the title and general description of the position to which a person is appointed. Occupation codes range from 0001 to 9179 and 9199 to 9499 for regular salaried positions. The range 9180-9198 is reserved for student related titles. Graduate assistants, post doctorates and fellows are appointed to classifications within this range. All codes within this latter range are paid through OPS funds. Faculty, A&P, and USPS may be appointed on OPS in the entire range of occupation codes; this, however, is limited primarily to faculty appointments.

<u>Operating Budget</u> - An expenditure plan developed for each fiscal year. The plan must conform to the annual allocation/appropriation and list estimated expenditures by budget category for the year.

<u>Other Personal Services (OPS)</u> - This is one of two sources of salary funds. Persons paid from OPS are performing temporary work of some nature. There is no continuing obligation on the part of the state toward persons on OPS appointments.

<u>Preliminary Headcount Enrollment</u> - The enrollment taken from the official data files of the university as of the end of the 28th calendar day of the term. This figure includes all students, fundable and non-fundable, who are on the Student Instruction File.

<u>Race/Ethnicity</u> - Categories used to describe groups to which individuals belong, identify with, or belong in the eyes of the community. The categories do not denote scientific definitions of anthropological origins. They are used to categorize U.S. citizens, resident aliens, and other eligible non-citizens.

Glossary of Terms

<u>Race/Ethnicity Categories</u> - Beginning in 2010, a new methodology for reporting race/ethnicity was required by the U.S. Department of Education (<u>https://nces.ed.gov/ipeds/Section/ana Changes to 25 2007 169</u>). United States citizens and resident aliens are asked to first designate ethnicity as: Hispanic or Latino *or* Not Hispanic or Latino. Second, individuals are asked to indicate one or more races that apply among the following: American Indian or Alaska Native, Asian, Black or African American, Native Hawaiian or Other Pacific Islander, or White.

State Fundable Student Credit Hours - Those student credit hours for which the University receives funding by the state.

Student Classification Level (from Student Information File) - Students are classified on division levels as follows:

Lower Division:	A student who has earned fewer than 60 semester credit hours, or a student who has not been admitted to upper division.
Upper Division:	A student who has earned 60 or more semester credit hours, or has an associate of arts (AA) degree, or is working toward an additional bachelor's degree.
Beginning Graduate:	A graduate student who has been formally admitted to a graduate degree program but who is not an advanced graduate student.
Advanced Graduate:	A graduate student who has been formally admitted to a recognized Doctoral or Post- Master's degree program.
Unclassified:	A student not admitted to a degree program, or not seeking a degree.
Student Course Loads (FSU Bulletin)	- Students are classified on the basis of semester hours earned as follows:
Freshman:	Zero to 29 semester hours
Sophomore:	30 to 59 semester hours
Junior:	60 to 89 semester hours and all lower division requirements
Senior:	90 semester hours or student seeking a second bachelor's degree
Graduate:	Any student admitted to a graduate program
Unclassified:	Any student not yet admitted to a degree program, including: Special Non-Degree Seeking without Baccalaureate Degree Special Non-Degree Seeking with Baccalaureate Degree Provisional Transient High School Students

<u>Student Credit Hours</u> - A measure which is equal to the product of the number of students enrolled in a course section times the number of credit hours for the course section. Student Credit Hours for which the University receives funding by the state are called State Fundable Student Credit Hours (SFSCH). Not all SCH are fundable - for instance, credit hours produced by some fee waivers and by students enrolled for audit are not state fundable.

Lower Level SCH:	Hours generated by courses numbered between 1000 and 2999.
Upper Level SCH:	Hours generated by courses numbered between 3000 and 4999.
Graduate I Level SCH:	Hours generated by courses numbered between 5000 and 8999 and not Graduate II or Graduate III courses.
Graduate II Level SCH:	Hours generated by courses numbered between 5000 and 8999 and student's classification level is Advanced Graduate or the degree level sought is Advanced Master's, Specialist, Juris Doctorate, or Doctorate. The student program category must be an authorized Doctoral degree program.
Graduate III Level SCH:	Hours generated by courses numbered between 5000 and 9999 and course section type is Medical.

<u>Student Instruction File (SIF)</u> - A Florida Board of Governor's required file prepared five times annually (summer final, fall preliminary, fall final, spring preliminary, spring final) which contains specific data on all students, enrollments, course sections, degrees, and credit hours.

<u>Tenure</u> - The condition attained by a faculty member through highly competent scholarly activities which assures the faculty member security of employment and immunity from reprisals or threats due to an intellectual position or belief which may be unpopular, and which guarantees annual reappointment for that faculty member until voluntary resignation, retirement, or removal for adequate cause.